

IMA-STD-120 2011.03





# Standard Specifications for Ferrite Threaded Cores

# The International Magnetics Association

An operating group of: The Transformer Association 1300 Sumner Avenue Cleveland, OH 44115 U.S.A. Telephone: (216) 241-7333 Facsimile: (216) 241-0105 info@transformer-assn.org

FOREWORD

This standard on ferrite threaded cores was developed by the engineering committee of the Magnetic Materials Producers Association, Soft Ferrite Division. The dimensions and tolerances are based on IEC Publication 211 "Dimensions of Screw Cores Made of Ferromagnetic Oxides" and its supplement IEC 221A.

ISO Recommendation: R370 was used in the conversion of dimensions from millimeters to inches.

This ferrite threaded core standard is an advisory document and its use or adaptation is entirely voluntary.

## **IMA WORKING GROUP MEMBERS**

Adams Magnetic Products Company 888 Larch Ave. Elmhurst , IL 60126 (P) 800-275-6312 (F) 732-451-0339 Allstar Magnetics 6205 NE 63rd Street

6205 NE 63rd Street Vancouver, WA 98661 (P) 360-693-0213 (F) 360-693-0639

Dexter Magnetics 1050 Morse Ave. Elk Grove Village, IL 60007 (P) 847-956-1140 (F) 847-956-8205

Elna Magnetics 203 Malden Turnpike Saugerties, NY 12477 (P) 800-553-2870 (F) 845-247-0196

EPCOS

186 South Wood Ave.Iselin, NJ 08830(P) 732-603-4300(F) 732-906-4395

Fair-Rite Products 1 Commercial Row Wallkill, NY 12589 (P) 845-895-2058 (F) 845-895-2629

Ferroxcube 1200 Golden Key Circle Suite 233 El Paso, TX 79925 (P) 915-599-2616 (F) 915-599-2555 Magnetics 110 Delta Drive Pittsburgh, PA 15238 (P) 412-696-1333 (F) 412-696-1300

Micro Metals 5615 East LaPalma Ave. Anaheim, CA 92807 (P) 714-920-9400 (F) 714-970-0400

MTL Distribution 23167 Temescal Canyon Road Corona, CA 92883 (P) 951-270-0215 (F) 951-270-0245

National Magnetics Group 1210 Win Drive Bethlehem, PA 18017 (P) 610-867-7600 (F) 610-867-0200

TSC Ferrite International 39105 North Magnetics Blvd. Wadsworth, IL 60083 (P) 847-249-4900 (F) 847-249-4988

VAC Sales USA 2935 Dolphin Drive Suite 102 Elizabethtown, KY 42701 (P) 270-769-1333 (F) 270-765-3118

# STANDARD SPECIFICATION FOR FERRITE THREADED CORES

### 1.0 Scope

This standard defines a series of ferrite threaded cores (screw cores), and their dimensions and tolerances. A visual acceptance specification is also set forth.

## 2.0 Preferred Dimensions for Threaded Cores

(All dimensions are stated in inches).

#### 2.1 Thread Pitch

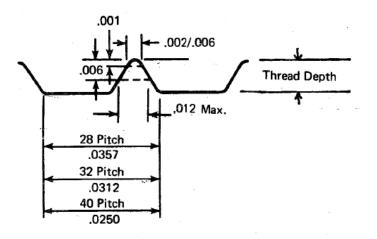


Figure 1 Thread Profiles and Dimensions

Thread	Thread Depth		
Pitch	Shallow	Deep	
28	.008/.012	.011/.017	
32	.006/.010	.010/.014	
40	.006/.010	.010/.014	

NOTE: Thread Pitch = Threads per inch.

# 2.2 Diameters and Lengths

2.2.1

Cores Size	Typical Diameters	Max. Length	Preferred Thread
			Pitches
#6	.128 to .132	.437	32
#8	.157 to .161	.625	32
#10	.177 to .183	.875	32
1/4	.241 to .249	1.500	28,40
5/16	.298 to .305	1.500	28

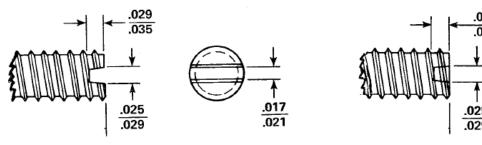
- **2.2.2** Diameters are varied to suit individual torque requirements.
- **2.2.3** Diameter tolerance is  $\pm$  .001.
- **2.2.4** Core length tolerances:

Length: Less than .750:  $\pm .015$ 

.075 or greater: ±.031

# 2.3 Drive Configuration and Dimensions

**2.3.1** #6 Threaded Cores (See Figures 2 and 3)



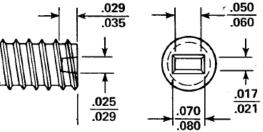
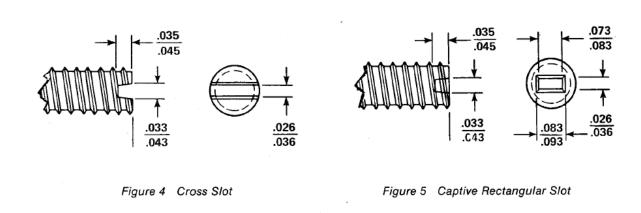


Figure 2 Cross Slot

Figure 3 Captive Rectangular Slot



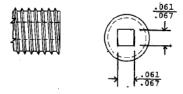


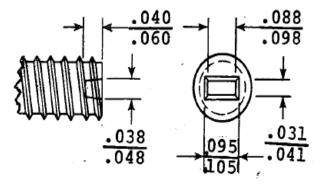
Figure 6 Full Length Square Slot

# **3.3** #10 Threaded Cores (See Figures 7 and 8)

**2.3.2** #8 Threaded Cores (See Figures 4, 5, and 6)



Figure 7 Full Length Hexagonal Slot





# **2.3.4** 1/4 and 5/16 Threaded Cores (See Figures 9 and 10)

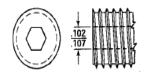




Figure 9 Full Length Hexagonal Slot



# 3.0 Breaking Torque for Hexagon Slot Cores

**3.1** Breaking torque is to be measured on a suitable fixture using equilateral hexagonal pins (See 3.2). Pins are to be inserted .187 into each end for cores .375 and longer and equally into each end for cores shorter than .375.

Torque shall be applied smoothly at a rate not to exceed one radian per second.

**3.2** Minimum breaking torque, measured in inch-ounces, shall be:

Core Size	Hexagonal Pin Size	MnZn Ferrite	NiZn Ferrite
#10	.0767 to .0769	10	6
1/4	.1017 to .1019	15	9
5/16	.1017 to .1019	18	11

### 4.0 Surface Conditions and Appearance of Threaded Cores

4.1 Cleanliness

Surfaces of threaded cores shall be free of foreign matter. Stains or discolorations which do not affect performance of the threaded cores are allowed.

- **4.2** Appearance of Threaded Cores
- 4.2.1 Length of chips on ends shall not exceed 20% of diameter of core. (See Figure 11)
- 4.2.2 Longitudinal chips shall not exceed 20% of length of core, or include more than four consecutive threads. (See Figure 11)

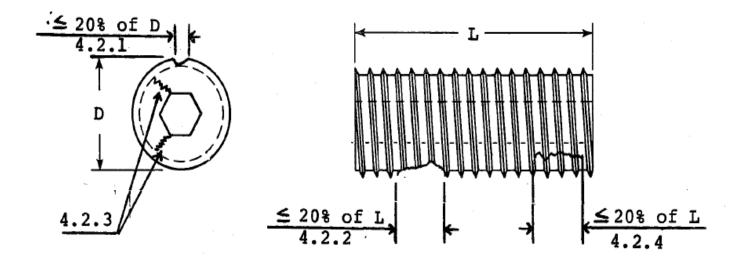


Figure 11