

Powell sets sights on salvaging soft landing:

Mapping the descent in rates



Yelena Maleyev Senior Economist

Soft landing a possibility in 2025

GDP revised higher





Q1-21

Q3-20



\$23

\$22

\$21

\$20

\$19

\$18

Q1-20

Q1-22

Q3-22

Q3-23

Q1-23

Q1-24

Q3-24

Q1-25

Q3-21

October vintage

- - CBO 2020 Projection

Q3-25

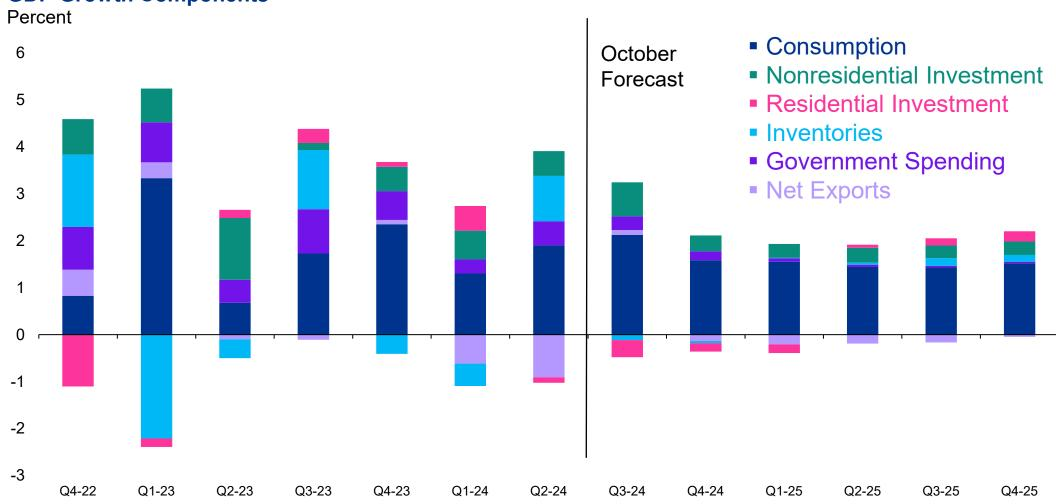
Q1-26

Q3-26

—Pre-revision September vintage

Consumption and investment lead the charge

GDP Growth Components

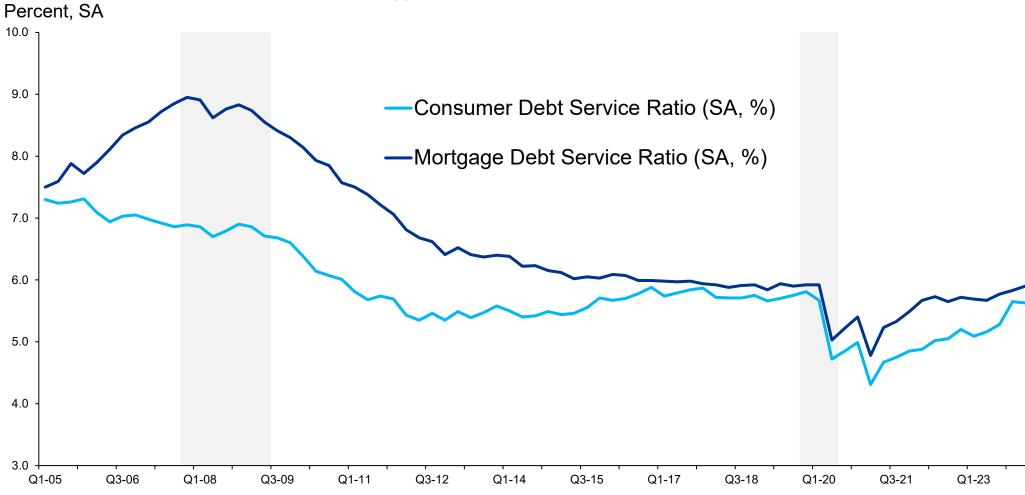






Wave of mortgage refinancing put homeowners on better footing

Debt service burdens; new methodology

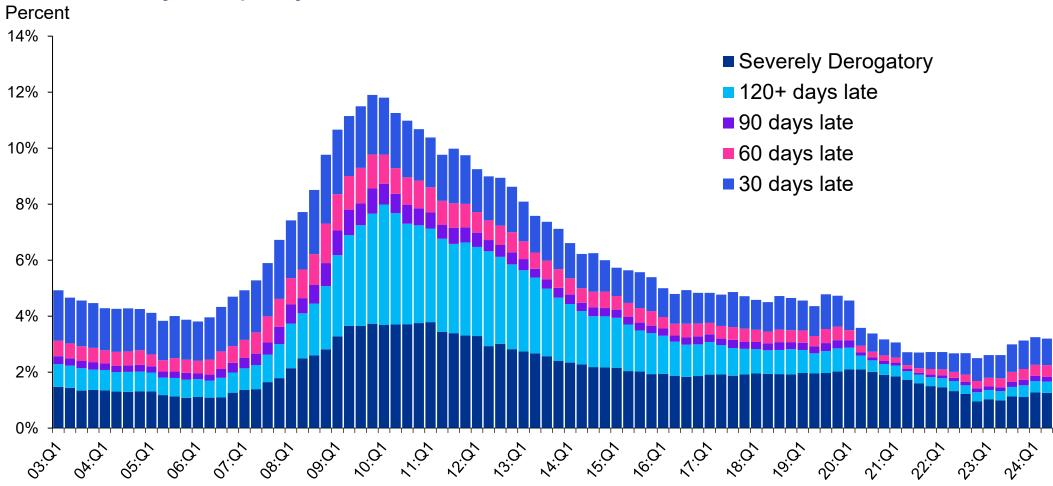


Source: KPMG Economics, Federal Reserve Board



Overall delinquencies below 2019 levels and flattening

Total Balance by Delinquency Status

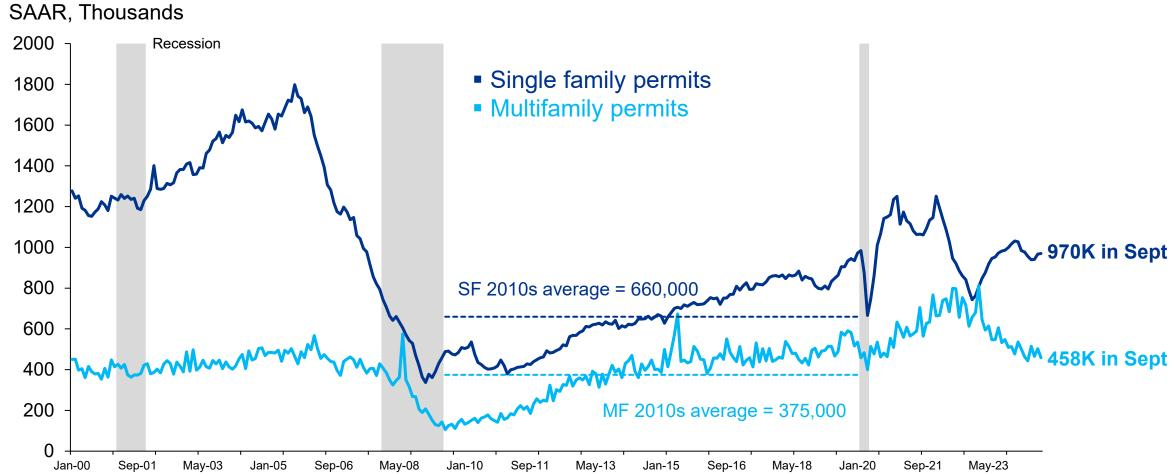


Source: KPMG Economics, New York Fed Consumer Credit Panel/Equifax



Building permits diverging; multifamily pipeline reduced

Permits above 2010s averages



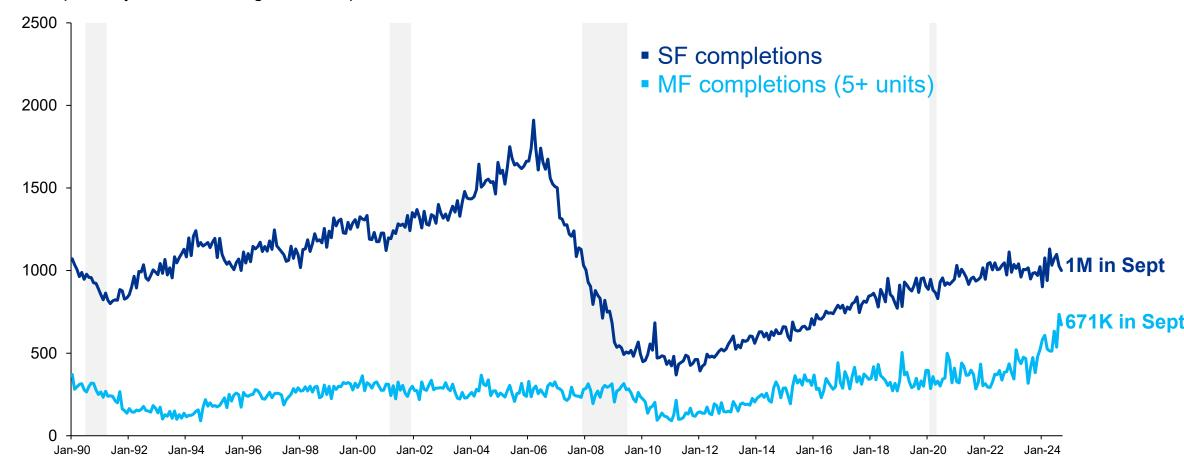
Source: KPMG Economics, Census Bureau



Record apartment completions in decades

Single-family completions hit a speed limit at one million, multifamily hitting record

New privately owned housing units completed, thousands



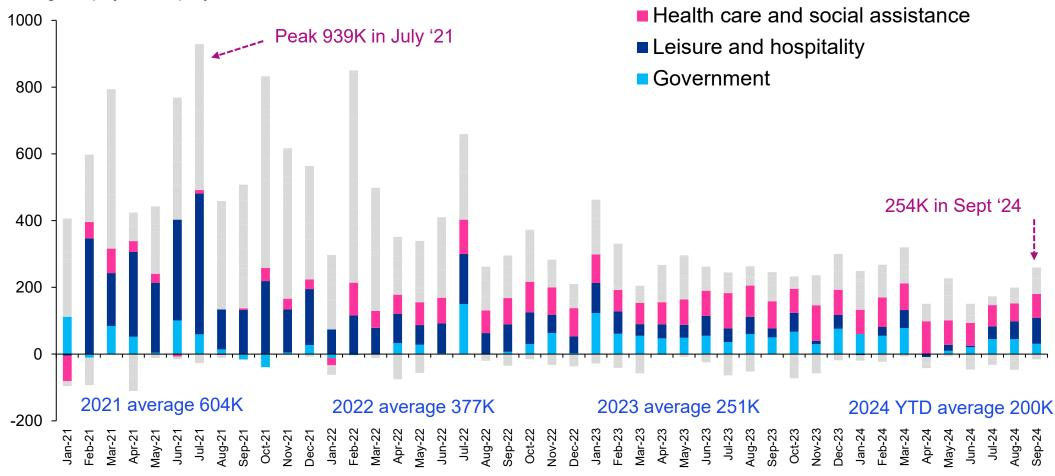
Source: KPMG Economics, Census Bureau



Job gains below previous years' averages

Top 3 industries make up 70% of overall hiring

Change in payroll employment, thousands



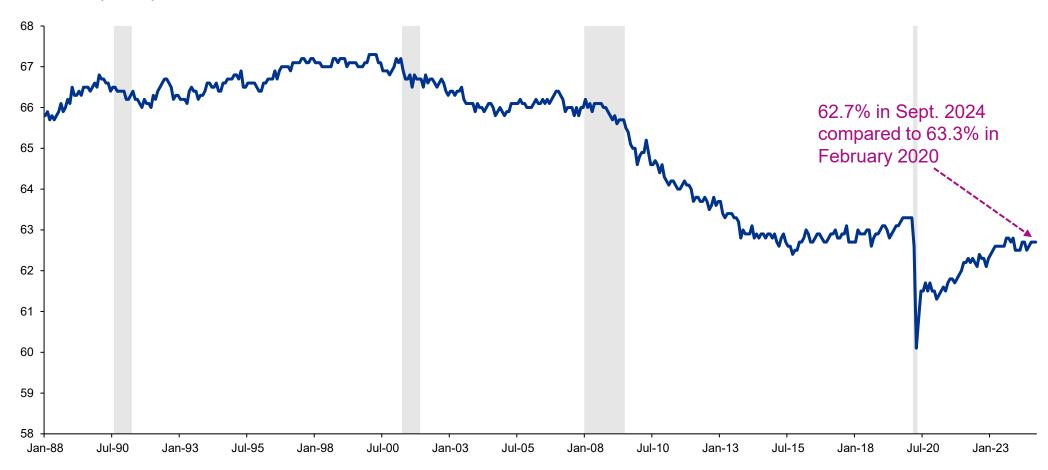
Source: KPMG Economics, Bureau of Labor Statistics



Labor supply nearly recovered due to migration

Lower participation means more productivity gains needed

Labor force participation, 16+, SA, Percent



Source: KPMG Economics, Bureau of Labor Statistics

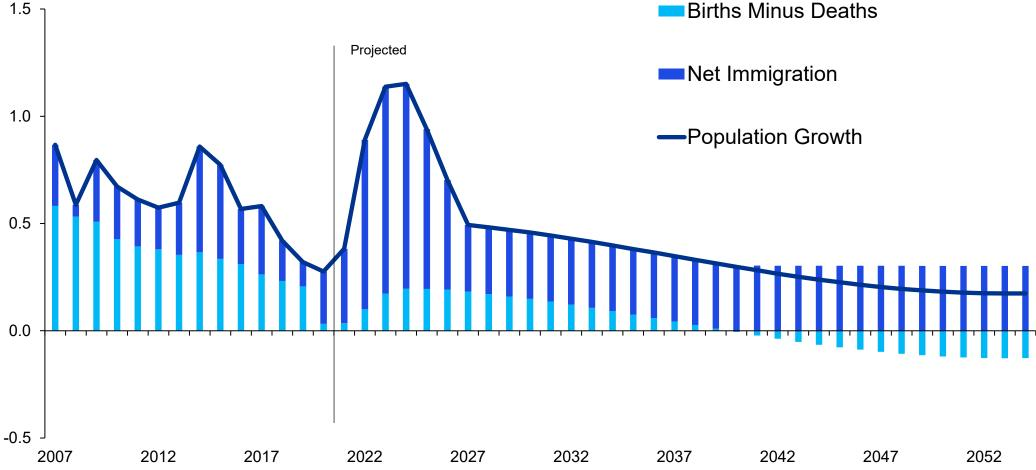


Immigration will be sole source for population growth in 2040

Population growth of the U.S.

Percentage contribution

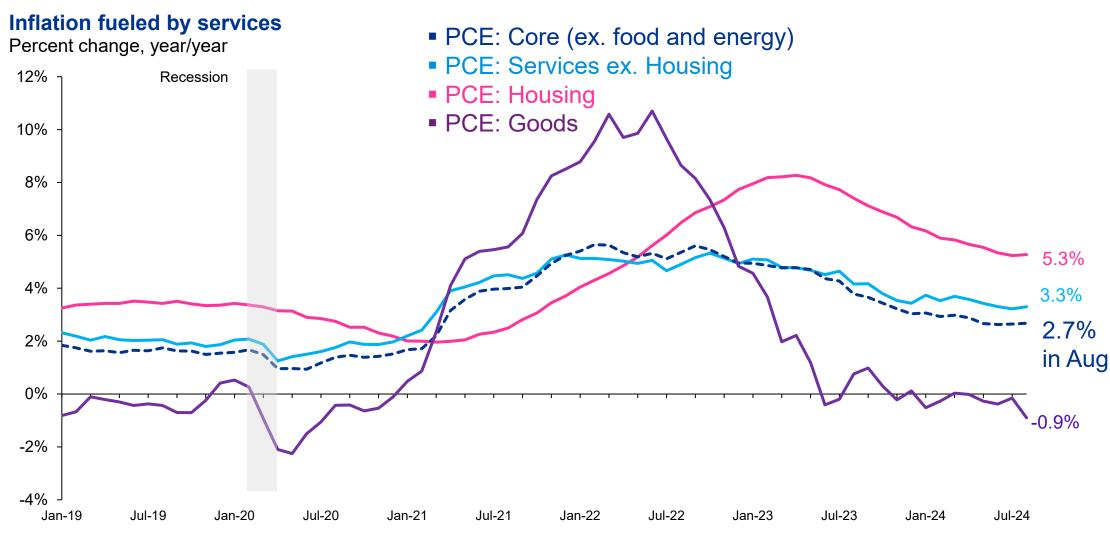
1.5
Births Minu



Source: KPMG Economics, Congressional Budget Office



Housing inflation remains sticking point



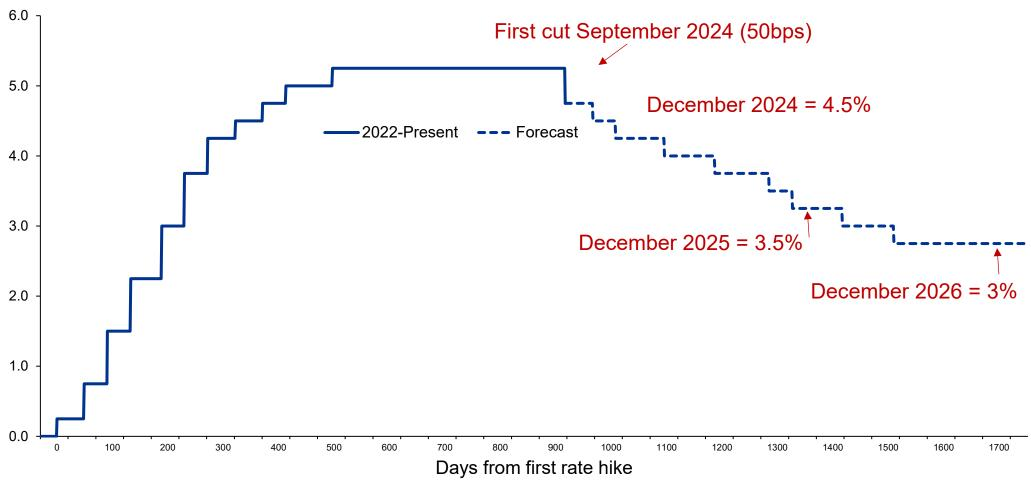
Source: KPMG Economics, Bureau of Economic Analysis



Rate cuts have begun

Fed begins to cut in Q3

Percentage point change in fed funds rate from first rate hike



Source: KPMG Economics, FOMC



Thank you

For more information, please see the KPMG Economics Website: KPMG Economics (kpmg.us)



Some or all of the services described herein may not be permissible for KPMG audit clients and their affiliates or related entities.



kpmg.com/socialmedia

The information contained herein is of a general nature and is not intended to address the circumstances of any particular individual or entity. Although we endeavor to provide accurate and timely information, there can be no guarantee that such information is accurate as of the date it is received or that it will continue to be accurate in the future. No one should act upon such information without appropriate professional advice after a thorough examination of the particular situation.

© 2024 KPMG LLP, a Delaware limited liability partnership and a member firm of the KPMG global organization of independent member firms affiliated with KPMG International Limited, a private English company limited by guarantee. All rights reserved.

The KPMG name and logo are trademarks used under license by the independent member firms of the KPMG global organization.