

### **Board of Directors - Meeting Agenda**

June 16, 2020

Virtual Meeting 9:00am – 10:30am

Call to Order	Frary
Action Items	
Minutes – February 11, 2020	Frary
2018 Draft 990	Sherman
Member Type Definitions	Sherman
Financial Report	R. Bougher
Dues Increase Suspension	R. Bougher
2020-2021 ACEC/PA Budget	R. Bougher
Reports	
President's Report	Frary
Executive Director Report	Sherman
Membership Report	Veydt
National Directors Report	Schweiss
a. ACEC PAC	
b. CEPA PAC	
Government Affairs Report	Girman
Open Discussion	Frary
Adjourn	Frary



### ACEC/PA Board Meeting Minutes February 11, 2020 at 1:00pm ACEC/PA Office Harrisburg, PA

<u>Attendees Present</u> Board members:	Eric Frary, Perry Schweiss, Roseline Bougher, Mike Bougher, Mark Markosky, Matt Marquardt, Matt Natale, Joseph Riley, Rosanna Smithnosky, Jeff Guzy, Paul McNamee (Phone), Ryan Gargan, Casey Moore, Derek Rogers, Sandy Basehore, Eric Veydt, Bill Gross (Phone), Troy Holloway
Ex-officio:	Michael Girman
Non-board members:	Art Barrett, Brenda Nichols, Tom Bonner (PECO)
ACEC/PA staff:	Leeann Sherman, Executive Director

Call to Order

Eric Frary called the meeting to order at 1:07pm.

Eric thanked Brenda Nichols for being at the meeting and helping with finance committee.

Eric introduced Tom Bonner who gave an update on the PA Clean Transportation Electrification Strategy. He is asking for support of SB596.

#### Report by Auditors/990

Leeann reported that the accountants are almost finished with review. Once the review is completed, the accountants will prepare the 990. RKL will provide an update to the Finance Committee at some point. An extension was filed, the due date is now May 8<sup>th</sup>, but hopefully it is submitted prior.

#### Action Items

<u>Approval of November 20<sup>th</sup>, 2019 Board Meeting Minutes</u> November 20th, 2019 4:30pm Board Meeting minutes were presented by Mike Bougher.

Rose Bougher asked about the Finance Committee report stating that the outside committee position is Ex-Officio to the board. The position will not be Ex-Officio. Previous minutes need to be notated for the correction.

Paul McNamee asked about the Employee Handbook and the levels of expenditures that ACEC/PA staff can expend. The Employee Handbook is a work in progress.

## **MEETING MINUTES**

ACEC/PA American Council of Engineering Companies of Pennsylvania

Casey Moore motioned to approve the minutes with above change for the outside committee position not being Ex-Officio; Matt Marquardt seconded and the Board unanimously approved.

#### **Financial Report**

Rose Bougher presented the Financial Report. Monthly reports were distributed by Leeann in advance.

Jeff Guzy asked what the legal and professional services for CEPA PAC are for. Leeann stated that we pay\$500 per month to Commonwealth Compliance Solutions for the CEPA PAC compliance fee. The PACE PAC will be paid on an hourly basis. They provide the separation of duties by preparing all the documents and submitting them on behalf of both PACs.

Eric Frary raised the question of whether the CEPA fees should come out of ACEC/PA operations or from the CEPA PAC account.

Paul McNamee motioned to move the \$500 per month compliance fee to the lobbying expense line item for ACEC/PA's current year budget as an unbudgeted line item and be put in next year's budget, Jeff Guzy seconded the motion and the Board unanimously approved.

Paul McNamee asked if there is a listing showing who the PAC has donated to. We do not provide a list of who the PAC has contributed to, but it is available to any member who is in good standing.

Statement of Activity includes some office expenses for the kitchen that were not budgeted.

Paul McNamee asked about the comparison reports he inquired previously to include. Leeann passed out a report that she is planning to use that shows a YTD comparison from the previous year. Statement of Financial position and Statement of Activity both show YTD actuals compared to YTD.

Paul McNamee asked if the budget dollars are prorated. The budget is prorated, some expenses may occur in a prior month from when it was budgeted.

Derek Rogers inquired regarding actual dollars for the diamond awards budget versus actual expenditures. Leeann stated that we will come close to meeting budget for the registration and sponsors but may not. Derek asked about why the sponsorships are down about \$6,000 down. Leeann stated that the sponsorships are relatable to what firms are winning the awards.

Paul McNamee asked if the accrued vacation a use it or lose it or can it be carried over. Leeann stated that there is not a current employee handbook and never has been so there has been a practice to carry it over through the end of the 1<sup>st</sup> quarter which started the previous year. It will be addressed in the handbook as a policy.

Motion was made by Rosanna Smithnosky, seconded by Mark Markosky and the Board unanimously approved the Financial Report as presented.

#### Finance Committee

Rose Bougher informed the Board that the Finance Committee met for the first time prior to the Board Meeting. A draft charter is developed and will be reviewed and approved by legal counsel. The Financial Manual was developed and will be incorporated into the employee handbook.

## **MEETING MINUTES**



#### Investment Report

Mike Bougher discussed the ACEC/PA investments. The two investment accounts, Well Fargo and Merrill Edge started out with approximately \$200K in each account. Neither account was a money market account as were assumed but were invested in both stocks and/or mutual funds. The Executive Committee decided to immediately sell the funds and move the monies into money market accounts and instructed Leeann to do so. The Executive Committee also decided to close the Merrill Edge account and move the funds to the Wells Fargo money market account which is the bank of record for all other accounts.

#### Membership

Eric Veydt reported that there were no new members nor drops over the last couple of months.

#### Membership Definition Change

Leeann discussed Hill International requesting to be an affiliate member since they do not do traditional design, but they do have engineers on staff. Ohio is being looked at as a model to use to define the two membership types. Leeann will draft new language and send to all board members for comment/discussion.

Eric Veydt stated that Mike Joos with T3 is considering joining ACEC/PA. They are an active member with the Greater Pittsburgh MO which we have been working on to bring into the membership.

Eric Veydt provided an update on the ENR 500 firms pursuit. There has been no movement/response from the firms that contacted.

Motion was made by Rose Bougher, seconded by Perry Schweiss and the Board unanimously approved Membership Report as presented.

#### National Directors Report

Perry Schweiss presented the PAC reports.

CEPA PAC goal of \$25,000, we are currently at about 15% with \$3,650 donated so far. There have been no outlays to date. Board members are required to donate \$500 per year.

National PAC is at 4% with \$1,500 donated so far. We did not reach our goal last year, the National PAC goal was \$33,958 in 2019, we raised \$24,625. National outlay is available online. Board members are encouraged to donate \$500 per year.

Eric Frary reiterated that we do have a PAC Committee, he is working on getting the PAC committee moving in the right direct and get some guidance established for the committee.

#### **Reports**

#### <u>ACEC Report</u> Art Barrett presented the ACEC Report.

## **MEETING MINUTES**

ACEC/PA AMERICAN COUNCIL OF ENGINEERING COMPANIES of Pennsylvania

Art discussed that a PAC committee would be good. We can work with national to help decide how our money is spent and to whom the money will go to.

There is not a good ACEC succession plan, mostly experienced/older folks are the active members. ACEC National is working on developing leadership programs to help get younger members involved. ACEC National is stepping up their CEO engagement by reaching out to them to help get more younger involvement.

PAC checks can be requested directly from firms that have PAC's established. We should look into doing that.

Art suggested that we have a member involved in FAPA to bring back to the organization what initiatives they are working on.

<u>President's Report</u> Eric Frary deferred his time to Leeann.

#### Executive Director

ACEC/PA Committee reports – Leeann stated that the committees are active. SEPTA has not been active. There was a 2<sup>nd</sup> meeting with Port Authority to develop plan for that Task Force. A City of Philadelphia Task Force is being developed. The committees will change at year end. We have a new STIC appointee from ACEC/PA. The Work Force Development/HR committee needs someone to take on leadership Vice Chair as the HR person.

There was discussion about having the committees report at Board meeting. Eric stated that our Board meetings are already lasting over 2 hours, so we don't have time on the agenda. Eric mentioned possibly going back to the Board Liaison concept. Troy will revisit the report.

#### **Government Affairs**

Mike Girman discussed the legislation that Representative Martina has drafted. He's not sure whether they will move forward or not. Leeann sent an email with the nine bills attached for review.

Yassmin Gramian, Acting Secretary of Transportation, is speaking tomorrow (2/12) at the Government Affairs breakfast, there are 109 registered for the event.

We have been asked to look at four pieces of legislation and to take a position.

HB 2101 – Professional Licensure – We discussed HB 1106 and were supportive during the last session; this is the new and improved bill. PSPE did get some additions to the bill for both Engineers and Land Surveyors. This bill redefines and get some more clarity to the definitions of professional licensure. Paul McNamee questioned why the bill state that engineering land surveys can be performed by professional engineers and land surveyors. Eric Veydt requested that the attorney's look at it. Eric Frary suggested we table it and don't take a stance.

Motion was made by Casey Moore to table it and not take a position, seconded by Rosanna Smithnosky and the Board unanimously approved.



SB 596 – Transportation Fueling Infrastructure – Paul McNamee questioned why PennDOT is not more involved and why is the PUC taking the lead. Leeann stated that the Energy Committee is in support of the Bill.

Motion was made by Casey Moore to support the bill, seconded by Sandy Basehore and the Board unanimously approved.

HB 1887 – Indemnification – The Bill adds construction contracts to the existing language. Derek explained that the issue that the liability is passed from the prime contractors/consultant to the subcontractors/consultants. Eric asked that we table any decision until we further understand the Bill.

HB 2172 – QBS – We are not taking a position at this point. Leeann is working with PSPE and AIA to come up with a position.

<u>Nominating Committee</u> Perry Schweiss discussed the process for coming up with the slate.

The following is the proposed slate of directors and officers:

Mike Girman - At-Large Director Eastern Chapter Sandy Basehore – At-Large Director Central Chapter Paul McNamee – Central Chapter President Lonnie Young – Central Chapter Vice President Mark Markosky – Secretary Damon Rhodes – At-Large Director Western Chapter

Motion was made by Matt Natale to approve the proposed slate of officers, seconded by Eric Veydt and the Board unanimously approved.

#### Open Discussion

Perry discussed ACEC/PA's involvement with TQI. TQI is looking for involvement on the D/B Committee.

Rose Bougher discussed on behalf of the Environmental Committee and the permitting presentation that happened in Hershey and asked if it was it ever discussed at the board. Is there anything the Environmental Committee needs to do to follow up on that discussion? Leeann stated that there is an Environmental Committee coming up and they will be discussing this item then.

#### <u>Adjourn</u>

Motion was made by Eric Veydt to adjourn the board meeting at 4:26pm, seconded by Rose Bougher and unanimously concurred by the Board.

Caution: Forms printed from within Adobe Acrobat products may not meet IRS or state taxing agency specifications. When using Acrobat, select the "Actual Size" in the Adobe "Print" dialog.

CLIENT'S COPY



AMERICAN COUNCIL OF ENGINEERING COMPANIES OF PENNSYLVANIA 800 NORTH THIRD STREET, SUITE 301 HARRISBURG, PA 17102

DEAR CLIENT:

ENCLOSED ARE THE ORIGINAL AND ONE COPY OF THE 2018 EXEMPT ORGANIZATION RETURN, AS FOLLOWS...

2018 FORM 990

EACH ORIGINAL SHOULD BE DATED, SIGNED AND FILED IN ACCORDANCE WITH THE FILING INSTRUCTIONS. THE COPY SHOULD BE RETAINED FOR YOUR FILES.

PLEASE REVIEW THE RETURN FOR COMPLETENESS AND ACCURACY.

YOUR RETURN(S) HAVE BEEN DESIGNATED FOR ELECTRONIC FILING. WE CANNOT TRANSMIT YOUR RETURN(S) UNTIL WE RECEIVE YOUR SIGNED E-FILE AUTHORIZATION FORM(S). FOR YOUR CONVENIENCE, YOU MAY RETURN THE SIGNED FORM(S) VIA ONE OF THE FOLLOWING METHODS:

- E-MAIL AS A PDF ATTACHMENT TO EFILEYORK@RKLCPA.COM
- MAIL THE FORM(S) IN THE ENCLOSED ENVELOPE
- FAX THE SIGNED FORM(S) TO OUR OFFICE 717-854-0533, ATTN: EFILEYORK

WE RECOMMEND THAT YOU USE CERTIFIED MAIL WITH POST MARKED RECEIPT FOR PROOF OF TIMELY FILING.

SINCERELY,

**RKL LLP** 

### TAX RETURN FILING INSTRUCTIONS

FORM 990

#### FOR THE YEAR ENDING

JUNE 30, 2019

#### PREPARED FOR:

AMERICAN COUNCIL OF ENGINEERING COMPANIES OF PENNSYLVANIA 800 NORTH THIRD STREET, SUITE 301 HARRISBURG, PA 17102

#### PREPARED BY:

RKL LLP 3501 CONCORD ROAD, PO BOX 21439 YORK, PA 17402

#### AMOUNT DUE OR REFUND:

NOT APPLICABLE

#### MAKE CHECK PAYABLE TO:

NOT APPLICABLE

#### MAIL TAX RETURN AND CHECK (IF APPLICABLE) TO:

THIS RETURN HAS BEEN PREPARED FOR ELECTRONIC FILING. PLEASE SIGN AND RETURN FORM 8879-EO TO OUR OFFICE. WE WILL THEN TRANSMIT YOUR RETURN ELECTRONICALLY TO THE IRS.

**RETURN MUST BE MAILED ON OR BEFORE:** 

RETURN FEDERAL FORM 8879-EO TO US BY AS SOON AS POSSIBLE.

**SPECIAL INSTRUCTIONS:** 

Form 8879-EO	IRS e-f for a	S NOT A FILEABLE ile Signature Autho an Exempt Organiz	orization ation		OMB No. 1545-1878
		eginning JUL 1 , 2018, and er		20 19	2018
Department of the Treasury		ot send to the IRS. Keep for you			2010
Internal Revenue Service Name of exempt organization	Go to www	<i>i.irs.gov/Form8879EO for the late</i>	est information.	Employer ide	entification number
1 0	CIL OF ENGINEERI	NG			
COMPANIES OF				23-72	93484
Name and title of officer					
LEEANN SHERMA	N				
EXECUTIVE DIR					
Part I Type of	Return and Return Inform	mation (Whole Dollars Only)			
on line <b>1a, 2a, 3a, 4a,</b> or <b>5</b>	a, below, and the amount on the	Form 8879-EO and enter the applica at line for the return being filed with a entered -0- on the return, then ent	n this form was blank, t	hen leave line	e 1b, 2b, 3b, 4b, or 5b,
1a Form 990 check here	► X b Total revenue	, if any (Form 990, Part VIII, colum	n (A), line 12)	1b	695,537.
2a Form 990-EZ check he		<b>nue,</b> if any (Form 990-EZ, line 9)			
3a Form 1120-POL check		tax (Form 1120-POL, line 22)			
4a Form 990-PF check he		d on investment income (Form 99			
5a Form 8868 check here	b Balance Due	(Form 8868, line 3c)		5b	
Part II Declarat	ion and Signature Autho	orization of Officer			
1-888-353-4537 no later th processing of the electron payment. I have selected a	an 2 business days prior to the ic payment of taxes to receive c a personal identification number electronic funds withdrawal.	s account. To revoke a payment, I payment (settlement) date. I also a onfidential information necessary t (PIN) as my signature for the orgar	uthorize the financial in o answer inquiries and	stitutions inv resolve issue	olved in the es related to the
	-				10111
X I authorize RK	<u>ь грь</u>			to enter my F	
as my signature	on the organization's tax year 2	ERO firm name 018 electronically filed return. If I h	ave indicated within th	is return that	Enter five numbers, but do not enter all zeros a copy of the return
enter my PIN on	the return's disclosure consent				
indicated within		PIN as my signature on the organiz curn is being filed with a state agen losure consent screen.			
Officer's signature 🕨 📩 * *	*** THIS IS NOT	A FILEABLE COPY *	**_ Date ▶		
Part III Certifica	tion and Authentication				
ERO's EFIN/PIN. Enter yo	our six-digit electronic filing ident	ification			
number (EFIN) followed by	your five-digit self-selected PIN	. L	24116317402 Do not enter all zeros		
	ng this return in accordance with	ny signature on the 2018 electronic the requirements of <b>Pub. 4163, I</b>	cally filed return for the		
ERO's signature <b>DOUG</b>	LAS L. BERMAN, C	PA	Date ▶ _ <b>05</b> /	18/20	
		t Retain This Form - See In Form to the IRS Unless R		So	
					E

			EXTENDED TO JULY 15, 2020		OMP No. 1545 0047
	0	00	Return of Organization Exempt From		OMB No. 1545-0047
Forr	<b>"</b> 9	30	Under section 501(c), 527, or 4947(a)(1) of the Internal Revenue Code (		» <b>2018</b>
Department of the Treasury Internal Revenue Service         Do not enter social security numbers on this form as it may be made public.           Go to www.irs.gov/Form990 for instructions and the latest information.					
				JUN 30, 2019	Inspection
	heck if		roganization	D Employer identific	ation number
	pplicable		ICAN COUNCIL OF ENGINEERING		
	Addres		ANIES OF PENNSYLVANIA		
	Name change		usiness as	23-72	93484
	Initial return	Number	and street (or P.O. box if mail is not delivered to street address) Room/si	uite E Telephone number	
	Final		NORTH THIRD STREET, SUITE 301	800-6	51-1946
	termin- ated	City or t	own, state or province, country, and ZIP or foreign postal code	<b>G</b> Gross receipts \$	767,771.
	Ameno return	ПАКК	ISBURG, PA 17102	H(a) Is this a group ret	
	Applic tion pendin		nd address of principal officer: LEEANN SHERMAN	for subordinates?	
<u> </u>	-	SAME		H(b) Are all subordinates inc	
		empt status: [	501(c)(3) $X$ 501(c) ( 6 ) ◀ (insert no.) $4947(a)(1)$ or $ACECPA.ORG$		st. (see instructions)
				H(c) Group exemption formation: 1974 Μ	
	irt I	Summary			
	1	Briefly describ	e the organization's mission or most significant activities: TO PROMO	TE THE PUBLIC	WELFARE
Governance		AND ENH	ANCE THE REPUTATION OF THE CONSULTING	ENGINEER	
rnai	2	Check this bo	x	ore than 25% of its net asse	ets.
Iove	3	Number of vo	ing members of the governing body (Part VI, line 1a)		19
	4	Number of inc	ependent voting members of the governing body (Part VI, line 1b)		19
es 6			of individuals employed in calendar year 2018 (Part V, line 2a)		4
Activities &			of volunteers (estimate if necessary)		19
Act			d business revenue from Part VIII, column (C), line 12		0.
	b	Net unrelated	business taxable income from Form 990-T, line 38		0.
	8	Contributions	and grapts (Dart ) (III, line 1h)	Prior Year 0 •	Current Year 47,065.
anı			and grants (Part VIII, line 1h) ce revenue (Part VIII, line 2g)	31,200.	663,436.
Revenue		•	ce revenue (Part VIII, line 2g) come (Part VIII, column (A), lines 3, 4, and 7d)	266.	-5,219.
Å			(Part VIII, column (A), lines 5, 6d, 8c, 9c, 10c, and 11e)	0.	-9,745.
			- add lines 8 through 11 (must equal Part VIII, column (A), line 12)	31,466.	695,537.
	13	Grants and sir	nilar amounts paid (Part IX, column (A), lines 1-3)	0.	12,500.
	14	Benefits paid	to or for members (Part IX, column (A), line 4)	0.	0.
ş			compensation, employee benefits (Part IX, column (A), lines 5-10)	22,380.	231,882.
Expenses			undraising fees (Part IX, column (A), line 11e)	0.	0.
xpe			ng expenses (Part IX, column (D), line 25)	44.075	200 186
ш		-	es (Part IX, column (A), lines 11a-11d, 11f-24e)	44,275.	399,176.
			s. Add lines 13-17 (must equal Part IX, column (A), line 25)	<u>66,655</u> . -35,189.	643,558.
_ <u>~</u> ~		Revenue less	expenses. Subtract line 18 from line 12		<u>51,979.</u>
ets o ance	20	Total acceta (	Dart V line 16)	Beginning of Current Year 236,806.	End of Year 237,312.
t Assets or d Balances	20 21	Total assets (F	2art X, line 16) (Part X, line 26)	124,409.	68,508.
Net /			fund balances. Subtract line 21 from line 20	112,397.	168,804.
	rt II	Signature		,,	
Unde	er pena	lties of perjury,	I declare that I have examined this return, including accompanying schedules and stat	tements, and to the best of my l	knowledge and belief, it is
true,	correc	t, and complete	Declaration of preparer (other than officer) is based on all information of which prepared	arer has any knowledge.	
Sigr	ו	-	e of officer	Date	
Her	e	IN LEEA	NN SHERMAN, EXECUTIVE DIRECTOR		

11010								
	Type or print name and title							
	Print/Type preparer's name	Preparer's signature	Date Check PTIN					
Paid	DOUGLAS L. BERMAN, CPA	DOUGLAS L. BERMAN,	C 05/18/20 self-employed P01269555	5				
Preparer	Firm's name 🕒 RKL LLP		Firm's EIN <b>23-2108173</b>					
Use Only	Firm's address 3501 CONCORD ROA	D, PO BOX 21439						
	YORK, PA 17402 Phone no.717-843-3804							
May the I	May the IRS discuss this return with the preparer shown above? (see instructions)							

832001 12-31-18 LHA For Paperwork Reduction Act Notice, see the separate instructions.

Form **990** (2018)

	AMERICAN COUNCIL OF ENGINEERING		
	990 (2018) COMPANIES OF PENNSYLVANIA	23-7293484	Page <b>2</b>
Pa	t III Statement of Program Service Accomplishments		
	Check if Schedule O contains a response or note to any line in this Part III	<u></u>	X
1	Briefly describe the organization's mission: TO PROMOTE THE PUBLIC WELFARE AND ENHANCE THE REPUTATION		
	CONSULTING ENGINEER BY ENCOURAGING THE MAINTENANCE OF TH		
	STANDARDS OF PROFESSIONAL ETHICS AND PRACTICE, TO ENCOUR		
	INTELLECTUAL AND SCIENTIFIC ADVANCEMENT AND DEVELOPMENT		RS
2	Did the organization undertake any significant program services during the year which were not listed on the		
2	prior Form 990 or 990-EZ?	Ves	X No
	If "Yes," describe these new services on Schedule O.		
3	Did the organization cease conducting, or make significant changes in how it conducts, any program services?	Ves	XNo
Ũ	If "Yes," describe these changes on Schedule O.		NO
4	Describe the organization's program service accomplishments for each of its three largest program services, as	measured by expenses	
•	Section 501(c)(3) and 501(c)(4) organizations are required to report the amount of grants and allocations to othe		
	revenue, if any, for each program service reported.	,	
4a	(Code: ) (Expenses \$ including grants of \$ ) (Rever		)
	TO AID CONSULTING ENGINEERS IN THE BETTERMENT OF THEIR P		/
	THROUGH MEETINGS AND EDUCATION FOR THE MEMBERS		
4b	(Code:) (Expenses \$ including grants of \$) (Reverted)	nue \$	)
4c	(Code:) (Expenses \$ including grants of \$) (Rever	nue \$	)
			/
4d	Other program services (Describe in Schedule O.)		
	(Expenses \$ including grants of \$ ) (Revenue \$	)	
4e	Total program service expenses		

# AMERICAN COUNCIL OF ENGINEERING Form 990 (2018) COMPANIES OF PENNSYLVANIA Part IV Checklist of Required Schedules

|--|

			Yes	No
1	Is the organization described in section 501(c)(3) or 4947(a)(1) (other than a private foundation)?			
	If "Yes," complete Schedule A	1		<u>X</u>
2	Is the organization required to complete Schedule B, Schedule of Contributors?	2		Х
3	Did the organization engage in direct or indirect political campaign activities on behalf of or in opposition to candidates for			
	public office? If "Yes," complete Schedule C, Part I	3	X	
4	Section 501(c)(3) organizations. Did the organization engage in lobbying activities, or have a section 501(h) election in effect		/	_
	during the tax year? If "Yes," complete Schedule C, Part II	4	<u>N/</u>	A
5	Is the organization a section 501(c)(4), 501(c)(5), or 501(c)(6) organization that receives membership dues, assessments, or			
_	similar amounts as defined in Revenue Procedure 98-19? If "Yes," complete Schedule C, Part III	5	X	
6	Did the organization maintain any donor advised funds or any similar funds or accounts for which donors have the right to			77
	provide advice on the distribution or investment of amounts in such funds or accounts? If "Yes," complete Schedule D, Part I	6		<u> </u>
7	Did the organization receive or hold a conservation easement, including easements to preserve open space,			37
-	the environment, historic land areas, or historic structures? If "Yes," complete Schedule D, Part II	7		X
8	Did the organization maintain collections of works of art, historical treasures, or other similar assets? If "Yes," complete	-		77
-	Schedule D, Part III	8		<u> </u>
9	Did the organization report an amount in Part X, line 21, for escrow or custodial account liability, serve as a custodian for			
	amounts not listed in Part X; or provide credit counseling, debt management, credit repair, or debt negotiation services?	•		v
	If "Yes," complete Schedule D, Part IV	9		<u> </u>
10	Did the organization, directly or through a related organization, hold assets in temporarily restricted endowments, permanent	40		х
	endowments, or quasi-endowments? <i>If "Yes," complete Schedule D, Part V</i>	10		
11	If the organization's answer to any of the following questions is "Yes," then complete Schedule D, Parts VI, VII, VIII, IX, or X			
_	as applicable.			
а	Did the organization report an amount for land, buildings, and equipment in Part X, line 10? If "Yes," complete Schedule D,	11a	x	
h	Part VI Did the organization report an amount for investments - other securities in Part X, line 12 that is 5% or more of its total	11a		
a		11b		х
~	assets reported in Part X, line 16? If "Yes," complete Schedule D, Part VII Did the organization report an amount for investments - program related in Part X, line 13 that is 5% or more of its total			
C	assets reported in Part X, line 16? If "Yes," complete Schedule D, Part VIII	11c		х
Ь	Did the organization report an amount for other assets in Part X, line 15 that is 5% or more of its total assets reported in	110		
u	Part X, line 16? If "Yes," complete Schedule D, Part IX	11d		х
e	Did the organization report an amount for other liabilities in Part X, line 25? If "Yes," complete Schedule D, Part X	11e	X	
f	Did the organization's separate or consolidated financial statements for the tax year include a footnote that addresses			
-	the organization's liability for uncertain tax positions under FIN 48 (ASC 740)? If "Yes," complete Schedule D, Part X	11f	x	
12a	Did the organization obtain separate, independent audited financial statements for the tax year? If "Yes," complete			
	Schedule D. Parts XI and XII	12a	x	
b	Was the organization included in consolidated, independent audited financial statements for the tax year?			
	If "Yes," and if the organization answered "No" to line 12a, then completing Schedule D, Parts XI and XII is optional	12b		х
13	Is the organization a school described in section 170(b)(1)(A)(ii)? If "Yes," complete Schedule E	13		Х
14a	Did the organization maintain an office, employees, or agents outside of the United States?	14a		Х
b	Did the organization have aggregate revenues or expenses of more than \$10,000 from grantmaking, fundraising, business,			
	investment, and program service activities outside the United States, or aggregate foreign investments valued at \$100,000			
	or more? If "Yes," complete Schedule F, Parts I and IV	14b		Х
15	Did the organization report on Part IX, column (A), line 3, more than \$5,000 of grants or other assistance to or for any			
	foreign organization? If "Yes," complete Schedule F, Parts II and IV	15		X
16	Did the organization report on Part IX, column (A), line 3, more than \$5,000 of aggregate grants or other assistance to			
	or for foreign individuals? If "Yes," complete Schedule F, Parts III and IV	16		X
17	Did the organization report a total of more than \$15,000 of expenses for professional fundraising services on Part IX,			
	column (A), lines 6 and 11e? If "Yes," complete Schedule G, Part I	17		X
18	Did the organization report more than \$15,000 total of fundraising event gross income and contributions on Part VIII, lines			
	1c and 8a? If "Yes," complete Schedule G, Part II	18	X	
19	Did the organization report more than \$15,000 of gross income from gaming activities on Part VIII, line 9a? If "Yes,"			
	complete Schedule G, Part III	19		<u>X</u>
20a	Did the organization operate one or more hospital facilities? If "Yes," complete Schedule H	20a		X
b	If "Yes" to line 20a, did the organization attach a copy of its audited financial statements to this return?	20b		
21	Did the organization report more than \$5,000 of grants or other assistance to any domestic organization or			
	domestic government on Part IX, column (A), line 1? If "Yes." complete Schedule I. Parts I and II	21		Х

Pa	rt IV Checklist of Required Schedules (continued)	TOT	Г	aye
ľů			Yes	No
22	Did the organization report more than \$5,000 of grants or other assistance to or for domestic individuals on		res	No
22	Part IX, column (A), line 2? If "Yes," complete Schedule I, Parts I and III	22	x	
23	Did the organization answer "Yes" to Part VII, Section A, line 3, 4, or 5 about compensation of the organization's current			+
20	and former officers, directors, trustees, key employees, and highest compensated employees? If "Yes," complete			
	Schedule J	23		x
24a	Did the organization have a tax-exempt bond issue with an outstanding principal amount of more than \$100,000 as of the			<u> </u>
	last day of the year, that was issued after December 31, 2002? If "Yes," answer lines 24b through 24d and complete			
	Schedule K. If "No," go to line 25a	24a		x
b	Did the organization invest any proceeds of tax-exempt bonds beyond a temporary period exception?	24b		
	Did the organization maintain an escrow account other than a refunding escrow at any time during the year to defease			
-	any tax-exempt bonds?	24c		
d	Did the organization act as an "on behalf of" issuer for bonds outstanding at any time during the year?	24d		
	Section 501(c)(3), 501(c)(4), and 501(c)(29) organizations. Did the organization engage in an excess benefit			
	transaction with a disqualified person during the year? If "Yes," complete Schedule L, Part I	25a	N/	A
b	Is the organization aware that it engaged in an excess benefit transaction with a disqualified person in a prior year, and			
	that the transaction has not been reported on any of the organization's prior Forms 990 or 990-EZ? If "Yes." complete			
	Schedule L, Part I	25b	N/	A
26	Did the organization report any amount on Part X, line 5, 6, or 22 for receivables from or payables to any current or			
	former officers, directors, trustees, key employees, highest compensated employees, or disqualified persons? If "Yes."			
	complete Schedule L, Part II	26		x
27	Did the organization provide a grant or other assistance to an officer, director, trustee, key employee, substantial			
	contributor or employee thereof, a grant selection committee member, or to a 35% controlled entity or family member			
	of any of these persons? If "Yes," complete Schedule L, Part III	27		X
28	Was the organization a party to a business transaction with one of the following parties (see Schedule L, Part IV			
	instructions for applicable filing thresholds, conditions, and exceptions):			
а	A current or former officer, director, trustee, or key employee? If "Yes," complete Schedule L, Part IV	28a		X
b		28b		X
с	An entity of which a current or former officer, director, trustee, or key employee (or a family member thereof) was an officer,			
	director, trustee, or direct or indirect owner? If "Yes," complete Schedule L, Part IV	28c		X
29	Did the organization receive more than \$25,000 in non-cash contributions? If "Yes," complete Schedule M	29		X
30	Did the organization receive contributions of art, historical treasures, or other similar assets, or qualified conservation			
	contributions? If "Yes," complete Schedule M	30		X
31	Did the organization liquidate, terminate, or dissolve and cease operations?			
	If "Yes," complete Schedule N, Part I	31		X
32	Did the organization sell, exchange, dispose of, or transfer more than 25% of its net assets? If "Yes," complete			
	Schedule N, Part II	32		X
33	Did the organization own 100% of an entity disregarded as separate from the organization under Regulations			
	sections 301.7701-2 and 301.7701-3? If "Yes," complete Schedule R, Part I	33		X
34	Was the organization related to any tax-exempt or taxable entity? If "Yes," complete Schedule R, Part II, III, or IV, and			
	Part V, line 1	34	Х	
35a	Did the organization have a controlled entity within the meaning of section 512(b)(13)?	35a		X
b	If "Yes" to line 35a, did the organization receive any payment from or engage in any transaction with a controlled entity			
	within the meaning of section 512(b)(13)? If "Yes," complete Schedule R, Part V, line 2	35b		
36	Section 501(c)(3) organizations. Did the organization make any transfers to an exempt non-charitable related organization?			
	If "Yes," complete Schedule R, Part V, line 2	36	N/	<u>A</u>
37	Did the organization conduct more than 5% of its activities through an entity that is not a related organization			
	and that is treated as a partnership for federal income tax purposes? If "Yes," complete Schedule R, Part VI	37		X
38	Did the organization complete Schedule O and provide explanations in Schedule O for Part VI, lines 11b and 19?	1		
De	Note. All Form 990 filers are required to complete Schedule O	38	Х	
ra	rt V Statements Regarding Other IRS Filings and Tax Compliance			<b></b>
	Check if Schedule O contains a response or note to any line in this Part V	<u></u>		X
			Yes	No
	Enter the number reported in Box 3 of Form 1096. Enter -0- if not applicable	-		
b	Enter the number of Forms W-2G included in line 1a. Enter -0- if not applicable 1b C	4		

c Did the organization comply with backup withholding rules for reportable payments to vendors and reportable gaming (gambling) winnings to prize winners?

1c

#### COMPANIES OF PENNSYLVANIA

Form 990 (	2018)
Dout IV	

23-7293484	Page 5
------------	--------

Form 990 (2018) COMPANIES OF PENNSYLVANIA 23-7293484 Pag				age <b>5</b>
Pa	t V Statements Regarding Other IRS Filings and Tax Compliance (continued)			
			Yes	No
2a	Enter the number of employees reported on Form W-3, Transmittal of Wage and Tax Statements,			
	filed for the calendar year ending with or within the year covered by this return 2a 4			
b	If at least one is reported on line 2a, did the organization file all required federal employment tax returns?	2b	Х	
	Note. If the sum of lines 1a and 2a is greater than 250, you may be required to <i>e-file</i> (see instructions)			
3a	Did the organization have unrelated business gross income of \$1,000 or more during the year?	3a		X
b	If "Yes," has it filed a Form 990-T for this year? If "No" to line 3b, provide an explanation in Schedule O	3b		
4a	At any time during the calendar year, did the organization have an interest in, or a signature or other authority over, a			
	financial account in a foreign country (such as a bank account, securities account, or other financial account)?	4a		X
b	If "Yes," enter the name of the foreign country: ►			
	See instructions for filing requirements for FinCEN Form 114, Report of Foreign Bank and Financial Accounts (FBAR).			
5a	Was the organization a party to a prohibited tax shelter transaction at any time during the tax year?	5a		X
	Did any taxable party notify the organization that it was or is a party to a prohibited tax shelter transaction?	5b		X
С	If "Yes" to line 5a or 5b, did the organization file Form 8886-T?	5c		<u> </u>
6a	Does the organization have annual gross receipts that are normally greater than \$100,000, and did the organization solicit			
	any contributions that were not tax deductible as charitable contributions?	6a		<u> </u>
b	If "Yes," did the organization include with every solicitation an express statement that such contributions or gifts			
	were not tax deductible?	6b		
7	Organizations that may receive deductible contributions under section 170(c). N/A			
а	Did the organization receive a payment in excess of \$75 made partly as a contribution and partly for goods and services provided to the payor?	7a		<u> </u>
	If "Yes," did the organization notify the donor of the value of the goods or services provided?	7b		──
С	Did the organization sell, exchange, or otherwise dispose of tangible personal property for which it was required	_		
	to file Form 8282?	7c		
	If "Yes," indicate the number of Forms 8282 filed during the year 7d	_		v
	Did the organization receive any funds, directly or indirectly, to pay premiums on a personal benefit contract?	7e		X X
t	Did the organization, during the year, pay premiums, directly or indirectly, on a personal benefit contract?	7f 7g	N/	<u> </u>
-	g If the organization received a contribution of qualified intellectual property, did the organization file Form 8899 as required?			<u> </u>
-	If the organization received a contribution of cars, boats, airplanes, or other vehicles, did the organization file a Form 1098-C?	7h	N/	Ē.
8	Sponsoring organizations maintaining donor advised funds. Did a donor advised fund maintained by the sponsoring organization have excess business holdings at any time during the year?	0		
•		8		
9	Sponsoring organizations maintaining donor advised funds.           Did the sponsoring organization make any taxable distributions under section 4966?         N/A	9a		
a b	Did the sponsoring organization make any taxable distributions under section 4966?       N/A         Did the sponsoring organization make a distribution to a donor, donor advisor, or related person?       N/A	9b		<u> </u>
10	Section 501(c)(7) organizations. Enter:	30		
	Initiation fees and capital contributions included on Part VIII, line 12			
b	Gross receipts, included on Form 990, Part VIII, line 12, for public use of club facilities <b>10b</b>			
11	Section 501(c)(12) organizations. Enter:			
	Gross income from members or shareholders N/A			
	Gross income from other sources (Do not net amounts due or paid to other sources against			
~	amounts due or received from them.)			
12a	Section 4947(a)(1) non-exempt charitable trusts. Is the organization filing Form 990 in lieu of Form 1041?	12a		
	If "Yes," enter the amount of tax-exempt interest received or accrued during the year			
13	Section 501(c)(29) qualified nonprofit health insurance issuers.			
а	Is the organization licensed to issue qualified health plans in more than one state? N/A	13a		
	Note. See the instructions for additional information the organization must report on Schedule O.			
b	Enter the amount of reserves the organization is required to maintain by the states in which the			
	organization is licensed to issue qualified health plans			
с	Enter the amount of reserves on hand			
14a	Did the organization receive any payments for indoor tanning services during the tax year?	14a		X
b	If "Yes," has it filed a Form 720 to report these payments? If "No," provide an explanation in Schedule O	14b		
15	Is the organization subject to the section 4960 tax on payment(s) of more than \$1,000,000 in remuneration or			
	excess parachute payment(s) during the year?	15		X
	If "Yes," see instructions and file Form 4720, Schedule N.			
16	Is the organization an educational institution subject to the section 4968 excise tax on net investment income?	16		X
	If "Yes," complete Form 4720, Schedule O.			

Form **990** (2018)

### AMERICAN COUNCIL OF ENGINEERING COMPANIES OF PENNSYLVANIA

Check if Schedule O contains a response or note to any line in this Part VI

X

Part VI Governance, Management, and Disclosure For each "Yes" response to lines 2 through 7b below, and for a "No" response to line 8a, 8b, or 10b below, describe the circumstances, processes, or changes in Schedule O. See instructions.

Sec	tion A. Governing Body and Management			
		_	Yes	No
1a	Enter the number of voting members of the governing body at the end of the tax year 1a1	-		
	If there are material differences in voting rights among members of the governing body, or if the governing			
	body delegated broad authority to an executive committee or similar committee, explain in Schedule O.			
b	Enter the number of voting members included in line 1a, above, who are independent 1b 19	-		
2	Did any officer, director, trustee, or key employee have a family relationship or a business relationship with any other			
	officer, director, trustee, or key employee?	2	X	
3	Did the organization delegate control over management duties customarily performed by or under the direct supervision			
	of officers, directors, or trustees, or key employees to a management company or other person?	3		X
4	Did the organization make any significant changes to its governing documents since the prior Form 990 was filed?	4		X
5	Did the organization become aware during the year of a significant diversion of the organization's assets?	5		X
6	Did the organization have members or stockholders?	6	X	
7a				
	more members of the governing body?	<u>7a</u>	X	
b				
	persons other than the governing body?	7b		X
8	Did the organization contemporaneously document the meetings held or written actions undertaken during the year by the following:		37	
a	The governing body?	<u>8a</u>	X	
b	Each committee with authority to act on behalf of the governing body?	8b	X	
9	Is there any officer, director, trustee, or key employee listed in Part VII, Section A, who cannot be reached at the			v
800	organization's mailing address? If "Yes." provide the names and addresses in Schedule O	9		X
Sec	tion B. Policies (This Section B requests information about policies not required by the Internal Revenue Code.)		N.	
10-	Did the exercite the level chapters branches or efflicted?	100	Yes	No X
	Did the organization have local chapters, branches, or affiliates?	10a		- 23
D		10b		
11a		11a	х	
b				
12a		12a	x	
b	Were officers, directors, or trustees, and key employees required to disclose annually interests that could give rise to conflicts?	12b	X	
c		12.0		
Ŭ	in Schedule O how this was done	12c	х	
13		13	X	
14	Did the organization have a written whistleblower policy? Did the organization have a written document retention and destruction policy?	14	X	
15	Did the process for determining compensation of the following persons include a review and approval by independent	14		
	persons, comparability data, and contemporaneous substantiation of the deliberation and decision?			
а	The organization's CEO, Executive Director, or top management official	15a		x
	Other officers or key employees of the organization	15b		x
-	If "Yes" to line 15a or 15b, describe the process in Schedule O (see instructions).			
16a	Did the organization invest in, contribute assets to, or participate in a joint venture or similar arrangement with a			
	taxable entity during the year?	16a		X
b	If "Yes," did the organization follow a written policy or procedure requiring the organization to evaluate its participation			
	in joint venture arrangements under applicable federal tax law, and take steps to safeguard the organization's			
	exempt status with respect to such arrangements?	16b		
Sec	tion C. Disclosure			
17	List the states with which a copy of this Form 990 is required to be filed <b>NONE</b>			
18	Section 6104 requires an organization to make its Forms 1023 (1024 or 1024-A if applicable), 990, and 990-T (Section 501(c)(3)-	s only)	availat	ole
	for public inspection. Indicate how you made these available. Check all that apply.			
	Own website Another's website X Upon request Other (explain in Schedule O)			
19	Describe in Schedule O whether (and if so, how) the organization made its governing documents, conflict of interest policy, and	financ	ial	
	statements available to the public during the tax year.			
20	State the name, address, and telephone number of the person who possesses the organization's books and records			
	LEEANN SHERMAN - 800-651-1946			
	800 NORTH THIRD STREET, SUITE 301, HARRISBURG, PA 17102			

Form 990 (2018)

Form 990 (		23-7293484	Page 7							
Part VII Compensation of Officers, Directors, Trustees, Key Employees, Highest Compensated										
Employees, and Independent Contractors										
	Check if Schedule O contains a response or note to any line in this Part VII									
Section A.	Officers, Directors, Trustees, Key Employees, and Highest Compensated Employees									
1a Complete this table for all persons required to be listed. Report compensation for the calendar year ending with or within the organization's tax year.										

• List all of the organization's current officers, directors, trustees (whether individuals or organizations), regardless of amount of compensation.

Enter -0- in columns (D), (E), and (F) if no compensation was paid.

• List all of the organization's current key employees, if any. See instructions for definition of "key employee."

AMERICAN COUNCIL OF ENGINEERING

• List the organization's five current highest compensated employees (other than an officer, director, trustee, or key employee) who received reportable compensation (Box 5 of Form W-2 and/or Box 7 of Form 1099-MISC) of more than \$100,000 from the organization and any related organizations.

• List all of the organization's **former** officers, key employees, and highest compensated employees who received more than \$100,000 of reportable compensation from the organization and any related organizations.

• List all of the organization's **former directors or trustees** that received, in the capacity as a former director or trustee of the organization, more than \$10,000 of reportable compensation from the organization and any related organizations.

List persons in the following order: individual trustees or directors; institutional trustees; officers; key employees; highest compensated employees; and former such persons.

Check this box if neither the organization nor any related organization compensated any current officer, director, or trustee.

(A)	(B)	(C)		(D)	(E)	(F)				
Name and Title	Average	Position (do not check more than one		Reportable	Reportable	Estimated				
	hours per	box	, unle	ss per	rson i	is both	n an	compensation	compensation	amount of
	week							from	from related	other
	(list any hours for	Individual trustee or director						the organization	organizations (W-2/1099-MISC)	compensation from the
	related	e or (	stee			nsated		(W-2/1099-MISC)	(112/1000/11100)	organization
	organizations	trust	al tru		oyee	ompe				and related
	below	vidual	Institutional trustee	er	Key employee	Highest com pensated employee	ner			organizations
	line)	Indi	Insti	Officer	Key	High	Former			
(1) PERRY SCHWEISS	1.00									
PRESIDENT		Х		Х				0.	0.	0.
(2) ERIC FRARY	1.00									
PRESIDENT ELECT		Х		X				0.	0.	0.
(3) TROY HOLLOWAY	1.00									
VICE PRESIDENT		Х		X				0.	0.	0.
(4) ERIC VEYDT	1.00									
TREASURER		Х		Х				0.	0.	0.
(5) ROSELINE BOUGHER	1.00									
SECRETARY		Х		X				0.	0.	0.
(6) JOESPH O'NEIL	1.00									
IMMEDIATE PAST PRESIDENT		Х						0.	0.	0.
(7) MICHAEL GIRMAN	1.00									
GOVERNMENT AFFAIRS CHAIR		Х						0.	0.	0.
(8) MICHAEL BOUGHER	1.00									
DIRECTOR		Х						0.	0.	0.
(9) YASSMIN GRAMIAN	1.00									
DIRECTOR		Х						0.	0.	0.
(10) MARGARET TALARICO	1.00									
DIRECTOR		Х						0.	0.	0.
(11) MARK MARKOSKY	1.00									
DIRECTOR		Х						0.	0.	0.
(12) MATTHEW MARQUARDT	1.00									
DIRECTOR		Х						0.	0.	0.
(13) JON LIVINGSTON	1.00									
DIRECTOR		Х						0.	0.	0.
(14) MATTHEW NATALE	1.00									
DIRECTOR		Х						0.	0.	0.
(15) SAMANTHA SAFARA	1.00									
DIRECTOR		Х						0.	0.	0.
(16) TODD MORRIS	1.00									
DIRECTOR		Х						0.	0.	0.
(17) SANDRA BASEHORE	1.00									
DIRECTOR		Х						0.	0.	0.

Form 990 (2018) COMPANIES									23-72	934	84	Page <b>8</b>
Part VII Section A. Officers, Directors, Trus	tees, Key Em	ploy	ees,	and	d Hig	ghe	st C	ompensated Employee	s (continued)			
(A) Name and title	(B) Average			(C Pos heck	<b>C)</b> itior	ı		<b>(D)</b> Reportable	<b>(E)</b> Reportable			(F) imated
	hours per week (list any hours for	box offi	, unle cer ar	ss per nd a d	rson i	is boti pr/trus	n an tee)	compensation from the organization	compensation from related organizations (W-2/1099-MISC		c comp fro	ount of other oensation om the
	related organizations below line)	Individual trustee or director	In stitutional trustee	Officer	Key employee	Highest compensated employee	Former	(W-2/1099-MISC)			and	nization related nizations
(18) ED REESE DIRECTOR	1.00	x						0.		0.		0.
(19) DEREK ROGERS	1.00	x						0.		0.		
DIRECTOR (20) LEEANN SHERMAN	40.00	A						0.		<u>.</u>		0.
EXECUTIVE DIRECTOR				X				123,647.		0.	8	8,844.
										_		
										_		
										_		
				L				100 647		_		044
1b Sub-total c Total from continuation sheets to Part VI	I, Section A							123,647.		<u>0.</u> 0.		8,844. 0.
d Total (add lines 1b and 1c)		<u></u>						123,647.		0.	8	8,844.
2 Total number of individuals (including but n compensation from the organization	ot limited to th	iose	liste	d ab	ove	e) wh	io re	eceived more than \$100,	000 of reportable			1
												Yes No
<b>3</b> Did the organization list any <b>former</b> officer,	-			•	•	•		•	. ,		3	x
<ul><li>line 1a? If "Yes," complete Schedule J for set</li><li>For any individual listed on line 1a, is the su</li></ul>										-	3	
and related organizations greater than \$150	),000? If "Yes,	" со	mple	ete S	Sche	edule	e J f	for such individual	-	[	4	X
5 Did any person listed on line 1a receive or a rendered to the organization? <i>If</i> "Yes." com											5	x
Section B. Independent Contractors				-						<u></u>		•
Complete this table for your five highest con the organization. Report compensation for the organization for	-	-								nsati	on fror	m
(A) Name and business	address	N	ONE	2				(B) Description of s	services	Co	(C) mpen:	
		111	<u>, , , , , , , , , , , , , , , , , , , </u>	_								
2 Total number of independent contractors (ir	ncluding but n	ot lir	nited	d to	thos	se lis	ted	above) who received m	ore than			

2	Total number of independent contractors (includin	g but	not limited to	those	listed	above)	who	received	more ti
	\$100,000 of compensation from the organization			0					

Form 990 (2018)

### AMERICAN COUNCIL OF ENGINEERING COMPANIES OF PENNSYLVANIA

	rt VII	Statement of Revenue		714 7 21		23-1295	9404 Page
		Check if Schedule O contains a response o	r note to any line	a in this Part VIII			
			Those to any line	(A) Total revenue	<b>(B)</b> Related or exempt function revenue	<b>(C)</b> Unrelated business revenue	(D) Revenue excluded from tax under sections 512 - 514
Contributions, Gifts, Grants and Other Similar Amounts	1 a b c d e f	Federated campaigns1aMembership dues1bFundraising events1cRelated organizations1dGovernment grants (contributions)1eAll other contributions, gifts, grants, and similar amounts not included above1f	47,065.				
ud (	g	Noncash contributions included in lines 1a-1f: \$		47,065.			
		MEMBERSHIP DUES	Business Code 900099	429,458.	429,458.		
Program Service Revenue	b	MEETING REVENUE	900099	233,978.	233,978.		
enu v	С						
Jev Sev	d						
rog F	е						
ר	•	All other program service revenue		662 426			
		Total. Add lines 2a-2f		663,436.			
	3	Investment income (including dividends, interes other similar amounts)		4,655.			4,655
	4	Income from investment of tax-exempt bond pro		±,055.			±,055
	5	Royalties		1,600.			1,600
	Ũ	(i) Real	(ii) Personal		-		
	6 a b	Gross rents					
	с с	Rental income or (loss)					
		Gross amount from sales of (i) Securities	(ii) Other				
	7 a	assets other than inventory					
		Less: cost or other basis and sales expenses	9,874.				
		Gain or (loss)	-9,874.				
		Net gain or (loss)	►	-9,874.			-9,874
Other Revenue	8 a	Gross income from fundraising events (not including $47,065$ of contributions reported on line 1c). See					
л В		Part IV, line 18 a	50,230.				
Ξţμ		Less: direct expenses b	62,360.				
5		Net income or (loss) from fundraising events	►	-12,130.			-12,130
	9 a	Gross income from gaming activities. See					
		Part IV, line 19 a					
		Less: direct expenses b					
		Net income or (loss) from gaming activities	▶				
		Gross sales of inventory, less returns and allowances <b>a</b> Less: cost of goods sold <b>b</b>					
		Net income or (loss) from sales of inventory					
ŀ	<u> </u>		Business Code				
ŀ	11 a		900099	785.			785
	b						
	c						
	d	All other revenue					
		Total. Add lines 11a-11d	▶	785.			
	12	Total revenue. See instructions		695,537.	663,436.	0.	-14,964.

#### AMERICAN COUNCIL OF ENGINEERING COMPANIES OF PENNSYLVANIA

		F PENNSYLVAN		23-7	293484 Page 10
Sect	on 501(c)(3) and 501(c)(4) organizations must comp				
	Check if Schedule O contains a respon	se or note to any line in (A)	this Part IX	(C)	
	not include amounts reported on lines 6b, 8b, 9b, and 10b of Part VIII.	Total expenses	Program service expenses	Management and general expenses	Fundraising expenses
1	Grants and other assistance to domestic organizations				
	and domestic governments. See Part IV, line 21				
2	Grants and other assistance to domestic	10 500			
	individuals. See Part IV, line 22	12,500.			
3	Grants and other assistance to foreign				
	organizations, foreign governments, and foreign				
	individuals. See Part IV, lines 15 and 16				
4	Benefits paid to or for members				
5	Compensation of current officers, directors,	136,431.			
6	trustees, and key employees	10,401.			
6	Compensation not included above, to disqualified persons (as defined under section 4958(f)(1)) and				
	persons described in section 4958(c)(3)(B)				
7	Other salaries and wages	70,708.			
8	Pension plan accruals and contributions (include				
Ŭ	section 401(k) and 403(b) employer contributions)	3,536.			
9	Other employee benefits	4,566.			
10	Payroll taxes	16,641.			
11	Fees for services (non-employees):				
а	Management				
b	Legal	20,776.			
с	Accounting	38,841.			
d	Lobbying	1,841.			
е	Professional fundraising services. See Part IV, line 17				
f	Investment management fees	125.			
g	Other. (If line 11g amount exceeds 10% of line 25,				
	column (A) amount, list line 11g expenses on Sch 0.)	60,593.			
12	Advertising and promotion	04 825			
13	Office expenses	24,735.			
14	Information technology	6,886.			
15	Royalties	52,120.			
16		21,675.			
17	Travel Payments of travel or entertainment expenses	21,073.			
18	for any federal, state, or local public officials				
19	Conferences, conventions, and meetings	37,749.			
20	Interest				
21	Payments to affiliates				
22	Depreciation, depletion, and amortization	4,303.			
23	Insurance	2,072.			
24	Other expenses. Itemize expenses not covered above. (List miscellaneous expenses in line 24e. If line 24e amount exceeds 10% of line 25, column (A) amount, list line 24e expenses on Schedule 0.)				
а	MEETING EXPENSE	108,039.			
b	DUES / SUBSCRIPTIONS	16,883.			
С	PROFESSIONAL DEVELOPMEN	2,538.			
d					
е	All other expenses				
25	Total functional expenses. Add lines 1 through 24e	643,558.			
26	Joint costs. Complete this line only if the organization				
	reported in column (B) joint costs from a combined				

educational campaign and fundraising solicitation. Check here if following SOP 98-2 (ASC 958-720)

Form 990 (2018)

832011 12-31-18

		Check if Schedule O contains a response or note	e to any line in	this Part X			
					<b>(A)</b> Beginning of year		<b>(B)</b> End of year
	1	Cash - non-interest-bearing			46,677.	1	90,369
	2	Savings and temporary cash investments			59,151.	2	0
	3	Pledges and grants receivable, net				3	
	4	Accounts receivable, net			4	1,200	
	5	Loans and other receivables from current and for	rmer officers, d	irectors,			
		trustees, key employees, and highest compensation	ted employees	. Complete			
		Part II of Schedule L				5	
	6	Loans and other receivables from other disqualif	ied persons (as	defined under			
		section 4958(f)(1)), persons described in section					
s		employers and sponsoring organizations of secti					
		employees' beneficiary organizations (see instr).		6			
Assets	7	Notes and loans receivable, net		[		7	
As	8	Inventories for sale or use				8	
	9	<b>D</b>			0.	9	10,242
	10a	Land, buildings, and equipment: cost or other					
		basis. Complete Part VI of Schedule D	10a	21,991.			
	b	Less: accumulated depreciation		13,034.	13,098.	10c	8,957
	11	Investments - publicly traded securities			117,880.	11	126,544
	12	Investments - other securities. See Part IV, line 1				12	•
	13	Investments - program-related. See Part IV, line 1				13	
	14	Intangible assets		14			
	15	Other assets. See Part IV, line 11			15		
	16	Total assets. Add lines 1 through 15 (must equa			236,806.	16	237,312
	17	Accounts payable and accrued expenses			124,409.	17	30,620
	18	Grants payable			,	18	
	19	Deferred revenue		0.	19	8,980	
	20	Tax-exempt bond liabilities			20		
	21	Escrow or custodial account liability. Complete F			21		
~	22	Loans and other payables to current and former					
LIADIIITIES		key employees, highest compensated employees					
		Complete Part II of Schedule L				22	
LIa	23	Secured mortgages and notes payable to unrela				23	
	24	Unsecured notes and loans payable to unrelated				24	
	25	Other liabilities (including federal income tax, pay					
		parties, and other liabilities not included on lines					
		Schedule D	, ,		0.	25	28,908
	26	To be U.S. B. B. M. S. A. del Davis 47 Alexandre OF			124,409.	26	68,508
		Organizations that follow SFAS 117 (ASC 958)			•		•
<i>"</i>		complete lines 27 through 29, and lines 33 and					
čě	27	Unrestricted net assets			89,639.	27	143,283
lan	28	Temporarily restricted net assets			22,758.	28	25,521
ñ	29	<b>B</b>			•	29	•
nua		Organizations that do not follow SFAS 117 (AS					
Net Assets or Fund Balances		and complete lines 30 through 34.					
0	30	Capital stock or trust principal, or current funds				30	
see	31	Paid-in or capital surplus, or land, building, or eq				31	
ž	32	Retained earnings, endowment, accumulated inc		Г		32	
S	33	Total net assets or fund balances			112,397.	33	168,804
	33 34				236,806.	34	237,312
	0-1	יטנמי המטוווניפי מיוט דופנ מספנט/זעווע טמומווניפט			200,0001	U <b>1</b>	Form <b>990</b> (20 <sup>-</sup>

#### AMERICAN COUNCIL OF ENGINEERING COMPANIES OF PENNSYLVANIA

23-7293484 Page 11

Form 990 (2018)
Part X Balance Sheet

	AMERICAN COUNCIL OF ENGINEERING				
Form	1 990 (2018) COMPANIES OF PENNSYLVANIA	23-729	3484	Pag	<sub>ge</sub> 12
Pa	rt XI Reconciliation of Net Assets				
	Check if Schedule O contains a response or note to any line in this Part XI	<u></u>			
1	Total revenue (must equal Part VIII, column (A), line 12)	1		5,5:	
2	Total expenses (must equal Part IX, column (A), line 25)	2		3,5!	
3	Revenue less expenses. Subtract line 2 from line 1	3			<u>79.</u>
4	Net assets or fund balances at beginning of year (must equal Part X, line 33, column (A))	4		<u> </u>	97.
5	Net unrealized gains (losses) on investments	5	4	1,42	28.
6	Donated services and use of facilities	6			
7	Investment expenses	7			
8	Prior period adjustments	8			
9	Other changes in net assets or fund balances (explain in Schedule O)	9			0.
10	Net assets or fund balances at end of year. Combine lines 3 through 9 (must equal Part X, line 33,				
	column (B))	10	168	3,80	04.
Pa	rt XII Financial Statements and Reporting				
	Check if Schedule O contains a response or note to any line in this Part XII				
				Yes	No
1	Accounting method used to prepare the Form 990: Cash X Accrual Other				
	If the organization changed its method of accounting from a prior year or checked "Other," explain in Schedule	Ο.			
2a			2a	X	
	If "Yes," check a box below to indicate whether the financial statements for the year were compiled or reviewed	l on a			
	separate basis, consolidated basis, or both:				
	X Separate basis Consolidated basis Both consolidated and separate basis				
b	Were the organization's financial statements audited by an independent accountant?		2b	_	X
	If "Yes," check a box below to indicate whether the financial statements for the year were audited on a separat	e basis,			
	consolidated basis, or both:				
	Separate basis Consolidated basis Both consolidated and separate basis				
с	If "Yes" to line 2a or 2b, does the organization have a committee that assumes responsibility for oversight of the				v
	review, or compilation of its financial statements and selection of an independent accountant?		2c		X
•	If the organization changed either its oversight process or selection process during the tax year, explain in Sch				
за	As a result of a federal award, was the organization required to undergo an audit or audits as set forth in the Sin	-			х
F	Act and OMB Circular A-133?		3a		
a	If "Yes," did the organization undergo the required audit or audits? If the organization did not undergo the required audit or audits? If the organization did not undergo the required audit or audits?	reu audit	26		
	or audits, explain why in Schedule O and describe any steps taken to undergo such audits		<b>3b</b>	990 /	(2018)
			FORM	000(	(۲۵۱۵)

SCHEDULE C	Po	Political Campaign and Lobbying Activities						
(Form 990 or 990-EZ)		anizations Exempt From Incom		-	77	2018		
	-	if the organization is described						
Department of the Treasury Internal Revenue Service						Open to Public     Inspection		
Internal Revenue Service If the organization answ • Section 501(c)(3) org • Section 501(c) (other • Section 527 organization If the organization answ • Section 501(c)(3) org • Section 501(c)(3) org If the organization answ Tax) (see separate instr • Section 501(c)(4), (5) Name of organization	wered "Yes," on panizations: Comp r than section 50 ations: Complete wered "Yes," on panizations that h wered "Yes," on ructions), then , or (6) organizat AMERICA COMPANI	<b>So to www.irs.gov/Form990 for</b> <b>Form 990, Part IV, line 3, or Fo</b> plete Parts I-A and B. Do not con plete Parts I-A and B. Do not con plete Part I-A only. <b>Form 990, Part IV, line 4, or Fo</b> have filed Form 5768 (election und have NOT filed Form 5768 (election <b>Form 990, Part IV, line 5 (Proxy</b> <b>ions:</b> Complete Part III. N COUNCIL OF ENGI ES OF PENNSYLVANI <b>anization is exempt unde</b>	rm 990-EZ, Part V, line nplete Part I-C. Parts I-A and C below. D rm 990-EZ, Part VI, line der section 501(h)): Com on under section 501(h)): 7 Tax) (see separate ins NEERING	46 (Political Camp to not complete Part e 47 (Lobbying Acti nplete Part II-A. Do n : Complete Part II-B. structions) or Form	t I-B. vities), not com Do no 990-E Emplo	then plete Part II-B. t complete Part II-A. <b>Z</b> , Part V, line 35c (Proxy pyer identification number 23 – 7293484		
<ul><li>2 Political campaign</li><li>3 Volunteer hours for</li></ul>	activity expendit political campai	gn activities						
		anization is exempt unde			<b>.</b> .			
	•	incurred by the organization unde	er section 4955		. 🏲 \$			
		incurred by organization manager						
4a Was a correction m		n 4955 tax, did it file Form 4720 f						
<b>b</b> If "Yes," describe in								
		anization is exempt unde	r section 501(c), e	xcept section 5	501(c)	(3).		
1 Enter the amount d	irectly expended	by the filing organization for sec	tion 527 exempt functio	n activities	▶\$	· ·		
	• •	ization's funds contributed to oth						
exempt function ac	tivities				▶\$			
3 Total exempt functi		. Add lines 1 and 2. Enter here an						
line 17b					▶\$			
5 Enter the names, and made payments. For contributions received	ddresses and en or each organiza ved that were pro	<b>1120-POL</b> for this year? poloyer identification number (EIN tion listed, enter the amount paid pomptly and directly delivered to a additional space is needed, provide	from the filing organizat separate political organ	cal organizations to tion's funds. Also en ization, such as a se	which ter the	the filing organization amount of political		
(a) Name	3	<b>(b)</b> Address	(c) EIN	(d) Amount paid f filing organizatio funds. If none, ente	n's	(e) Amount of political contributions received and promptly and directly delivered to a separate political organization. If none, enter -0		
PA CONSULTING		HARRISBURG, PA 17102	83-3423930		0.	28,739.		

Schedule C (Form 990 or 990-EZ) 2018 CC Part II-A Complete if the organ	MPANIES O	F PENNSYLVAN	VIA		7293484 Page 2
section 501(h)).		npt under section		a Form 5708 (en	
A Check    if the filing organization	belongs to an affi	liated group (and list in	Part IV each affiliated	group member's nam	e, address, EIN,
expenses, and share o	f excess lobbying (	expenditures).			
B Check      if the filing organization	h checked box A a	nd "limited control" pro	visions apply.		<u>.</u>
	on Lobbying Expe res" means amou	nditures ints paid or incurred.)		<b>(a)</b> Filing organization's totals	<b>(b)</b> Affiliated group totals
<b>1a</b> Total lobbying expenditures to influence	ce public opinion (	grass roots lobbying)			
<b>b</b> Total lobbying expenditures to influence	ce a legislative boo	dy (direct lobbying)			
c Total lobbying expenditures (add lines	1a and 1b)				
d Other exempt purpose expenditures					
e Total exempt purpose expenditures (a	dd lines 1c and 1d	)			
f Lobbying nontaxable amount. Enter th	e amount from the	e following table in both	i columns.		
If the amount on line 1e, column (a) or (b	ount is:				
Not over \$500,000	20% of	the amount on line 1e.			
Over \$500,000 but not over \$1,000,00	0 \$100,00	00 plus 15% of the exce	ess over \$500,000.		
Over \$1,000,000 but not over \$1,500,	000 \$175,00	00 plus 10% of the exce	ess over \$1,000,000.		
Over \$1,500,000 but not over \$17,000	,000 \$225,00	00 plus 5% of the exces	s over \$1,500,000.		
Over \$17,000,000					
g Grassroots nontaxable amount (enter	25% of line 1f)				
h Subtract line 1g from line 1a. If zero or	less, enter -0-				
i Subtract line 1f from line 1c. If zero or	less, enter -0				
j If there is an amount other than zero o	n either line 1h or	line 1i, did the organiza	tion file Form 4720		
reporting section 4911 tax for this yea	r?				Yes No
(Some organizations that	made a section 5	eraging Period Under 01(h) election do not h ate instructions for lin	nave to complete all o	f the five columns b	elow.
	Lobbying Expe	nditures During 4-Yea	r Averaging Period		
Calendar year (or fiscal year beginning in)	<b>(a)</b> 2015	<b>(b)</b> 2016	<b>(c)</b> 2017	<b>(d)</b> 2018	<b>(e)</b> Total
2a Lobbying nontaxable amount					
b Lobbying ceiling amount (150% of line 2a, column(e))					
c Total lobbying expenditures					
d Grassroots nontaxable amount					
e Grassroots ceiling amount (150% of line 2d, column (e))					
f Grassroots lobbying expenditures					

Schedule C (Form 990 or 990-EZ) 2018

#### Schedule C (Form 990 or 990-EZ) 2018 COMPANIES OF PENNSYLVANIA Part II-B Complete if the organization is exempt under section 501(c)(3) and has NOT filed Form 5768

#### (election under section 501(h)).

For e	ach "Yes," response on lines 1a through 1i below, provide in Part IV a detailed description	(a	)	(k	b)
of the	e lobbying activity.	Yes	No	Amo	ount
1	During the year, did the filing organization attempt to influence foreign, national, state, or				
	local legislation, including any attempt to influence public opinion on a legislative matter				
	or referendum, through the use of:				
	Volunteers?				
b	Paid staff or management (include compensation in expenses reported on lines 1c through 1i)?				
С	Media advertisements?				
	Mailings to members, legislators, or the public?				
	Publications, or published or broadcast statements?				
f	Grants to other organizations for lobbying purposes?				
g	Direct contact with legislators, their staffs, government officials, or a legislative body?				
h i	Rallies, demonstrations, seminars, conventions, speeches, lectures, or any similar means?         Other activities?				
j	Total. Add lines 1c through 1i				
2a	Did the activities in line 1 cause the organization to be not described in section 501(c)(3)?				
	If "Yes," enter the amount of any tax incurred under section 4912				
	If "Yes," enter the amount of any tax incurred by organization managers under section 4912				
	If the filing organization incurred a section 4912 tax, did it file Form 4720 for this year?				
Par	t III-A Complete if the organization is exempt under section 501(c)(4), section	n 501(c)(5	), or sec	tion	
	501(c)(6).				
				Yes	No
1	Were substantially all (90% or more) dues received nondeductible by members?		1		X
2	Did the organization make only in-house lobbying expenditures of \$2,000 or less?		2		X
_3	Did the organization agree to carry over lobbying and political campaign activity expenditures from th			- •	X
Par	t III-B Complete if the organization is exempt under section 501(c)(4), section				<b>•</b> •
	501(c)(6) and if either (a) BOTH Part III-A, lines 1 and 2, are answered ' answered "Yes."	'No," OR	(b) Part	III-A, line	e 3, IS
1	Dues, assessments and similar amounts from members		1	429	9,458.
2	Section 162(e) nondeductible lobbying and political expenditures (do not include amounts of politic				
	expenses for which the section 527(f) tax was paid).				
а	Current year		2a	26	5,792.
b	Carryover from last year				-
с	Total			26	5,792.
3				39	9,725.
4	If notices were sent and the amount on line 2c exceeds the amount on line 3, what portion of the exc				-
	does the organization agree to carryover to the reasonable estimate of nondeductible lobbying and po				
	expenditure next year?		4		
5	Taxable amount of lobbying and political expenditures (see instructions)			-12	2,933.
Par					•
Prov	de the descriptions required for Part I-A, line 1; Part I-B, line 4; Part I-C, line 5; Part II-A (affiliated group	list); Part II-/	A, lines 1 ar	nd 2 (see	
	ictions); and Part II-B, line 1. Also, complete this part for any additional information.	<i>,.</i>			
	RT I-C CONTINUATION FOR INCOMPLETE NAME/ADDRESS INFO	RMATIC	N:		

#### PA CONSULTING ENGINEERS PAC

#### 800 NORTH THIRD STREET, SUITE 301 HARRISBURG, PA 17102

SC		Supplement	al Financial Statements		OMB No. 1545-0047				
	n 990)		2018						
Depart	ment of the Treasury		, 11a, 11b, 11c, 11d, 11e, 11f, 12a, or 12b. Attach to Form 990.		Open to Public				
Interna	Revenue Service	on.	Inspection						
Nam	e of the organizatior	AMERICAN COUNCIL O COMPANIES OF PENNS		Emp	bloyer identification number 23-7293484				
Par	Part I Organizations Maintaining Donor Advised Funds or Other Similar Funds or Accounts. Com								
	organization	answered "Yes" on Form 990, Part IV, lin	e 6.		·				
			(a) Donor advised funds	<b>(b)</b> Fun	ds and other accounts				
1		of year							
2		contributions to (during year)							
3		grants from (during year)							
4 5		end of year	L I I I I I I I I I I I I I I I I I I I	funds					
U	•		exclusive legal control?		Yes No				
6			dvisors in writing that grant funds can be use						
	for charitable purpos	ses and not for the benefit of the donor o	r donor advisor, or for any other purpose cor	nferring					
	impermissible privat								
Par		· · · · · · · · · · · · · · · · · · ·	ganization answered "Yes" on Form 990, Par	t IV, line 7.					
1		rvation easements held by the organization							
	Preservation of	of land for public use (e.g., recreation or e	education) Preservation of a histori						
	Preservation of								
2		• •	ied conservation contribution in the form of a	a conservat	tion easement on the last				
	day of the tax year.	ç ç .			Held at the End of the Tax Year				
а	Total number of con	servation easements		2a					
b									
С			ucture included in (a)	2c					
d			after 7/25/06, and not on a historic structure						
2			eased, extinguished, or terminated by the or	2d	duving the tax				
3	vear	liton easements modified, transferred, rei	eased, extinguished, or terminated by the or	ganization	during the tax				
4		 here property subject to conservation eas	sement is located						
5			iodic monitoring, inspection, handling of						
	violations, and enfor	cement of the conservation easements it	holds?		Yes No				
6	Staff and volunteer h	nours devoted to monitoring, inspecting,	handling of violations, and enforcing conserv	ation ease	ments during the year				
_	►	<del>.</del>							
7		s incurred in monitoring, inspecting, hand	lling of violations, and enforcing conservation	n easement	s during the year				
8	►\$	tion easement reported on line 2(d) abov	e satisfy the requirements of section 170(h)(4	1)(B)(i)					
U	and section 170(h)(4				Yes No				
9		,, ,, ,	on easements in its revenue and expense sta						
	include, if applicable	e, the text of the footnote to the organizat	tion's financial statements that describes the	organizatio	on's accounting for				
Des	conservation easem	ents.							
Par		-	Art, Historical Treasures, or Othe	er Similar	r Assets.				
10		he organization answered "Yes" on Form		t and halon					
Ia			SC 958), not to report in its revenue statemen nibition, education, or research in furtherance						
		ote to its financial statements that descri							
b			C 958), to report in its revenue statement an	d balance s	sheet works of art, historical				
	-		ducation, or research in furtherance of public						
	relating to these iten								
					\$				
-	.,				\$				
2			asures, or other similar assets for financial ga	aın, provide	•				
~	-	ts required to be reported under SFAS 1	16 (ASC 958) relating to these items:		\$				
a b									
		luction Act Notice, see the Instructions							

LHA For Paperwork Reduction Act Notice, see the Instructions for Form 990.

		N COUNCIL C		RING		00 5		•
		ES OF PENNS			<u> </u>		293484	
Par	t III Organizations Maintaining C							
3	Using the organization's acquisition, accession (check all that apply):	on, and other records	s, check any of the	following that	are a signif	icant use of its	collection it	ems
а	Public exhibition	d	Loan or exc	hange progra	ms			
b	Scholarly research	e						
c	Preservation for future generations	-						
4	Provide a description of the organization's co	llections and explain	how they further th	ne organizatior	n's exempt	purpose in Par	t XIII.	
5	During the year, did the organization solicit o						,	
-	to be sold to raise funds rather than to be ma					_	Yes	No
Par	t IV Escrow and Custodial Arrange							
	reported an amount on Form 990, Par						1110 0, 01	
1a	Is the organization an agent, trustee, custodi	an or other intermed						
	on Form 990, Part X?					L	Yes	No No
b	If "Yes," explain the arrangement in Part XIII	and complete the fol	lowing table:					
							Amount	
с	Beginning balance					1c		
d	Additions during the year					1d		
е	Distributions during the year					1e		
f	Ending balance					1f		
2a	Did the organization include an amount on Fe	orm 990, Part X, line	21, for escrow or c	ustodial accou	nt liability?	·L	Yes	No
b	If "Yes," explain the arrangement in Part XIII.							
Par	t V Endowment Funds. Complete i	f the organization an	swered "Yes" on Fo	orm 990, Part I	V, line 10.			
		(a) Current year	(b) Prior year	(c) Two years	s back (d)	Three years back	: <b>(e)</b> Four y	ears back
1a	Beginning of year balance							
b	Contributions							
с	Net investment earnings, gains, and losses							
d	Grants or scholarships							
е	Other expenditures for facilities							
	and programs							
f	Administrative expenses							
g	End of year balance							
2	Provide the estimated percentage of the curr	ent year end balance	e (line 1g, column (a	)) held as:				
а	Board designated or quasi-endowment		%					
b	Permanent endowment	%						
с	Temporarily restricted endowment	%						
	The percentages on lines 2a, 2b, and 2c show	uld equal 100%.						
3a	Are there endowment funds not in the posse		tion that are held a	nd administere	ed for the o	rganization		
	by:	Ū.				0	Y	es No
	(i) unrelated organizations						3a(i)	
	(ii) related organizations							
b	If "Yes" on line 3a(ii), are the related organiza	tions listed as require	ed on Schedule R?				3b	
4	Describe in Part XIII the intended uses of the							
Par	t VI Land, Buildings, and Equipm							
	Complete if the organization answered	d "Yes" on Form 990	, Part IV, line 11a. S	See Form 990,	Part X, line	e 10.		
	Description of property	(a) Cost or o basis (investn	ther (b) Cos	t or other (other)	(c) Accu	imulated ciation	(d) Book	value
1a	Land							
	Buildings							
	Leasehold improvements							
	Equipment		2	1,991.	1	3,034.	8	,957.
				-, - ,	<b>⊥</b>	-,		,
-			V	(0-)		<b></b>	Q	,957.
TULA	. Add lines 1a through 1e. (Column (d) must e	<u>qual Form 990, Part</u> /	<u>, column (B), line 1</u>	00.)			0 0 D (Farm (	-

Schedule D (Form 990) 2018

AMERICAN	COUN	ICIL	OF	ENGINEERING
COMPANIES	OF	PENN	ISYI	JVANIA

#### Schedule D (Form 990) 2018 Part VII Investments - Other Securities. Complete if the organization answered "Yes" on Form 990, Part IV, line 11b. See Form 990, Part X, line 12. (a) Description of security or category (including name of security) (b) Book value (c) Method of valuation: Cost or end-of-year market value (1) Financial derivatives (2) Closely-held equity interests ..... (3) Other (A) (B) (C) (D) (E) (F) (G) (H) Total. (Col. (b) must equal Form 990, Part X, col. (B) line 12.) Part VIII Investments - Program Related. Complete if the organization answered "Yes" on Form 990, Part IV, line 11c. See Form 990, Part X, line 13. (a) Description of investment (b) Book value (c) Method of valuation: Cost or end-of-year market value (1) (2) (3) (4) (5) (6) (7) (8) (9) Total. (Col. (b) must equal Form 990, Part X, col. (B) line 13.) Part IX Other Assets. Complete if the organization answered "Yes" on Form 990, Part IV, line 11d. See Form 990, Part X, line 15. (a) Description (b) Book value (1) (2) (3) (4) (5) (6) (7) (8) (9) Total. (Column (b) must equal Form 990. Part X. col. (B) line 15.) ► Part X Other Liabilities. Complete if the organization answered "Yes" on Form 990, Part IV, line 11e or 11f. See Form 990, Part X, line 25. (a) Description of liability (b) Book value 1. (1) Federal income taxes DUES PAYABLE 25,049 (2) CAPITAL LEASE OBLIGATION 3,859. (3) (4) (5) (6) (7) (8) (9) 28,908. ► Total. (Column (b) must equal Form 990, Part X, col. (B) line 25.)

2. Liability for uncertain tax positions. In Part XIII, provide the text of the footnote to the organization's financial statements that reports the organization's liability for uncertain tax positions under FIN 48 (ASC 740). Check here if the text of the footnote has been provided in Part XIII

	AMERICAN COUNCIL OF ENGINEERING				
Sche	dule D (Form 990) 2018 COMPANIES OF PENNSYLVANIA			293484	Page 4
Par	rt XI Reconciliation of Revenue per Audited Financial Statements With Revenue	ber Ret	urn.		
	Complete if the organization answered "Yes" on Form 990, Part IV, line 12a.				
1	Total revenue, gains, and other support per audited financial statements	L	1	762,	200.
2	Amounts included on line 1 but not on Form 990, Part VIII, line 12:				
а	Net unrealized gains (losses) on investments 2a 4,	428.			
b	Donated services and use of facilities 2b				
с					
d	Other (Describe in Part XIII.) 2d 62,	360.			
е	Add lines <b>2a</b> through <b>2d</b>		2e	66,	<u>,788.</u>
3	Subtract line 2e from line 1		3	695,	,412.
4	Amounts included on Form 990, Part VIII, line 12, but not on line 1:				
а	Investment expenses not included on Form 990, Part VIII, line 7b 4a	125.			
b	Other (Describe in Part XIII.) 4b				
с	Add lines 4a and 4b	L	4c		125.
5	Total revenue. Add lines 3 and 4c. (This must equal Form 990, Part I. line 12.)		5		,537.
Pa	rt XII Reconciliation of Expenses per Audited Financial Statements With Expenses	s per R	eturn	•	
	Complete if the organization answered "Yes" on Form 990, Part IV, line 12a.				
1	Total expenses and losses per audited financial statements	L	1	705,	,793.
2	Amounts included on line 1 but not on Form 990, Part IX, line 25:				
а	Donated services and use of facilities 2a				
b	Prior year adjustments 2b				
с	Other losses 2c				
d	Other (Describe in Part XIII.) 2d 62,	360.			
е	Add lines 2a through 2d	L	2e	62,	<u>,360.</u>
3	Subtract line 2e from line 1		3	643,	433.
4	Amounts included on Form 990, Part IX, line 25, but not on line 1:				
а	Investment expenses not included on Form 990, Part VIII, line 7b	125.			
b	Other (Describe in Part XIII.)				
с	Add lines 4a and 4b	L	4c		125.
5	Total expenses. Add lines 3 and 4c. (This must equal Form 990. Part I. line 18.)		5	643	,558.
Pa	rt XIII Supplemental Information.				

Provide the descriptions required for Part II, lines 3, 5, and 9; Part III, lines 1a and 4; Part IV, lines 1b and 2b; Part V, line 4; Part X, line 2; Part XI, lines 2d and 4b; and Part XII, lines 2d and 4b. Also complete this part to provide any additional information.

#### PART X, LINE 2:

ACCOUNTING PRINCIPLES GENERALLY ACCEPTED IN THE UNITED STATES OF AMERICA
REQUIRE MANAGEMENT TO EVALUATE TAX POSITIONS TAKEN BY THE COUNCIL,
INCLUDING WHETHER THE ENTITY IS EXEMPT FROM INCOME TAXES. MANAGEMENT
EVALUATED THE TAX POSITIONS TAKEN AND CONCLUDED THAT THE COUNCIL HAS TAKEN
NO UNCERTAIN TAX POSITIONS THAT REQUIRE RECOGNITION OR DISCLOSURE IN THE
FINANCIAL STATEMENTS. THEREFORE, NO PROVISION OR LIABILITY FOR INCOME
TAXES HAS BEEN INCLUDED IN THE FINANCIAL STATEMENTS. WITH FEW EXCEPTIONS,
THE COUNCIL IS NO LONGER SUBJECT TO INCOME TAX EXAMINATIONS BY THE U.S.
FEDERAL, STATE, OR LOCAL TAX AUTHORITIES FOR YEARS BEFORE MAY 31, 2016.
induction in the second in the

AMERICAN COUNCIL OF ENGINEERING	00 5000404
Schedule D (Form 990) 2018         COMPANIES OF PENNSYLVANIA           Part XIII         Supplemental Information (continued)	23-7293484 Page 5
Continued)	
FUNDRAISING EXPENSES	62,360.
PART XII, LINE 2D - OTHER ADJUSTMENTS:	
FUNDRAISING EXPENSES	62,360.

SCHEDULE G	Suppleme	ntal Information Regard	ding Fundra	aising or Gaming	Activities	OMB No. 1545-0047		
(Form 990 or 990-EZ)	or 990-EZ) Complete if the organization answered "Yes" on Form 990, Part IV, line 17, 18, or 19, or if the organization entered more than \$15,000 on Form 990-EZ, line 6a.							
Department of the Treasury	κ.	Attach to Forn				Open to Public Inspection		
Name of the organization		<u>to www.irs.gov/Form990 for</u> N COUNCIL OF ENG				r identification number		
name er me organization		ES OF PENNSYLVAN		NG		93484		
Part I Fundrais		Complete if the organization a		s" on Form 990, Part I				
	complete this part			· · · · · · · · · · · · · · · · · · ·				
	-	ed funds through any of the fol	-		-			
a Mail solicitat	ions email solicitations			on-government grants				
<b>b</b> Internet and <b>c</b> Phone solicit			pecial fundraisi	overnment grants sing events				
d In-person sol		<b>3</b> 9						
2 a Did the organizatio	n have a written o	r oral agreement with any indiv	ridual (including	ng officers, directors, t	rustees, or			
• • •		art VII) or entity in connection w	-	-		Yes No		
b If "Yes," list the 10 compensated at le	•	viduals or entities (fundraisers) p	oursuant to ag	greements under whicl	h the fundraiser is t	to be		
	ast \$5,000 by the	organization.						
(i) Name and address	s of individual		(iii) Die fundraise	id ser (iv) Gross receip	ts to (or retained	by) [ (VI) Amount paid		
or entity (fund		(ii) Activity	have custo or control contributio	from activity	fundraiser listed in col.	organization		
					listed in col.			
			Yes N	No	, 			
Total								
3 List all states in whi or licensing.	ch the organizatio	n is registered or licensed to so	olicit contributi	ions or has been notif	ied it is exempt fro	m registration		

LHA For Paperwork Reduction Act Notice, see the Instructions for Form 990 or 990-EZ.

Schedule G (Form 990 or 990-EZ) 2018

#### AMERICAN COUNCIL OF ENGINEERING Schedule G (Form 990 or 990 EZ) 2018 COMPANIES OF PENNSYLVANIA

23-7293484 Page 2

Part II Fundraising Events. Complete if the organization answered "Yes" on Form 990, Part IV, line 18, or reported more than \$15,000

		of fundraising event contributions and gro	oss income on Form 990	0-EZ, lines 1 and 6b. List e	events with gross receip	ots greater than \$5,000.
			(a) Event #1	(b) Event #2	(c) Other events	(d) Total events
				DIAMOND	NONE	(add col. (a) through
			GOLF OUTING	AWARDS		col. (c))
_			(event type)	(event type)	(total number)	coi. <b>(c)</b> )
Revenue	1	Gross receipts	26,600.	70,695.		97,295
	2	Less: Contributions	17,005.	30,060.		47,065
	3	Gross income (line 1 minus line 2)	9,595.	40,635.		50,230
	4	Cash prizes				
	5	Noncash prizes				
<b>Direct Expenses</b>	6	Rent/facility costs	3,432.	10,445.		13,877
ect Ex	7	Food and beverages	4,378.	32,604.		36,982
Ē	8	Entertainment				
	9	Other direct expenses		7,468.		11,501
	10	Direct expense summary. Add lines 4 through	n 9 in column (d)		►	62,360
		Net income summary. Subtract line 10 from li				-12,130
<b>°</b> a	rt I	<b>II</b> Gaming. Complete if the organization \$\$15,000 on Form 990-EZ, line 6a.	answered "Yes" on Forr	n 990, Part IV, line 19, or i	reported more than	
nue			(a) Bingo	(b) Pull tabs/instant bingo/progressive bingo	(c) Other gaming	(d) Total gaming (add col. (a) through col. (c
Revenue	1	Gross revenue				
ses	2	Cash prizes				

Direct Expens Rent/facility costs 4 Other direct expenses 5 % Yes % % Yes Yes 6 Volunteer labor No No No 7 Direct expense summary. Add lines 2 through 5 in column (d) 8 Net gaming income summary. Subtract line 7 from line 1, column (d) **9** Enter the state(s) in which the organization conducts gaming activities: a Is the organization licensed to conduct gaming activities in each of these states? Yes

**b** If "No," explain:

**10a** Were any of the organization's gaming licenses revoked, suspended, or terminated during the tax year? Yes b If "Yes," explain:

3

Noncash prizes

No

No

	AMERICAN COUNCIL OF ENGINEERING			
Sch	edule G (Form 990 or 990-EZ) 2018 COMPANIES OF PENNSYLVANIA 23-	7293	484	Page 3
	Does the organization conduct gaming activities with nonmembers?	· .	Yes	No No
12	Is the organization a grantor, beneficiary or trustee of a trust, or a member of a partnership or other entity formed			
	to administer charitable gaming?		Yes	No
	Indicate the percentage of gaming activity conducted in:			
	The organization's facility			<u>%</u>
	An outside facility Enter the name and address of the person who prepares the organization's gaming/special events books and records:	13b		%
14	Name			
	Address			
15a	Does the organization have a contract with a third party from whom the organization receives gaming revenue?	🗆 '	Yes	No No
b	If "Yes," enter the amount of gaming revenue received by the organization 🕨 \$ and the amount			
	of gaming revenue retained by the third party $\blacktriangleright$ \$			
С	If "Yes," enter name and address of the third party:			
	Name			
	Address			
16	Gaming manager information:			
	Name			
	Gaming manager compensation ► \$ Description of services provided ►			
	Director/officer Employee Independent contractor			
17	Mandatory distributions:			
а	Is the organization required under state law to make charitable distributions from the gaming proceeds to			
	retain the state gaming license?	L '	Yes	└── No
b	Enter the amount of distributions required under state law to be distributed to other exempt organizations or spent in the			
Pa	organization's own exempt activities during the tax year <b>s</b> <b>Supplemental Information.</b> Provide the explanations required by Part I, line 2b, columns (iii) and (v); and P	art III linu	0 0 0	ah 10h
	15b, 15c, 16, and 17b, as applicable. Also provide any additional information. See instructions.	are m, mr	000,0	55, 105,

		AMERICAN COUNCIL OF ENGINEERING	
Schedule G	(Form 990 or 990-EZ) Supplemental Infor	COMPANIES OF PENNSYLVANIA	23-7293484 Page 4
Part IV	Supplemental Infor	mation (continued)	

SCHEDULE I		G	irants and Oth	ner Assistan	ce to Organ	izations.		OMB No. 1545	5-0047
(Form 990)		Go	vernments, an	nd Individual	ls in the Ŭni	ted States		201	8
5 · · · /// -		Comple	ete if the organizatio			rt IV, line 21 or 22.		Open to P	
Department of the Treasury       Attach to Form 990.         Internal Revenue Service       Go to www.irs.gov/Form990 for the latest information.									ion
Name of the organizat		COUNCIL O	F ENGINEERI					Employer identification 23-7293	
Part I General I	nformation on Grants a								<u> </u>
1 Does the organi	zation maintain records t	to substantiate the	amount of the grants	or assistance, the	grantees' eligibility	for the grants or assis	stance, and the select	ion	
	award the grants or assis								X No
2 Describe in Part	IV the organization's pro	ocedures for monite	oring the use of grant	funds in the United	States.				
	d Other Assistance to	•			1 0	anization answered "Y	es" on Form 990, Par	t IV, line 21, for any	
	<u>hat received more than </u> ddress of organization	(b) EIN	(c) IRC section	(d) Amount of	ea. (e) Amount of	(f) Method of	(g) Description of	(h) Purpose of gra	
	vernment		(if applicable)	cash grant	non-cash assistance	valuation (book, FMV, appraisal, other)	noncash assistance		un
				0,					
2 Enter total numb	per of section 501(c)(3) a	I nd government ord	l anizations listed in the	I e line 1 table	1	1	1		
	per of other organizations		·		·····			······	
LHA For Paperwork	Reduction Act Notice	, see the Instruction	ons for Form 990.					Schedule I (Form 99	0) (2018)

LHA For Paperwork Reduction Act Notice, see the Instructions for Form 990.

Schedule I (Form 990) (2018)

#### COMPANIES OF PENNSYLVANIA

23-7293484

Page 2

Part III Grants and Other Assistance to Domestic Individuals. Complete if the organization answered "Yes" on Form 990, Part IV, line 22. Part III can be duplicated if additional space is needed.

(a) Type of grant or assistance	(b) Number of recipients	<b>(c)</b> Amount of cash grant	(d) Amount of non- cash assistance	<b>(e)</b> Method of valuation (book, FMV, appraisal, other)	(f) Description of noncash assistance
SCHOLARSHIPS	4	12,500.	0.		
		C			

**Part IV** Supplemental Information. Provide the information required in Part I, line 2; Part III, column (b); and any other additional information.

PART I, LINE 2:

CANDIDATES MUST MEET SPECIFIC APPLICATION AND EDUCATION CRITERIA AND MUST

PROVIDE AN OFFICIAL COPY OF THEIR ACADEMIC TRANSCRIPTS, ESSAY AND

RECCOMENDATION LETTERS. AN INDEPENDENT SELECTION COMMITTEE EVALUATES THE

APPLICATIONS AND SELECTS THE WINNERS. SCHOLARSHIP CHECKS ARE ISSUED

DIRECTLY TO THE RECIPIENTS' COLLEGE AFTER VERIFICATION OF FULL-TIME

ENROLLMENT.

SCHEDULE O

(Form 990 or 990-EZ)

Department of the Treasury Internal Revenue Service Name of the organization

### Supplemental Information to Form 990 or 990-EZ

Complete to provide information for responses to specific questions on Form 990 or 990-EZ or to provide any additional information. ► Attach to Form 990 or 990-EZ. ► Go to www.irs.gov/Form990 for the latest information. AMERICAN COUNCIL OF ENGINEERING



OMB No. 1545-0047

23-7293484

#### FORM 990, PART III, LINE 1, DESCRIPTION OF ORGANIZATION MISSION:

IN ORDER TO ENHANCE THEIR PROFESSIONAL AND ECONOMIC WELFARE, TO FOSTER

HARMONY, COOPERATION AND MUTUAL UNDERSTANDING THROUGHOUT THE

COMPANIES OF PENNSYLVANIA

ENGINEERING AND ALLIED PROFESSIONS, AND TO ACT ON BEHALF OF THE MEMBERS

IN CONNECTIONS WITH PROPOSALS OF GOVERMENTS OR OTHER BODIES CONCERNING

THEM.

FORM 990, PART V, LINE 1C:

THE ORGANIZATION DID NOT HAVE ANY INSTANCES WHERE BACKUP WITHHOLDING

WAS REQUIRED; HOWEVER, IF THE SITUATION WOULD ARISE, THE ORGANIZATION

IS AWARE OF THE REPORTING REQUIREMENTS AND WOULD HANDLE THAT

ACCORDINGLY.

FORM 990, PART VI, SECTION A, LINE 2:

ROSELINE BOUGHER, SECRETARY, AND MICHAEL BOUGHER, AT-LARGE DIRECTOR, HAVE A FAMILY RELATIONSHIP.

FORM 990, PART VI, SECTION A, LINE 6:

THE MEMBERSHIP OF THE ACEC/PA CONSIST OF MEMBER FIRMS, ASSOCIATE MEMBER

FIRMS, AFFLILIATE MEMBER FIRMS, AND SUPPLIER MEMBER FIRMS EACH MEETING THE

MEMBERSHIP REQUIRMENTS AND SHALL BE REPRESENTED BY RESIDENT PRINCIPALS

(PROPRIETORS, PARTNERS, OFFICERS, OR MANAGERS).

FORM	990,	PART	VI,	SECTION	A,	LINE	7A:
------	------	------	-----	---------	----	------	-----

UPON BOARD ACCEPTANCE, THE SLATE OF OFFICERS AND AT-LARGE DIRECTORS SHALL

 Schedule O (Form 990 or 990-EZ) (2018)
 Page 2

 Name of the organization
 AMERICAN COUNCIL OF ENGINEERING COMPANIES OF PENNSYLVANIA
 Employer identification number 23-7293484

 BE PRESENTED TO THE VOTING MEMBERSHIP FOR ELECTION VIA MAIL OR ELECTRONIC
 BALLOT. ACCEPTANCE AND RATIFICATION OF ELECTION RESULTS SHALL BE GRANTED

 WHEN A QUORUM IS OBTAINED.
 Page 2

FORM 990, PART VI, SECTION B, LINE 11B:

EACH MEMBER OF THE BOARD IS PROVIDED A COPY OF FORM 990 BEFORE IT IS FILED.

FORM 990, PART VI, SECTION B, LINE 12C:

PERIODIC REVIEWS WILL BE CONDUCTED TO ENSURE THE ORGANIZATION OPERATES IN A

MANNER CONSISTENT WITH CHARITABLE PURPOSES AND DOES NOT ENGAGE IN

ACTIVITIES THAT COULD JEOPARDIZE ITS TAX-EXEMPT STATUS. THE REVIEWS WILL

INCLUDE BUT ARE NOT LIMITED TO WHETHER COMPENSATION ARRANGEMENTS AND

BENEFITS ARE REASONABLE, BASED ON COMPETENT SURVEY INFORMATION AND THE

RESULT OF ARM'S LENGTH BARGAINING, WHETHER PARTNERSHIPS, JOINT VENTURES AND

ARRANGEMENTS WITH MANAGEMENT ORGANIZATIONS CONFIRM TO THE ORGANIZATION'S

WRITTEN POLICIES AND SERVICES, FURTHER CHARITABLE PURPOSES AND DO NOT

RESULT IN INUREMENT, IMPERMISSIBLE PRIVATE BENEFIT OR IN AN EXCESS BENEFIT

TRANSACTION.

FORM 990, PART VI, SECTION C, LINE 19:

THE ORGANIZATION'S GOVERNING DOCUMENTS AND FINANCIAL STATEMENTS ARE

AVAILABLE UPON REQUEST.

SCHEDULE R (Form 990) Department of the Treasury Internal Revenue Service Name of the organizat		► Go to www.irs.gov/Form990 fo CIL OF ENGINEERING	es" on Form 990, Part IV, ۱ که to Form 990.	line 33, 34, 35b, 36	, or 37.		OMB No. 15- 201 Open to I Inspec identification r 293484	8 Public
Part I Identificat	ion of Disregarded Entities. Comple		on Form 990, Part IV, line 33	3.				
	<b>(a)</b> Iress, and EIN (if applicable) disregarded entity	<b>(b)</b> Primary activity	(c) Legal domicile (state o foreign country)	r (d) Total incon	e) ne End-of-year	assets	<b>(f)</b> Direct controllir entity	ıg
		-						
	ion of Related Tax-Exempt Organiza	ations. Complete if the organization a	nswered "Yes" on Form 990	), Part IV, line 34, be	ecause it had one	or more related	tax-exempt	
Nar	ons during the tax year. (a) ne, address, and EIN related organization	(b) Primary activity	(c) Legal domicile (state or foreign country)	(d) Exempt Code section	<b>(e)</b> Public charity status (if section 501(c)(3))	<b>(f)</b> Direct contro entity	olling <sub>cor</sub>	(g) 512(b)(13) htrolled htity?
	SULTING ENGINEERS PAC - NORTH THIRD STREET, SUITE PA 17102	POLITICAL ACTION CAMPAIGN	PENNSYLVANIA	527		N/A	163	x
		-						
		-						

For Paperwork Reduction Act Notice, see the Instructions for Form 990.

Schedule R (Form 990) 2018

#### AMERICAN COUNCIL OF ENGINEERING

#### Schedule R (Form 990) 2018 COMPANIES OF PENNSYLVANIA

23-7293484 Page 2

Part III Identification of Related Organizations Taxable as a Partnership. Complete if the organization answered "Yes" on Form 990, Part IV, line 34, because it had one or more related organizations treated as a partnership during the tax year.

( )	(1)		( 1)	()	(6)	()			(1)		(1)
(a)	(b)	(c)	(d)	(e)	(f)	(g)	(	h)	(i)	(i)	
Name, address, and EIN of related organization	Primary activity	Legal domicile	Direct controlling	Predominant income	Share of total	Share of	Disprop	ortionate	Code V-UBI	Gener	<sup>Il or</sup> Percentage <sup>ing</sup> ownership <sup>r?</sup>
of related organization		(state or foreign	entity	(related, unrelated, excluded from tax under sections 512-514)	income	end-of-year assets	alloca	itions?	20 of Schedule	partn	
		country)		sections 512-514)		233013	Yes	No		Yes	
	1										
	1										
	1										
	-										
	-										
	-										
	1										
	1										
	4										
	4										

Part IV Identification of Related Organizations Taxable as a Corporation or Trust. Complete if the organization answered "Yes" on Form 990, Part IV, line 34, because it had one or more related organizations treated as a corporation or trust during the tax year.

(a) Name, address, and EIN of related organization	<b>(b)</b> Primary activity	(C) Legal domicile (state or foreign	(d) Direct controlling entity	(e) Type of entity (C corp, S corp, or trust)	<b>(f)</b> Share of total income	<b>(g)</b> Share of end-of-year assets	(h) Percentage ownership	(i Sec 512(b contr enti	i) tion o)(13) rolled ity?
		country)						Yes	No

#### AMERICAN COUNCIL OF ENGINEERING COMPANIES OF PENNSYLVANIA

Schedule R (Form 990) 2018

Part V Transactions With Related Organizations. Complete if the organization answered "Yes" on Form 990, Part IV, line 34, 35b, or 36.

<u> </u>						N	
Not	Complete line 1 if any entity is listed in Parts II, III, or IV of this schedule.					Yes	No
1	During the tax year, did the organization engage in any of the following transactions of		-				X
	Receipt of (i) interest, (ii) annuities, (iii) royalties, or (iv) rent from a controlled entity				1a		X
	Gift, grant, or capital contribution to related organization(s)				1b		X
	Gift, grant, or capital contribution from related organization(s)				1c		X
					1d 1e		X
е	Loans or loan guarantees by related organization(s)				10		
	Dividende from related exception(a)				44		х
1	Dividends from related organization(s)				1f		X
9 k	Sale of assets to related organization(s)				1g 1h		X
n :	Purchase of assets from related organization(s)						X
					1i		X
J	Lease of facilities, equipment, or other assets to related organization(s)				1j		<u> </u>
Ŀ	Lacon of facilities, equipment, or other exacts from related exaction(a)				1k		х
к 1	Lease of facilities, equipment, or other assets from related organization(s)				11	x	<u></u>
1	Performance of services or membership or fundraising solicitations for related organi.						x
	Performance of services or membership or fundraising solicitations by related organiz				1m	x	
	Sharing of facilities, equipment, mailing lists, or other assets with related organization				1n 1o		x
0	Sharing of paid employees with related organization(s)				10		
	Deimburgement neid to related exception(a) for evenence				4		х
	Reimbursement paid to related organization(s) for expenses				1p		X
q	Reimbursement paid by related organization(s) for expenses				1q		<u></u>
	Other transfer of each or preparty to related exception(a)				1r	x	
					1s		x
-	Other transfer of cash or property from related organization(s)				15		<u>_</u>
	(a) Name of related organization	<b>(b)</b> Transaction	<b>(c)</b> Amount involved	<b>(d)</b> Method of determining amount inv	olved		
		type (a-s)			onvea		
		-					
(1)							
<u></u>							
(2)							
<u>\-/</u>							
(3)							
(4)							

(5)

#### AMERICAN COUNCIL OF ENGINEERING COMPANIES OF PENNSYLVANIA

Schedule R (Form 990) 2018

#### 23-7293484 Page 4

Part VI Unrelated Organizations Taxable as a Partnership. Complete if the organization answered "Yes" on Form 990, Part IV, line 37.

Provide the following information for each entity taxed as a partnership through which the organization conducted more than five percent of its activities (measured by total assets or gross revenue) that was not a related organization. See instructions regarding exclusion for certain investment partnerships.

	5 5			1			1	_			
(a)	(b)	(c)	(d)	(e) Are all	(f)	(g)	(h	)	(i)	(j)	(k)
Name, address, and EIN	Primary activity	Legal domicile	Predominant income (related, unrelated, excluded from tax under sections 512-514)	Are all partners se		Share of	Dispro tion allocati	por- Co	ode V-UBI	General o	Percentage ownership
of entity	· · · · · · · · · · · · · · · · · · ·	(state or foreign	(related, unrelated,	partners se 501(c)(3 orgs.?	total	end-of-year	tion	ate amou	int in box 20	managing	ownership
or onary		country)	excluded from tax under	orgs.?		assets		of S	chedule K-1	partner?	
		country)	sections 512-514)	Yes N		455615	Yes	No (FC	orm 1065)	Yes NO	
											1
				ľ I							
				+	+		+				<u> </u>
					1						1

Schedule R (Form 990) 2018

Part VII	Supplementa
Schedule R	(Form 990) 2018

#### AMERICAN COUNCIL OF ENGINEERING COMPANIES OF PENNSYLVANIA

art VII Supplemental Information.
-----------------------------------

Provide additional information for responses to questions on Schedule R. See instructions.

(Rev. January 2019)

### Application for Automatic Extension of Time To File an Exempt Organization Return

Department of the Treasury Internal Revenue Service File a separate application for each return.

► Go to www.irs.gov/Form8868 for the latest information.

Enter filer's identifying pumber

**Electronic filing (e-file).** You can electronically file Form 8868 to request a 6-month automatic extension of time to file any of the forms listed below with the exception of Form 8870, Information Return for Transfers Associated With Certain Personal Benefit Contracts, for which an extension request must be sent to the IRS in paper format (see instructions). For more details on the electronic filing of this form, visit *www.irs.gov/e-file-providers/e-file-for-charities-and-non-profits.* 

#### Automatic 6-Month Extension of Time. Only submit original (no copies needed).

All corporations required to file an income tax return other than Form 990-T (including 1120-C filers), partnerships, REMICs, and trusts must use Form 7004 to request an extension of time to file income tax returns.

					a sidentity	ing number	
Type o print	r Name of exempt organization or other filer, see instru AMERICAN COUNCIL OF ENGINEE	Employe	Employer identification number (EIN) or				
-	COMPANIES OF PENNSYLVANIA				23-7293484		
File by th due date filing you	Number, street, and room or suite no. If a P.O. box, s			Social se	curity numb	er (SSN)	
return. Se instructio	e						
Enter t	ne Return Code for the return that this application is for (file	e a separa	te application for each return)			0 1	
Applic	ation	Return	Application			Return	
Is For		Code	Is For			Code	
Form 9	90 or Form 990-EZ	01	Form 990-T (corporation)			07	
Form 9	90-BL	02	Form 1041-A			08	
Form 4	720 (individual)	03	Form 4720 (other than individual)			09	
Form 9	90-PF	04	Form 5227			10	
Form 9	90-T (sec. 401(a) or 408(a) trust)	05	Form 6069			11	
Form 9	90-T (trust other than above)	06	Form 8870			12	
<ul> <li>If th</li> <li>If th</li> <li>box </li> <li>1</li> <li>1</li> <li>t</li> <li>t</li> <li>2</li> </ul>	request an automatic 6-month extension of time until ne organization named above. The extension is for the orga	Group Exe and atta MAX anization's , ar heck reaso	Imption Number (GEN)	f this is fo all memb	r the whole ers the exte npt organiza 	group, check this	
2	this application is for Forms 990-BL, 990-PF, 990-T, 4720, ny nonrefundable credits. See instructions.			<u>3a</u>	\$	0.	
b If this application is for Forms 990-PF, 990-T, 4720, or 6069, enter any refundable credits and						~	
estimated tax payments made. Include any prior year overpayment allowed as a credit.			3b	\$	0.		
c Balance due. Subtract line 3b from line 3a. Include your payment with this form, if required, by				0			
	sing EFTPS (Electronic Federal Tax Payment System). See			<u>3c</u>	\$	0.	
Cautio instruc	n: If you are going to make an electronic funds withdrawal cions.	(direct del	oit) with this Form 8868, see Form 84	153-EO an	d Form 887	9-EO for payment	
	For Driveov Act and Departwork Poduction Act Nation	ana inatru	uctions		Form	0060 (Dov. 1 2010)	

LHA For Privacy Act and Paperwork Reduction Act Notice, see instructions.

### **Member Descriptions for ACEC/PA**

#### ACEC/PA Member Firm

This class of membership is only available to a business with one or more licensed or registered principals, engaged in the independent practice of engineering, surveying, architecture, or other related scientific professions. At least one person holds a Certificate of Authorization from the State Registration Board for Professional Engineers, Land Surveyors and Geologists. A Professional Engineer (PE) is an individual licensed by the State Registration Board for Professional Engineers, Land Surveyors and Geologists whom:

- Applies mathematical and physical sciences in the design of public or private buildings, structures, machines, equipment, processes, works or engineering systems
- Consults, investigates, evaluates, conducts engineering surveys, performs construction management, planning and inspection of public or private buildings, structures, machines, equipment, processes, works or engineering systems
- Performs acts and services related to engineering such as municipal planning, teaching, construction, maintenance and research.

Such an organization may be a sole proprietorship, partnership, corporation, or a division or subsidiary of a private, non-engineering company. All Member Firms must maintain simultaneous membership in ACEC/PA's national affiliate, the American Council of Engineering Companies.

The <u>State Registration Board for Professional Engineers, Land Surveyors and Geologists</u> regulates the practice, licensure and registration of engineers, land surveyors and geologists in the Commonwealth of Pennsylvania in order to safeguard life, health and property and promote the general welfare.

For questions on your professional license, contact the Pennsylvania State Registration Board for Professional Engineers, Land Surveyors and Geologists directly at:

P.O. Box 2649, Harrisburg, PA 17105-2649 Phone: (717) 783-7049 <u>Click here to be redirected to the State Registration Board website</u>

### ACEC/PA Affiliate Member

This class of membership is available to a business organization that supports the goals of ACEC/PA and provides professional services of a scientific and technical nature that are complementary to the services provided by Member Companies and do have a professional engineer on staff or are contracted to performs tasks associated with the practice of engineering.

Business organizations that provide professional services or products used in the internal operation of Member Companies such as attorneys, insurance brokers, bankers, accountants, management consultants, computer and software vendors and blueprint/reproduction companies are also eligible for membership.

Only firms that are NOT eligible for membership as a Member Firm (i.e., firms that do NOT hold a Certificate of Authorization from the State Board of Registration for Professional Engineers & Surveyors) are eligible to become Affiliate Member Firms. Principals of Affiliate Member Firms shall not be eligible to vote, hold office nor serve as chair of a standing committee.

### BUDGET VS. ACTUALS: FY 2019-2020 - FY20 P&L

July 2019 - May 2020

		ТС	OTAL	
	ACTUAL	BUDGET	OVER BUDGET	% OF BUDGE
Revenue				
3000 Dues Income				
3001 Base ACEC/PA Dues	56,000.00	57,500.00	-1,500.00	97.39 9
3002 ACEC/PA Dues	370,023.79	356,070.00	13,953.79	103.92 °
3003 Affiliate Dues	35,298.00	36,875.00	-1,577.00	95.72 9
Total 3000 Dues Income	461,321.79	450,445.00	10,876.79	102.41 '
3009 ACEC BIT Royalty	1,560.00	1,200.00	360.00	130.00 °
3015 Member Directory Income	5,200.00		5,200.00	
3300 Meetings				
3301 Central Chapter Meeting	15,780.00	16,250.00	-470.00	97.11
3302 Eastern Chapter Meeting	27,990.00	27,300.00	690.00	102.53
3303 Western Chapter Meeting	34,150.08	27,300.00	6,850.08	125.09
3304 Govt Affairs Breakfast	20,795.95	16,250.00	4,545.95	127.98
3305 Annual Meeting				
3305.1 Annual Meeting Sponsorships	0.00	8,000.00	-8,000.00	0.00
3305.2 Annual Meeting Registrations	0.00	25,875.00	-25,875.00	0.00
Total 3305 Annual Meeting	0.00	33,875.00	-33,875.00	0.00
3306 Spring Conference				
3306.1 Spring Conference Sponsorships	0.00	14,500.00	-14,500.00	0.00
3306.2 Spring Conference Registrations	0.00	31,835.00	-31,835.00	0.00
Total 3306 Spring Conference	0.00	46,335.00	-46,335.00	0.00
3307 ACEC/PA Fall Conference				
3307.1 Fall Conference Sponsorships	15,417.00	9,000.00	6,417.00	171.30
3307.2 Fall Conference Registrations	37,652.95	27,750.00	9,902.95	135.69
Total 3307 ACEC/PA Fall Conference	53,069.95	36,750.00	16,319.95	144.41
3308 Diamond Awards				
3308.1 Diamond Awards Sponsorships	16,320.00	20,000.00	-3,680.00	81.60
3308.2 Diamond Awards Registrations	37,450.00	38,085.00	-635.00	98.33
3308.3 Diamond Awards Project Submission Fee	14,700.00	9,600.00	5,100.00	153.13
Total 3308 Diamond Awards	68,470.00	67,685.00	785.00	101.16
3309 Scholarship Golf Outing				
3309.1 Golf Outing Sponsorships	12,520.00	12,000.00	520.00	104.33
3309.2 Golf Outing Registrations	13,490.00	10,740.00	2,750.00	125.61
3309.3 Golf Outing Mulligans/Raffle	4,392.00	4,900.00	-508.00	89.63
Total 3309 Scholarship Golf Outing	30,402.00	27,640.00	2,762.00	109.99
3403 Legislative Day	0.00	7,500.00	-7,500.00	0.00
Total 3300 Meetings	250,657.98	306,885.00	-56,227.02	81.68
3400 Special Events				
3405 Tri-State Conference	14,000.00		14,000.00	
Total 3400 Special Events	14,000.00		14,000.00	

3900 Investment Income

BUDGET VS. ACTUALS: FY 2019-2020 - FY20 P&L

		TOTAL					
	ACTUAL	BUDGET	OVER BUDGET	% OF BUDGET			
3901 Interest	145.31	1,100.00	-954.69	13.21 %			
3901.1 Interest from Money Market Account	17.45		17.45				
Total 3901 Interest	162.76	1,100.00	-937.24	14.80 %			
3902 Dividends	2,680.73	550.00	2,130.73	487.41 %			
Total 3900 Investment Income	2,843.49	1,650.00	1,193.49	172.33 %			
3951 Misc Income	807.02		807.02				
Total Revenue	\$736,390.28	\$760,180.00	\$ -23,789.72	96.87 %			
GROSS PROFIT	\$736,390.28	\$760,180.00	\$ -23,789.72	96.87 %			
Expenditures							
4000 Payroll Expenditures							
4001 Salaries	237,304.37	235,400.00	1,904.37	100.81 %			
4002 Payroll Taxes	14,563.59	23,100.00	-8,536.41	63.05 %			
4003 Employee Benefits	13,859.30	13,200.00	659.30	104.99 %			
4004 Retirement	6,938.89	9,416.00	-2,477.11	73.69 %			
4005 Payroll Fees	667.00	660.00	7.00	101.06 %			
Total 4000 Payroll Expenditures	273,333.15	281,776.00	-8,442.85	97.00 %			
4015 Member Directory Expenses		750.00	-750.00				
4300 Meetings Expense							
4302 Central Chapter Mtg Expense							
4302.2 Central Chapter Mtg Travel	17.90	50.00	-32.10	35.80 %			
4302.3 Central Chapter Mtg F&B	4,815.72	5,985.00	-1,169.28	80.46 %			
Total 4302 Central Chapter Mtg Expense	4,833.62	6,035.00	-1,201.38	80.09 %			
4303 Eastern Chapter Mtg Expense							
4303.2 Eastern Chapter Mtg Travel	109.90	210.00	-100.10	52.33 %			
4303.3 Eastern Chapter Mtg F&B	10,695.48	14,280.00	-3,584.52	74.90 %			
4303.4 Eastern Chapter Mtg AV/Rm Rental	1,399.20	1,050.00	349.20	133.26 %			
Total 4303 Eastern Chapter Mtg Expense	12,204.58	15,540.00	-3,335.42	78.54 %			
4304 Western Chapter Mtg Expense							
4304.2 Western Chapter Mtg Travel	449.87	270.00	179.87	166.62 %			
4304.3 Western Chapter Mtg F&B	16,434.36	13,200.00	3,234.36	124.50 %			
Total 4304 Western Chapter Mtg Expense	16,884.23	13,470.00	3,414.23	125.35 %			
4305 Govt Affairs Bfast Expense							
4305.2 Govt Affairs Bfast Travel	16.53		16.53				
4305.3 Govt Affairs Bfast F&B	5,792.22	4,125.00	1,667.22	140.42 %			
Total 4305 Govt Affairs Bfast Expense	5,808.75	4,125.00	1,683.75	140.82 %			
4306 Diamond Awards Expense							
4306.1 Awards Expense	1,927.85	2,000.00	-72.15	96.39 %			
4306.2 Diamond Awards Travel	240.43	200.00	40.43	120.22 %			
4306.3 Diamond Awards F&B	31,113.74	32,000.00	-886.26	97.23 %			
4306.4 Diamond Awards AV/Rm Rental	10,931.65	10,600.00	331.65	103.13 %			
4306.5 Diamond Awards Supplies/Misc.	6,030.03	8,100.00	-2,069.97	74.44 %			

BUDGET VS. ACTUALS: FY 2019-2020 - FY20 P&L

July 2019 - May 2020

ACTUAL	DUDOFT		
/ OTO/IE	BUDGET	OVER BUDGET	% OF BUDGET
50,243.70	52,900.00	-2,656.30	94.98 %
667.38	0.00	667.38	
0.00	1,000.00	-1,000.00	0.00 %
	0.00	0.00	
	0.00	0.00	
	1,000.00	-1,000.00	
667.38	2,000.00	-1,332.62	33.37 %
	18,835.00	-18,835.00	
	5,750.00	-5,750.00	
	500.00	-500.00	
	2,000.00	-2,000.00	
	27,085.00	-27,085.00	
31.39	50.00	-18.61	62.78 %
13,643.24	10,316.00	3,327.24	132.25 %
3,460.90	1,650.00	1,810.90	209.75 %
165.92	500.00	-334.08	33.18 %
17,301.45	12,516.00	4,785.45	138.23 %
12,000.00	2,500.00	9,500.00	480.00 %
82.01	50.00	32.01	164.02 %
4,675.30	4,670.00	5.30	100.11 %
4,480.00	3,880.00	600.00	115.46 %
2,471.93	4,245.00	-1,773.07	58.23 %
1,826.00	1,800.00	26.00	101.44 %
	10,495.00	-10,495.00	
3,925.73		3,925.73	
29,460.97	27,640.00	1,820.97	106.59 %
3.20	2,550.00	-2,546.80	0.13 %
	20.00	-20.00	
	4,000.00	-4,000.00	
	900.00	-900.00	
3.20	7,470.00	-7,466.80	0.04 %
137,407.88	168,781.00	-31,373.12	81.41 %
262.45		262.45	
262.45		262.45	
	667.38 0.00 667.38 667.38 31.39 13,643.24 3,460.90 165.92 17,301.45 12,000.00 82.01 4,675.30 4,480.00 2,471.93 1,826.00 3,925.73 29,460.97 3.20 3.20 137,407.88 262.45	667.38       0.00         0.00       1,000.00         0.00       0.00         1,000.00       1,000.00         667.38       2,000.00         5,750.00       5,750.00         5,750.00       5,00.00         2,000.00       2,000.00         2,000.00       2,000.00         2,000.00       2,000.00         31.39       50.00         13,643.24       10,316.00         13,643.24       10,316.00         14,675.30       4,670.00         12,000.00       2,500.00         82.01       50.00         12,000.00       2,500.00         82.01       50.00         12,000.00       2,500.00         82.01       50.00         12,000.00       2,500.00         82.01       50.00         1,826.00       1,800.00         1,826.00       1,800.00         3,925.73       29,460.97         27,640.00       20.00         4,000.00       90.00         3.20       7,470.00         3.20       7,470.00         3.20       7,470.00	667.38         0.00         1,000.00         -1,000.00           0.00         1,000.00         0.00           0.00         0.00         0.00           1,000.00         -1,000.00         -1,000.00           667.38         2,000.00         -1,332.62           18,835.00         -1,332.62         -18,835.00           5,750.00         -5,750.00         -5,750.00           2,000.00         -2,000.00         -2,000.00           2,000.00         -2,000.00         -2,000.00           2,000.00         -2,000.00         -2,000.00           31.39         50.00         -18.61           13,643.24         10,316.00         3,327.24           3,460.90         1,650.00         1,810.90           165.92         500.00         -334.08           17,301.45         12,516.00         4,785.45           12,000.00         2,500.00         32.01           4,675.30         4,670.00         5.30           4,480.00         3,880.00         600.00           2,471.93         4,245.00         -1,773.07           1,826.00         1,800.00         26.00           3,925.73         3,925.73         3,925.73

4400 Insurance

BUDGET VS. ACTUALS: FY 2019-2020 - FY20 P&L

	TOTAL			
	ACTUAL	BUDGET	OVER BUDGET	% OF BUDGET
4401 Business Insurance	630.00	0.00	630.00	
4402 Workers Comp Insurance	1,487.50	0.00	1,487.50	
4403 Auto Insurance	2,539.50	2,310.00	229.50	109.94 %
4404 Directors & Officers Liability	1,528.00	0.00	1,528.00	
4405 ERISA Retirement Insurance	90.00		90.00	
Total 4400 Insurance	6,275.00	2,310.00	3,965.00	271.65 %
4500 Office Supplies and Expenses				
4501 Supplies	3,309.33	5,700.00	-2,390.67	58.06 %
4502 Copier Supplies/Equipment	10,810.65	3,250.00	7,560.65	332.64 %
4502.1 Interest Paid - Copier Lease	206.40		206.40	
Total 4502 Copier Supplies/Equipment	11,017.05	3,250.00	7,767.05	338.99 %
4503 Office Expense/Gifts	1,040.12	330.00	710.12	315.19 %
Total 4500 Office Supplies and Expenses	15,366.50	9,280.00	6,086.50	165.59 %
4600 Office/Admin Expense				
4601 Bank Monthly Charges	455.45	550.00	-94.55	82.81 %
4602 CC Transaction Fees	9,104.79	13,200.00	-4,095.21	68.98 %
4603 Internet Services	2,043.80	2,915.00	-871.20	70.11 %
4604 Printing		500.00	-500.00	
4605 Postage	146.30	330.00	-183.70	44.33 %
4606 Rent	38,252.39	38,280.00	-27.61	99.93 %
4607 Advertising	185.00		185.00	
4608 Telephone	6,932.62	7,700.00	-767.38	90.03 %
4609 Other Misc Svc Costs	1,675.68		1,675.68	
4610 Investment Acct Bank Fees	275.00		275.00	
Total 4600 Office/Admin Expense	59,071.03	63,475.00	-4,403.97	93.06 %
4900 Board Expenses	3,522.00	2,200.00	1,322.00	160.09 %
4910 Prof Dev/Meetings	1,190.77	1,000.00	190.77	119.08 %
4920 Lobbying Expenses	4,006.63	2,525.00	1,481.63	158.68 %
4940 Tenant Improvements	3,510.00	1,100.00	2,410.00	319.09 %
5000 Committee Expenses	893.28	675.00	218.28	132.34 %
5100 Member-Related (non-travel)	2,063.63	2,000.00	63.63	103.18 %
5210 Dues/Subscriptions				
5211 Publication Subscriptions	7,525.00	3,850.00	3,675.00	195.45 %
5212 Prof Memberships	2,145.00	2,200.00	-55.00	97.50 %
5213 Subscriptions	9,216.73	9,000.00	216.73	102.41 %
Total 5210 Dues/Subscriptions	18,886.73	15,050.00	3,836.73	125.49 %
5520 Professional Services				
5521 Legal	3,849.50	9,163.00	-5,313.50	42.01 %
5522 Accountant	14,834.05	9,750.00	5,084.05	152.14 %
5523 Computer/IT	8,723.96	4,625.00	4,098.96	188.63 %
5524 Internet Survey	1,876.00	1,500.00	376.00	125.07 %
5525 Public Relations	55,292.50	59,400.00	-4,107.50	93.09 %

### BUDGET VS. ACTUALS: FY 2019-2020 - FY20 P&L

	TOTAL			
	ACTUAL	BUDGET	OVER BUDGET	% OF BUDGET
Total 5520 Professional Services	84,576.01	84,438.00	138.01	100.16 %
5600 Travel Expenses				
5601 ACEC/NACEC Travel Expenses	6,519.52	11,000.00	-4,480.48	59.27 %
5604 Legislative Travel Expense	2,907.76	2,750.00	157.76	105.74 %
5605 Staff/Membership Related Travel	1,581.11	3,300.00	-1,718.89	47.91 %
Total 5600 Travel Expenses	11,008.39	17,050.00	-6,041.61	64.57 %
5610 Auto Expenses				
5611 Vehicle Maintenance	218.55	165.00	53.55	132.45 %
5612 Vehicle Lease	5,779.73	5,786.00	-6.27	99.89 %
5613 Vehicle Gas/Tolls/Parking	1,130.10	825.00	305.10	136.98 %
Total 5610 Auto Expenses	7,128.38	6,776.00	352.38	105.20 %
6010 Depreciation Expense	2,091.54		2,091.54	
Total Expenditures	\$630,593.37	\$659,186.00	\$ -28,592.63	95.66 %
NET OPERATING REVENUE	\$105,796.91	\$100,994.00	\$4,802.91	104.76 %
Other Expenditures				
Reconciliation Discrepancies-1	0.00		0.00	
Total Other Expenditures	\$0.00	\$0.00	\$0.00	0.00%
NET OTHER REVENUE	\$0.00	\$0.00	\$0.00	0.00%
NET REVENUE	\$105,796.91	\$100,994.00	\$4,802.91	104.76 %

### STATEMENT OF FINANCIAL POSITION

As of May 31, 2020

	TOTAL
ASSETS	
Current Assets	
Bank Accounts	
1604 Merrill Edge Money Market	0.00
4135 Scholarship Account	26,967.85
5407 Wells Fargo Checking	187,691.88
9758 Wells Fargo Money Market	129,936.89
Total Bank Accounts	\$344,596.62
Accounts Receivable	
1200 *Accounts Receivable	1,178.90
1201 Allowance for Bad Debts	0.00
Total Accounts Receivable	\$1,178.90
Other Current Assets	
1010C1 Unrealized G (L) ML Reserved	796.06
1010D1 Unrealized G (L)Wells Fargo-Inv Reserved	-6,194.42
1010R Investment Acct - cash reclass	0.00
1010SN Investment acct - cash portion	0.00
1210 Prepaid Expenses	0.00
1210.1 Prepaid Meetings and Events	3,921.25
1210.2 Prepaid Insurance	180.00
Total 1210 Prepaid Expenses	4,101.25
1499 Undeposited Funds	0.00
3210 Scholarship Fund - check deposits	0.00
Total Other Current Assets	\$ -1,297.11
Total Current Assets	\$344,478.41
Fixed Assets	
1062 Office Equipment	0.00
1062A Original Cost	21,991.06
1062B Accumulated Depreciation	-15,125.33
Total 1062 Office Equipment	6,865.73
Total Fixed Assets	\$6,865.73
TOTAL ASSETS	\$351,344.14

### STATEMENT OF FINANCIAL POSITION

As of May 31, 2020

	TOTAL
IABILITIES AND EQUITY	
Current Liabilities	
Accounts Payable	00.01
2200 *Accounts Payable	88.81
Total Accounts Payable	\$88.81
Other Current Liabilities	
2206 Prepaid Dues	0.00
2206.1 Prepaid Firm Dues	0.00
2206.2 Prepaid Index Dues	0.00
2206.3 Prepaid ACEC Dues	0.00
2206.4 Prepaid Affiliate Dues	0.00
Total 2206 Prepaid Dues	0.00
2209 PAC Clearing Account	0.00
2210 Due to PAC	0.00
2211 Deferred Income	18,308.00
2502 Capital Lease Obligation	3,952.40
25600 Dues Owed to National	0.00
25610 Dues Owed to National - Current	156.42
25620 Dues Owed to National - Past Due	25,549.04
Total 25600 Dues Owed to National	25,705.46
25700 Accrued Payroll and Taxes	6,226.60
25800 ACCRUED VACATION	26,113.82
3315 Scholarship Donations	1,000.00
PA Department of Revenue Payable	0.00
Total Other Current Liabilities	\$81,306.28
Total Current Liabilities	\$81,395.09
Total Liabilities	\$81,395.09
Equity	
2900 Opening Bal Equity	0.00
2960 Retained Earnings	138,356.32
3100 Scholarship (Golf Outing) Restricted Net Assets	25,520.82
Net Revenue	106,071.91
Total Equity	\$269,949.05
TOTAL LIABILITIES AND EQUITY	\$351,344.14

### BUDGET VS. ACTUALS: FY 2019-2020 - FY20 P&L

July 2019 - June 2020

	TOTAL			
	ACTUAL	BUDGET	OVER BUDGET	% OF BUDGE
Revenue				
3000 Dues Income				
3001 Base ACEC/PA Dues	56,000.00	57,500.00	-1,500.00	97.39 9
3002 ACEC/PA Dues	370,023.79	356,070.00	13,953.79	103.92 °
3003 Affiliate Dues	35,298.00	36,875.00	-1,577.00	95.72 9
Total 3000 Dues Income	461,321.79	450,445.00	10,876.79	102.41 '
3009 ACEC BIT Royalty	1,560.00	1,200.00	360.00	130.00 °
3015 Member Directory Income	5,200.00		5,200.00	
3300 Meetings				
3301 Central Chapter Meeting	15,780.00	16,250.00	-470.00	97.11
3302 Eastern Chapter Meeting	27,990.00	27,300.00	690.00	102.53
3303 Western Chapter Meeting	34,150.08	27,300.00	6,850.08	125.09
3304 Govt Affairs Breakfast	20,795.95	16,250.00	4,545.95	127.98
3305 Annual Meeting				
3305.1 Annual Meeting Sponsorships	0.00	8,000.00	-8,000.00	0.00
3305.2 Annual Meeting Registrations	0.00	25,875.00	-25,875.00	0.00
Total 3305 Annual Meeting	0.00	33,875.00	-33,875.00	0.00
3306 Spring Conference				
3306.1 Spring Conference Sponsorships	0.00	14,500.00	-14,500.00	0.00
3306.2 Spring Conference Registrations	0.00	31,835.00	-31,835.00	0.00
Total 3306 Spring Conference	0.00	46,335.00	-46,335.00	0.00
3307 ACEC/PA Fall Conference				
3307.1 Fall Conference Sponsorships	15,417.00	9,000.00	6,417.00	171.30
3307.2 Fall Conference Registrations	37,652.95	27,750.00	9,902.95	135.69
Total 3307 ACEC/PA Fall Conference	53,069.95	36,750.00	16,319.95	144.41
3308 Diamond Awards				
3308.1 Diamond Awards Sponsorships	16,320.00	20,000.00	-3,680.00	81.60
3308.2 Diamond Awards Registrations	37,450.00	38,085.00	-635.00	98.33
3308.3 Diamond Awards Project Submission Fee	14,700.00	9,600.00	5,100.00	153.13
Total 3308 Diamond Awards	68,470.00	67,685.00	785.00	101.16
3309 Scholarship Golf Outing				
3309.1 Golf Outing Sponsorships	12,520.00	12,000.00	520.00	104.33
3309.2 Golf Outing Registrations	13,490.00	10,740.00	2,750.00	125.61
3309.3 Golf Outing Mulligans/Raffle	4,392.00	4,900.00	-508.00	89.63
Total 3309 Scholarship Golf Outing	30,402.00	27,640.00	2,762.00	109.99
3403 Legislative Day	0.00	7,500.00	-7,500.00	0.00
Total 3300 Meetings	250,657.98	306,885.00	-56,227.02	81.68
3400 Special Events				
3405 Tri-State Conference	14,000.00		14,000.00	
Total 3400 Special Events	14,000.00		14,000.00	

3900 Investment Income

### BUDGET VS. ACTUALS: FY 2019-2020 - FY20 P&L

July 2019 - June 2020

	TOTAL			
	ACTUAL	BUDGET	OVER BUDGET	% OF BUDGET
3901 Interest	145.31	1,200.00	-1,054.69	12.11 %
3901.1 Interest from Money Market Account	17.45		17.45	
Total 3901 Interest	162.76	1,200.00	-1,037.24	13.56 %
3902 Dividends	2,680.73	600.00	2,080.73	446.79 %
Total 3900 Investment Income	2,843.49	1,800.00	1,043.49	157.97 %
3951 Misc Income	807.02		807.02	
Total Revenue	\$736,390.28	\$760,330.00	\$ -23,939.72	96.85 %
GROSS PROFIT	\$736,390.28	\$760,330.00	\$ -23,939.72	96.85 %
Expenditures				
4000 Payroll Expenditures				
4001 Salaries	237,304.37	256,800.00	-19,495.63	92.41 %
4002 Payroll Taxes	14,563.59	25,200.00	-10,636.41	57.79 %
4003 Employee Benefits	13,859.30	14,400.00	-540.70	96.25 %
4004 Retirement	6,938.89	10,272.00	-3,333.11	67.55 %
4005 Payroll Fees	667.00	720.00	-53.00	92.64 %
Total 4000 Payroll Expenditures	273,333.15	307,392.00	-34,058.85	88.92 %
4015 Member Directory Expenses	2,738.33	750.00	1,988.33	365.11 %
4300 Meetings Expense				
4302 Central Chapter Mtg Expense				
4302.2 Central Chapter Mtg Travel	17.90	50.00	-32.10	35.80 %
4302.3 Central Chapter Mtg F&B	4,815.72	5,985.00	-1,169.28	80.46 %
Total 4302 Central Chapter Mtg Expense	4,833.62	6,035.00	-1,201.38	80.09 %
4303 Eastern Chapter Mtg Expense				
4303.2 Eastern Chapter Mtg Travel	109.90	210.00	-100.10	52.33 %
4303.3 Eastern Chapter Mtg F&B	10,695.48	14,280.00	-3,584.52	74.90 %
4303.4 Eastern Chapter Mtg AV/Rm Rental	1,399.20	1,050.00	349.20	133.26 %
Total 4303 Eastern Chapter Mtg Expense	12,204.58	15,540.00	-3,335.42	78.54 %
4304 Western Chapter Mtg Expense				
4304.2 Western Chapter Mtg Travel	449.87	270.00	179.87	166.62 %
4304.3 Western Chapter Mtg F&B	16,434.36	13,200.00	3,234.36	124.50 %
Total 4304 Western Chapter Mtg Expense	16,884.23	13,470.00	3,414.23	125.35 %
4305 Govt Affairs Bfast Expense				
4305.2 Govt Affairs Bfast Travel	16.53		16.53	
4305.3 Govt Affairs Bfast F&B	5,792.22	4,125.00	1,667.22	140.42 %
Total 4305 Govt Affairs Bfast Expense	5,808.75	4,125.00	1,683.75	140.82 %
4306 Diamond Awards Expense				
4306.1 Awards Expense	1,927.85	2,000.00	-72.15	96.39 %
4306.2 Diamond Awards Travel	240.43	200.00	40.43	120.22 %
4306.3 Diamond Awards F&B	31,113.74	32,000.00	-886.26	97.23 %
4306.4 Diamond Awards AV/Rm Rental	10,931.65	10,600.00	331.65	103.13 %
4306.5 Diamond Awards Supplies/Misc.	6,030.03	8,100.00	-2,069.97	74.44 %

BUDGET VS. ACTUALS: FY 2019-2020 - FY20 P&L

July 2019 - June 2020

	TOTAL			
	ACTUAL	BUDGET	OVER BUDGET	% OF BUDGET
Total 4306 Diamond Awards Expense	50,243.70	52,900.00	-2,656.30	94.98 %
4307 Annual Meeting Expense				
4307.2 Annual Meeting Travel	667.38	3,000.00	-2,332.62	22.25 %
4307.3 Annual Meeting F&B	0.00	13,000.00	-13,000.00	0.00 %
4307.4 Annual Meeting AV/Rm Rental		2,500.00	-2,500.00	
4307.5 Annual Meeting Supplies		600.00	-600.00	
4307.6 Annual Meeting Activities		5,500.00	-5,500.00	
Total 4307 Annual Meeting Expense	667.38	24,600.00	-23,932.62	2.71 %
4308 Spring Conference Expense				
4308.3 Spring Conference F&B		18,835.00	-18,835.00	
4308.4 Spring Conference AV/Rm Rental		5,750.00	-5,750.00	
4308.5 Spring Conference Supplies		500.00	-500.00	
4308.7 Spring Conference Speaker		2,000.00	-2,000.00	
Total 4308 Spring Conference Expense		27,085.00	-27,085.00	
4309 ACEC/PA Fall Conference Expense				
4309.2 Fall Conference Travel	31.39	50.00	-18.61	62.78 %
4309.3 Fall Conference F&B	13,643.24	10,316.00	3,327.24	132.25 %
4309.4 Fall Conference AV/Rm Rental	3,460.90	1,650.00	1,810.90	209.75 %
4309.5 Fall Conference Supplies	165.92	500.00	-334.08	33.18 %
Total 4309 ACEC/PA Fall Conference Expense	17,301.45	12,516.00	4,785.45	138.23 %
4310 Scholarship Golf Outing Expense				
4310.1 Scholarship Gift Given	12,000.00	2,500.00	9,500.00	480.00 %
4310.2 Golf Outing Travel	82.01	50.00	32.01	164.02 %
4310.3 Golf Outing F&B	4,675.30	4,670.00	5.30	100.11 %
4310.4 Golf Outing Green/Cart Fees	4,480.00	3,880.00	600.00	115.46 %
4310.5 Golf Outing Supplies	2,471.93	4,245.00	-1,773.07	58.23 %
4310.6 Other Golf Outing Expenses	1,826.00	1,800.00	26.00	101.44 %
4310.7 Scholarship Income Tfr		10,495.00	-10,495.00	
4310.8 Golf Outing Staff Time	3,925.73		3,925.73	
Total 4310 Scholarship Golf Outing Expense	29,460.97	27,640.00	1,820.97	106.59 %
4351 Legislative Day Expenses				
4351.1 Legislative Day Printing/Postage	3.20	2,550.00	-2,546.80	0.13 %
4351.2 Legislative Day Travel		20.00	-20.00	
4351.3 Legislative Day F&B		4,000.00	-4,000.00	
4351.5 Legislative Day Supplies		900.00	-900.00	
Total 4351 Legislative Day Expenses	3.20	7,470.00	-7,466.80	0.04 %
Total 4300 Meetings Expense	137,407.88	191,381.00	-53,973.12	71.80 %
4350 Special Events Expenses				
4353 Tri-State Conference Expense	262.45		262.45	
Total 4350 Special Events Expenses	262.45		262.45	

4400 Insurance

BUDGET VS. ACTUALS: FY 2019-2020 - FY20 P&L

July 2019 - June 2020

	TOTAL			
	ACTUAL	BUDGET	OVER BUDGET	% OF BUDGET
4401 Business Insurance	630.00	650.00	-20.00	96.92 %
4402 Workers Comp Insurance	1,487.50	700.00	787.50	212.50 %
4403 Auto Insurance	2,539.50	2,520.00	19.50	100.77 %
4404 Directors & Officers Liability	1,528.00	1,800.00	-272.00	84.89 %
4405 ERISA Retirement Insurance	90.00		90.00	
Total 4400 Insurance	6,275.00	5,670.00	605.00	110.67 %
4500 Office Supplies and Expenses				
4501 Supplies	3,309.33	6,200.00	-2,890.67	53.38 %
4502 Copier Supplies/Equipment	10,810.65	14,250.00	-3,439.35	75.86 %
4502.1 Interest Paid - Copier Lease	206.40		206.40	
Total 4502 Copier Supplies/Equipment	11,017.05	14,250.00	-3,232.95	77.31 %
4503 Office Expense/Gifts	1,040.12	360.00	680.12	288.92 %
Total 4500 Office Supplies and Expenses	15,366.50	20,810.00	-5,443.50	73.84 %
4600 Office/Admin Expense				
4601 Bank Monthly Charges	495.40	600.00	-104.60	82.57 %
4602 CC Transaction Fees	9,104.79	14,400.00	-5,295.21	63.23 %
4603 Internet Services	2,043.80	3,180.00	-1,136.20	64.27 %
4604 Printing		500.00	-500.00	
4605 Postage	146.30	360.00	-213.70	40.64 %
4606 Rent	41,792.43	41,760.00	32.43	100.08 %
4607 Advertising	185.00		185.00	
4608 Telephone	6,932.62	8,400.00	-1,467.38	82.53 %
4609 Other Misc Svc Costs	1,675.68		1,675.68	
4610 Investment Acct Bank Fees	275.00		275.00	
Total 4600 Office/Admin Expense	62,651.02	69,200.00	-6,548.98	90.54 %
4900 Board Expenses	3,522.00	3,200.00	322.00	110.06 %
4910 Prof Dev/Meetings	1,190.77	1,100.00	90.77	108.25 %
4920 Lobbying Expenses	4,673.30	2,700.00	1,973.30	173.09 %
4940 Tenant Improvements	3,510.00	1,200.00	2,310.00	292.50 %
5000 Committee Expenses	893.28	750.00	143.28	119.10 %
5100 Member-Related (non-travel)	2,063.63	2,000.00	63.63	103.18 %
5210 Dues/Subscriptions				
5211 Publication Subscriptions	7,525.00	3,850.00	3,675.00	195.45 %
5212 Prof Memberships	2,145.00	2,200.00	-55.00	97.50 %
5213 Subscriptions	9,216.73	9,000.00	216.73	102.41 %
Total 5210 Dues/Subscriptions	18,886.73	15,050.00	3,836.73	125.49 %
5520 Professional Services				
5521 Legal	3,849.50	10,000.00	-6,150.50	38.50 %
5522 Accountant	14,834.05	10,000.00	4,834.05	148.34 %
5523 Computer/IT	8,831.76	5,900.00	2,931.76	149.69 %
5524 Internet Survey	1,876.00	1,500.00	376.00	125.07 %
5525 Public Relations	60,292.50	64,800.00	-4,507.50	93.04 %

### BUDGET VS. ACTUALS: FY 2019-2020 - FY20 P&L

July 2019 - June 2020

	TOTAL				
	ACTUAL	BUDGET	OVER BUDGET	% OF BUDGET	
Total 5520 Professional Services	89,683.81	92,200.00	-2,516.19	97.27 %	
5600 Travel Expenses					
5601 ACEC/NACEC Travel Expenses	6,519.52	11,000.00	-4,480.48	59.27 %	
5604 Legislative Travel Expense	2,907.76	3,000.00	-92.24	96.93 %	
5605 Staff/Membership Related Travel	1,581.11	3,600.00	-2,018.89	43.92 %	
Total 5600 Travel Expenses	11,008.39	17,600.00	-6,591.61	62.55 %	
5610 Auto Expenses					
5611 Vehicle Maintenance	218.55	180.00	38.55	121.42 %	
5612 Vehicle Lease	5,779.73	6,312.00	-532.27	91.57 %	
5613 Vehicle Gas/Tolls/Parking	1,130.10	900.00	230.10	125.57 %	
Total 5610 Auto Expenses	7,128.38	7,392.00	-263.62	96.43 %	
6010 Depreciation Expense	2,091.54		2,091.54		
Total Expenditures	\$642,686.16	\$738,395.00	\$ -95,708.84	87.04 %	
NET OPERATING REVENUE	\$93,704.12	\$21,935.00	\$71,769.12	427.19 %	
Other Expenditures					
Reconciliation Discrepancies-1	0.00		0.00		
Total Other Expenditures	\$0.00	\$0.00	\$0.00	0.00%	
NET OTHER REVENUE	\$0.00	\$0.00	\$0.00	0.00%	
NET REVENUE	\$93,704.12	\$21,935.00	\$71,769.12	427.19 %	

### STATEMENT OF ACTIVITY COMPARISON

		TOTAL		
	JUL 2019 - MAY 2020	JUL 2018 - MAY 2019 (PY)	CHANGE	% CHANGE
Revenue				
3000 Dues Income				
3001 Base ACEC/PA Dues	56,000.00	54,500.00	1,500.00	2.75 %
3002 ACEC/PA Dues	370,023.79	345,859.91	24,163.88	6.99 %
3003 Affiliate Dues	35,298.00	29,097.50	6,200.50	21.31 %
Total 3000 Dues Income	461,321.79	429,457.41	31,864.38	7.42 %
3009 ACEC BIT Royalty	1,560.00	1,600.00	-40.00	-2.50 %
3015 Member Directory Income	5,200.00		5,200.00	
3300 Meetings				
3301 Central Chapter Meeting	15,780.00	20,314.00	-4,534.00	-22.32 %
3302 Eastern Chapter Meeting	27,990.00	31,854.90	-3,864.90	-12.13 %
3303 Western Chapter Meeting	34,150.08	40,101.90	-5,951.82	-14.84 %
3304 Govt Affairs Breakfast	20,795.95	19,725.00	1,070.95	5.43 %
3305 Annual Meeting				
3305.1 Annual Meeting Sponsorships	0.00	5,275.00	-5,275.00	-100.00 %
3305.2 Annual Meeting Registrations	0.00	31,845.00	-31,845.00	-100.00 %
3305.4 Annual Meeting Excursion		150.00	-150.00	-100.00 %
Total 3305 Annual Meeting	0.00	37,270.00	-37,270.00	-100.00 %
3306 Spring Conference				
3306.1 Spring Conference Sponsorships	0.00	13,999.00	-13,999.00	-100.00 %
3306.2 Spring Conference Registrations	0.00	30,209.00	-30,209.00	-100.00 %
Total 3306 Spring Conference	0.00	44,208.00	-44,208.00	-100.00 %
3307 ACEC/PA Fall Conference				
3307.1 Fall Conference Sponsorships	15,417.00	9,200.00	6,217.00	67.58 %
3307.2 Fall Conference Registrations	37,652.95	26,153.75	11,499.20	43.97 %
Total 3307 ACEC/PA Fall Conference	53,069.95	35,353.75	17,716.20	50.11 %
3308 Diamond Awards				
3308.1 Diamond Awards Sponsorships	16,320.00	21,160.00	-4,840.00	-22.87 %
3308.2 Diamond Awards Registrations	37,450.00	37,235.00	215.00	0.58 %
3308.3 Diamond Awards Project Submission Fee	14,700.00	12,300.00	2,400.00	19.51 %
Total 3308 Diamond Awards	68,470.00	70,695.00	-2,225.00	-3.15 %
3309 Scholarship Golf Outing				
3309.1 Golf Outing Sponsorships	12,520.00	11,380.00	1,140.00	10.02 %
3309.2 Golf Outing Registrations	13,490.00	10,810.00	2,680.00	24.79 %
3309.3 Golf Outing Mulligans/Raffle	4,392.00	4,410.00	-18.00	-0.41 %
Total 3309 Scholarship Golf Outing	30,402.00	26,600.00	3,802.00	14.29 %
3403 Legislative Day	0.00	4,500.00	-4,500.00	-100.00 %
Total 3300 Meetings	250,657.98	330,622.55	-79,964.57	-24.19 %

### STATEMENT OF ACTIVITY COMPARISON

		TOTAL		
	JUL 2019 - MAY 2020	JUL 2018 - MAY 2019 (PY)	CHANGE	% CHANGE
3400 Special Events				
3405 Tri-State Conference	14,000.00		14,000.00	
Total 3400 Special Events	14,000.00		14,000.00	
3900 Investment Income				
3901 Interest	145.31	2,992.78	-2,847.47	-95.14 %
3901.1 Interest from Money Market Account	17.45		17.45	
Total 3901 Interest	162.76	2,992.78	-2,830.02	-94.56 %
3902 Dividends	2,680.73	974.45	1,706.28	175.10 %
Total 3900 Investment Income	2,843.49	3,967.23	-1,123.74	-28.33 %
3951 Misc Income	807.02	785.05	21.97	2.80 %
Total Revenue	\$736,390.28	\$766,432.24	\$ -30,041.96	-3.92 %
GROSS PROFIT	\$736,390.28	\$766,432.24	\$ -30,041.96	-3.92 %
Expenditures				
4000 Payroll Expenditures				
4001 Salaries	237,304.37	182,072.79	55,231.58	30.33 %
4002 Payroll Taxes	14,563.59	15,266.86	-703.27	-4.61 %
4003 Employee Benefits	13,859.30	9,212.17	4,647.13	50.45 %
4004 Retirement	6,938.89	6,703.24	235.65	3.52 %
4005 Payroll Fees	667.00	533.25	133.75	25.08 %
Total 4000 Payroll Expenditures	273,333.15	213,788.31	59,544.84	27.85 %
4300 Meetings Expense				
4301 Prior Year AM Expense		0.00	0.00	
4302 Central Chapter Mtg Expense				
4302.2 Central Chapter Mtg Travel	17.90	57.40	-39.50	-68.82 %
4302.3 Central Chapter Mtg F&B	4,815.72	9,704.20	-4,888.48	-50.37 %
4302.4 Central Chapter Mtg AV/Rm Rental		690.49	-690.49	-100.00 %
Total 4302 Central Chapter Mtg Expense	4,833.62	10,452.09	-5,618.47	-53.75 %
4303 Eastern Chapter Mtg Expense				
4303.2 Eastern Chapter Mtg Travel	109.90	172.86	-62.96	-36.42 %
4303.3 Eastern Chapter Mtg F&B	10,695.48	15,216.87	-4,521.39	-29.71 %
4303.4 Eastern Chapter Mtg AV/Rm Rental	1,399.20	903.12	496.08	54.93 %
Total 4303 Eastern Chapter Mtg Expense	12,204.58	16,292.85	-4,088.27	-25.09 %

### STATEMENT OF ACTIVITY COMPARISON

		TOTAL		
	JUL 2019 - MAY 2020	JUL 2018 - MAY 2019 (PY)	CHANGE	% CHANGE
4304 Western Chapter Mtg Expense				
4304.2 Western Chapter Mtg Travel	449.87	542.29	-92.42	-17.04 %
4304.3 Western Chapter Mtg F&B	16,434.36	18,666.83	-2,232.47	-11.96 %
4304.4 Western Chapter Mtg AV/Rm Rental		400.00	-400.00	-100.00 %
Total 4304 Western Chapter Mtg Expense	16,884.23	19,609.12	-2,724.89	-13.90 %
4305 Govt Affairs Bfast Expense				
4305.2 Govt Affairs Bfast Travel	16.53	59.28	-42.75	-72.12 %
4305.3 Govt Affairs Bfast F&B	5,792.22	11,151.62	-5,359.40	-48.06 %
4305.4 Govt Affairs Bfast AV/Rm Rental		931.75	-931.75	-100.00 %
Total 4305 Govt Affairs Bfast Expense	5,808.75	12,142.65	-6,333.90	-52.16 %
4306 Diamond Awards Expense				
4306.1 Awards Expense	1,927.85	1,559.88	367.97	23.59 %
4306.2 Diamond Awards Travel	240.43	177.78	62.65	35.24 %
4306.3 Diamond Awards F&B	31,113.74	32,603.74	-1,490.00	-4.57 %
4306.4 Diamond Awards AV/Rm Rental	10,931.65	10,444.99	486.66	4.66 %
4306.5 Diamond Awards Supplies/Misc.	6,030.03	7,289.31	-1,259.28	-17.28 %
Total 4306 Diamond Awards Expense	50,243.70	52,075.70	-1,832.00	-3.52 %
4307 Annual Meeting Expense				
4307.2 Annual Meeting Travel	667.38	2,299.37	-1,631.99	-70.98 %
4307.3 Annual Meeting F&B	0.00	18,101.10	-18,101.10	-100.00 %
4307.4 Annual Meeting AV/Rm Rental		1,000.00	-1,000.00	-100.00 %
4307.5 Annual Meeting Supplies		811.29	-811.29	-100.00 %
4307.6 Annual Meeting Activities		4,469.55	-4,469.55	-100.00 %
Total 4307 Annual Meeting Expense	667.38	26,681.31	-26,013.93	-97.50 %
4308 Spring Conference Expense				
4308.2 Spring Conference Travel		175.00	-175.00	-100.00 %
4308.3 Spring Conference F&B		17,620.31	-17,620.31	-100.00 %
4308.4 Spring Conference AV/Rm Rental		5,199.40	-5,199.40	-100.00 %
4308.5 Spring Conference Supplies		51.04	-51.04	-100.00 %
4308.7 Spring Conference Speaker		2,000.00	-2,000.00	-100.00 %
Total 4308 Spring Conference Expense		25,045.75	-25,045.75	-100.00 %
4309 ACEC/PA Fall Conference Expense				
4309.2 Fall Conference Travel	31.39	17.85	13.54	75.85 %
4309.3 Fall Conference F&B	13,643.24	10,111.95	3,531.29	34.92 %
4309.4 Fall Conference AV/Rm Rental	3,460.90	1,609.08	1,851.82	115.09 %
4309.5 Fall Conference Supplies	165.92	965.31	-799.39	-82.81 %
Total 4309 ACEC/PA Fall Conference Expense	17,301.45	12,704.19	4,597.26	36.19 %

### STATEMENT OF ACTIVITY COMPARISON

		TOTAL		
	JUL 2019 - MAY 2020	JUL 2018 - MAY 2019 (PY)	CHANGE	% CHANGE
4310 Scholarship Golf Outing Expense				
4310.1 Scholarship Gift Given	12,000.00	12,500.00	-500.00	-4.00 %
4310.2 Golf Outing Travel	82.01	36.82	45.19	122.73 %
4310.3 Golf Outing F&B	4,675.30	4,378.13	297.17	6.79 %
4310.4 Golf Outing Green/Cart Fees	4,480.00	3,432.00	1,048.00	30.54 %
4310.5 Golf Outing Supplies	2,471.93	2,131.43	340.50	15.98 %
4310.6 Other Golf Outing Expenses	1,826.00	1,865.00	-39.00	-2.09 %
4310.8 Golf Outing Staff Time	3,925.73		3,925.73	
Total 4310 Scholarship Golf Outing Expense	29,460.97	24,343.38	5,117.59	21.02 %
4351 Legislative Day Expenses				
4351.1 Legislative Day Printing/Postage	3.20	5,880.96	-5,877.76	-99.95 %
4351.2 Legislative Day Travel		10.06	-10.06	-100.00 9
4351.3 Legislative Day F&B		3,796.42	-3,796.42	-100.00 9
4351.5 Legislative Day Supplies		937.37	-937.37	-100.00 9
Total 4351 Legislative Day Expenses	3.20	10,624.81	-10,621.61	-99.97 9
Total 4300 Meetings Expense	137,407.88	209,971.85	-72,563.97	-34.56 9
4350 Special Events Expenses				
4353 Tri-State Conference Expense	262.45		262.45	
Total 4350 Special Events Expenses	262.45		262.45	
4400 Insurance				
4401 Business Insurance	630.00		630.00	
4402 Workers Comp Insurance	1,487.50	693.56	793.94	114.47 9
4403 Auto Insurance	2,539.50	1,378.21	1,161.29	84.26 9
4404 Directors & Officers Liability	1,528.00		1,528.00	
4405 ERISA Retirement Insurance	90.00		90.00	
Total 4400 Insurance	6,275.00	2,071.77	4,203.23	202.88
4500 Office Supplies and Expenses				
4501 Supplies	3,309.33	2,855.61	453.72	15.89 9
4502 Copier Supplies/Equipment	10,810.65	3,925.93	6,884.72	175.37 9
4502.1 Interest Paid - Copier Lease	206.40		206.40	
Total 4502 Copier Supplies/Equipment	11,017.05	3,925.93	7,091.12	180.62 9
4503 Office Expense/Gifts	1,040.12	440.17	599.95	136.30 %
Total 4500 Office Supplies and Expenses	15,366.50	7,221.71	8,144.79	112.78 9
4600 Office/Admin Expense				
4601 Bank Monthly Charges	455.45	589.45	-134.00	-22.73
4602 CC Transaction Fees	9,104.79	13,406.03	-4,301.24	-32.08 9
4603 Internet Services	2,043.80	2,923.74	-879.94	-30.10 9
4605 Postage	146.30	388.10	-241.80	-62.30 9

### STATEMENT OF ACTIVITY COMPARISON

		TOTAL		
	JUL 2019 - MAY 2020	JUL 2018 - MAY 2019 (PY)	CHANGE	% CHANGE
4606 Rent	38,252.39	37,577.87	674.52	1.79 %
4607 Advertising	185.00		185.00	
4608 Telephone	6,932.62	6,596.45	336.17	5.10 %
4609 Other Misc Svc Costs	1,675.68	35.00	1,640.68	4,687.66 %
4610 Investment Acct Bank Fees	275.00	125.00	150.00	120.00 %
Total 4600 Office/Admin Expense	59,071.03	61,641.64	-2,570.61	-4.17 %
4900 Board Expenses	3,522.00	2,769.10	752.90	27.19 %
4910 Prof Dev/Meetings	1,190.77	2,538.34	-1,347.57	-53.09 %
4920 Lobbying Expenses	4,006.63	1,664.01	2,342.62	140.78 %
4940 Tenant Improvements	3,510.00		3,510.00	
5000 Committee Expenses	893.28	649.60	243.68	37.51 %
5100 Member-Related (non-travel)	2,063.63	3,500.00	-1,436.37	-41.04 %
5210 Dues/Subscriptions				
5211 Publication Subscriptions	7,525.00	4,903.00	2,622.00	53.48 %
5212 Prof Memberships	2,145.00	2,145.00	0.00	0.00 %
5213 Subscriptions	9,216.73	9,089.17	127.56	1.40 %
Total 5210 Dues/Subscriptions	18,886.73	16,137.17	2,749.56	17.04 %
5520 Professional Services				
5521 Legal	3,849.50	20,163.50	-16,314.00	-80.91 %
5522 Accountant	14,559.05	36,508.58	-21,949.53	-60.12 %
5523 Computer/IT	8,723.96	6,811.19	1,912.77	28.08 %
5524 Internet Survey	1,876.00		1,876.00	
5525 Public Relations	55,292.50	55,000.00	292.50	0.53 %
Total 5520 Professional Services	84,301.01	118,483.27	-34,182.26	-28.85 %
5600 Travel Expenses				
5601 ACEC/NACEC Travel Expenses	6,519.52	6,214.49	305.03	4.91 %
5602 ACEC/PA Presidents Travel		713.83	-713.83	-100.00 %
5604 Legislative Travel Expense	2,907.76	2,418.41	489.35	20.23 %
5605 Staff/Membership Related Travel	1,581.11	470.76	1,110.35	235.86 %
Total 5600 Travel Expenses	11,008.39	9,817.49	1,190.90	12.13 %
5610 Auto Expenses				
5611 Vehicle Maintenance	218.55	163.64	54.91	33.56 %
5612 Vehicle Lease	5,779.73	7,423.06	-1,643.33	-22.14 %
5613 Vehicle Gas/Tolls/Parking	1,130.10	814.45	315.65	38.76 %
Total 5610 Auto Expenses	7,128.38	8,401.15	-1,272.77	-15.15 %
6010 Depreciation Expense	2,091.54	3,937.96	-1,846.42	-46.89 %
otal Expenditures	\$630,318.37	\$662,593.37	\$ -32,275.00	-4.87 %
ET OPERATING REVENUE	\$106,071.91	\$103,838.87	\$2,233.04	2.15 %

STATEMENT OF ACTIVITY COMPARISON

	TOTAL						
	JUL 2019 - MAY 2020	JUL 2018 - MAY 2019 (PY)	CHANGE	% CHANGE			
Other Expenditures							
8000 Gain/Loss on Asset Disposal		8,027.95	-8,027.95	-100.00 %			
Reconciliation Discrepancies-1	0.00	0.00	0.00				
Total Other Expenditures	\$0.00	\$8,027.95	\$ -8,027.95	-100.00 %			
NET OTHER REVENUE	\$0.00	\$ -8,027.95	\$8,027.95	100.00 %			
NET REVENUE	\$106,071.91	\$95,810.92	\$10,260.99	10.71 %			

### STATEMENT OF FINANCIAL POSITION COMPARISON

As of May 31, 2020

		TOTAL		
	AS OF MAY 31, 2020	AS OF MAY 31, 2019 (PY)	CHANGE	% CHANGE
ASSETS				
Current Assets				
Bank Accounts				
1604 Merrill Edge Money Market	0.00	43,172.88	-43,172.88	-100.00 %
4135 Scholarship Account	26,967.85	25,520.19	1,447.66	5.67 %
5407 Wells Fargo Checking	187,691.88	112,029.29	75,662.59	67.54 %
9758 Wells Fargo Money Market	129,936.89	78,126.52	51,810.37	66.32 %
Total Bank Accounts	\$344,596.62	\$258,848.88	\$85,747.74	33.13 %
Accounts Receivable				
1200 *Accounts Receivable	1,178.90	0.00	1,178.90	
1201 Allowance for Bad Debts	0.00	0.00	0.00	
Total Accounts Receivable	\$1,178.90	\$0.00	\$1,178.90	0.00%
Other Current Assets				
1010C1 Unrealized G (L) ML Reserved	796.06	1,266.54	-470.48	-37.15 %
1010D1 Unrealized G (L)Wells Fargo-Inv Reserved	-6,194.42	-1,134.63	-5,059.79	-445.94 %
1010R Investment Acct - cash reclass	0.00	0.00	0.00	
1010SN Investment acct - cash portion	0.00	0.00	0.00	
1210 Prepaid Expenses	0.00	0.00	0.00	
1210.1 Prepaid Meetings and Events	3,921.25	7,000.00	-3,078.75	-43.98 %
1210.2 Prepaid Insurance	180.00		180.00	
Total 1210 Prepaid Expenses	4,101.25	7,000.00	-2,898.75	-41.41 %
1499 Undeposited Funds	0.00	0.00	0.00	
3210 Scholarship Fund - check deposits	0.00	0.00	0.00	
Total Other Current Assets	\$ -1,297.11	\$7,131.91	\$ -8,429.02	-118.19 %
Total Current Assets	\$344,478.41	\$265,980.79	\$78,497.62	29.51 %
Fixed Assets				
1062 Office Equipment	0.00	0.00	0.00	
1062A Original Cost	21,991.06	14,064.06	7,927.00	56.36 %
1062B Accumulated Depreciation	-15,125.33	-9,857.42	-5,267.91	-53.44 %
Total 1062 Office Equipment	6,865.73	4,206.64	2,659.09	63.21 %
Total Fixed Assets	\$6,865.73	\$4,206.64	\$2,659.09	63.21 %
TOTAL ASSETS	\$351,344.14	\$270,187.43	\$81,156.71	30.04 %

### STATEMENT OF FINANCIAL POSITION COMPARISON

As of May 31, 2020

		TOTAL		
	AS OF MAY 31, 2020	AS OF MAY 31, 2019 (PY)	CHANGE	% CHANGE
LIABILITIES AND EQUITY				
Liabilities				
Current Liabilities				
Accounts Payable				
2200 *Accounts Payable	88.81	9,087.74	-8,998.93	-99.02 %
Total Accounts Payable	\$88.81	\$9,087.74	\$ -8,998.93	-99.02 %
Other Current Liabilities				
2206 Prepaid Dues	0.00	0.00	0.00	
2206.1 Prepaid Firm Dues	0.00	0.00	0.00	
2206.2 Prepaid Index Dues	0.00	0.00	0.00	
2206.3 Prepaid ACEC Dues	0.00	0.00	0.00	
2206.4 Prepaid Affiliate Dues	0.00	0.00	0.00	
Total 2206 Prepaid Dues	0.00	0.00	0.00	
2209 PAC Clearing Account	0.00	0.00	0.00	
2210 Due to PAC	0.00	0.00	0.00	
2211 Deferred Income	18,308.00	4,200.00	14,108.00	335.90 %
2502 Capital Lease Obligation	3,952.40		3,952.40	
25600 Dues Owed to National	0.00	0.00	0.00	
25610 Dues Owed to National - Current	156.42	0.00	156.42	
25620 Dues Owed to National - Past Due	25,549.04	31,549.04	-6,000.00	-19.02 %
Total 25600 Dues Owed to National	25,705.46	31,549.04	-5,843.58	-18.52 %
25700 Accrued Payroll and Taxes	6,226.60	6,226.60	0.00	0.00 %
25800 ACCRUED VACATION	26,113.82	10,415.27	15,698.55	150.73 %
3315 Scholarship Donations	1,000.00	500.00	500.00	100.00 %
PA Department of Revenue Payable	0.00	0.00	0.00	
Total Other Current Liabilities	\$81,306.28	\$52,890.91	\$28,415.37	53.72 %
Total Current Liabilities	\$81,395.09	\$61,978.65	\$19,416.44	31.33 %
Total Liabilities	\$81,395.09	\$61,978.65	\$19,416.44	31.33 %
Equity				
2900 Opening Bal Equity	0.00	0.00	0.00	
2960 Retained Earnings	138,356.32	112,397.86	25,958.46	23.10 %
3100 Scholarship (Golf Outing) Restricted Net Assets	25,520.82		25,520.82	
Net Revenue	106,071.91	95,810.92	10,260.99	10.71 %
Total Equity	\$269,949.05	\$208,208.78	\$61,740.27	29.65 %
TOTAL LIABILITIES AND EQUITY	\$351,344.14	\$270,187.43	\$81,156.71	30.04 %

## Consulting Engineers of Pennsylvania PAC

### STATEMENT OF ACTIVITY

January - May, 2020

	TOTAL
Revenue	
4001 Contributions	10,400.00
Total Revenue	\$10,400.00
GROSS PROFIT	\$10,400.00
Expenditures	
6002 CC Fees	152.15
6003 Legal & Professional Services	907.97
Total Expenditures	\$1,060.12
NET OPERATING REVENUE	\$9,339.88
NET REVENUE	\$9,339.88

## Consulting Engineers of Pennsylvania PAC

### STATEMENT OF FINANCIAL POSITION

As of May 31, 2020

	TOTAL
ASSETS	
Current Assets	
Bank Accounts	
1001 Wells Fargo Checking	17,432.29
Total Bank Accounts	\$17,432.29
Total Current Assets	\$17,432.29
TOTAL ASSETS	\$17,432.29
LIABILITIES AND EQUITY	
Liabilities	
Current Liabilities	
Accounts Payable	
Accounts Payable (A/P)	296.67
Total Accounts Payable	\$296.67
Total Current Liabilities	\$296.67
Total Liabilities	\$296.67
Equity	
Retained Earnings	7,795.74
Net Revenue	9,339.88
Total Equity	\$17,135.62
TOTAL LIABILITIES AND EQUITY	\$17,432.29

## PA Consulting Engineers PAC

### STATEMENT OF ACTIVITY

January - May, 2020

	TOTAL
Revenue	
Total Revenue	
GROSS PROFIT	\$0.00
Expenditures	
6000 General & Administrative	
6003 Legal & Professional Services	3,660.90
Total 6000 General & Administrative	3,660.90
Total Expenditures	\$3,660.90
NET OPERATING REVENUE	\$ -3,660.90
NET REVENUE	\$ -3,660.90

## PA Consulting Engineers PAC

### STATEMENT OF FINANCIAL POSITION

As of May 31, 2020

TOTAL LIABILITIES AND EQUITY	\$56,825.80
Total Equity	\$56,825.80
Net Revenue	-3,660.90
3000 Retained Earnings	60,486.70
Equity	
Total Liabilities	
LIABILITIES AND EQUITY	
TOTAL ASSETS	\$56,825.80
Total Current Assets	\$56,825.80
Total Other Current Assets	\$0.00
1200 Bank Clearing Account	0.00
Other Current Assets	
Total Bank Accounts	\$56,825.80
1001 Wells Fargo Checking	56,825.80
Bank Accounts	
Current Assets	
ASSETS	
	TOTAL

American Council of Engin	eering Compar	nies of Pennsyl	vania				
	5/31/2020	2019-2020 YE Forecast	2019-20 Budget	2020-21 Budget	Leeann's assumption 5.08.2020	Treasurer Disc. 5.13.2020	Fin. Comm 5.22.2020
Revenue 3000 Dues Income							
Sooo Dues income					110 total firms	\$500x108 (5 new	
3001 Base ACEC/PA Dues	56,000.00	56,000.00	57,500.00		@\$500 (112)	firms)	
3002 ACEC/PA Dues	370,023.79	370,023.79	356,070.00	338,500.00	10% reduction	reduction	
					add 6; lose 3 companies (22		
3003 Affiliate Dues	35,298.00	35,298.00	36,875.00	38,825.00	total w/several		
Total 3000 Dues Income	\$ 461,321.79		\$ 450,445.00				
3009 ACEC BIT Royalty	1,560.00	1,560.00	1,200.00	1,500.00			
	F 200 00	E 200.00		1 000 00	2020 will be 6		
3015 Member Directory Income 3300 Meetings	5,200.00	5,200.00		1,000.00	month only		
						Sept/Oct virtual;	
3301 Central Chapter Meeting	15,780.00	15,780.00	16,250.00	10,900.00	55 B/E, reduce 10%	reduce location fee \$32 avg meal; 110x35+165x65	
3302 Eastern Chapter Meeting	27,990.00	27,990.00	27,300.00	18,150.00	55 B/E, reduce 10%	Sept/Oct virtual; reduce location fee \$32 avg meal; Sept/Oct virtual;	
3303 Western Chapter Meeting	34,150.08	34,150.08	27,300.00	20,150.00	55 B/E, reduce 10%	reduce location fee \$32 avg meal;	
3304 Govt Affairs Breakfast 3305 Annual Meeting	20,795.95	20,795.95	16,250.00	11,700.00	55 B/E, reduce 10%	Sept/Oct virtual; reduce location fee \$32 avg meal;	
3305.1 Annual Meeting					consistent		
Sponsorships	0.00	0.00	8,000.00	7,500.00	sponsors		
3305.2 Annual Meeting	0.00	0.00	25 975 00	24.075.00	maintained;		
Registrations Total 3305 Annual Meeting	0.00 \$ 0.00		25,875.00 \$ 33,875.00	'	covers costs only		
3306 Spring Conference	¥ 0.00	φ 0.00	φ 00,010.00	φ 01,070.00			
3306.1 Spring Conference							
Sponsorships 3306.2 Spring Conference	0.00	0.00	14,500.00	13,050.00	10% reduced; 10% reduced; added in sponsor		
Registrations	0.00	0.00	31,835.00	29,000.00	reg		
Total 3306 Spring Conference	\$ 0.00				ŭ		
3307 ACEC/PA Fall Conference							
3307.1 Fall Conference 3307.2 Fall Conference	15,417.00	15,417.00	9,000.00	11,550.00	10% reduced; 10% reduced; added in sponsor	25% reduction	
Registrations	37,652.95	37,652.95	27,750.00	28,238.00	reg	25% reduction	
Total 3307 ACEC/PA Fall	\$ 53,069.95						
3308 Diamond Awards	40,000,000	10.000.00		40.000.00			
3308.1 Diamond Awards 3308.2 Diamond Awards	16,320.00	16,320.00	20,000.00	16,000.00	maintained 10% reduced; added in sponsor		
Registrations 3308.3 Diamond Awards	37,450.00		38,085.00		registrations 45 submissions		
Project Submission Fee Total 3308 Diamond Awards	14,700.00 \$ 68,470.00				@300		
3309 Scholarship Golf Outing	φ 00,470.00	φ 00,470.00	φ 07,000.00	ψ 04,000.00			
3309.1 Golf Outing	12,520.00	12,520.00			cxl		
3309.2 Golf Outing	13,490.00	13,490.00	10,740.00	0			

							add to show
3309.3 Golf Outing					min scholarship		transaction from
Mulligans/Raffle/(Transfer)	4,392.00	4,392.00	4,900.00	2500	\$2500 transfer		restricted
Total 3309 Scholarship Golf	\$ 30,402.00	\$ 30,402.00	,		\$2000 trailoioi		
3403 Legislative Day	0.00	0.00	7.500.00	7,500.00	maintained		
Total 3300 Meetings	\$ 250,657.98	\$ 250,657.98	,	\$ 248,313.00			
3400 Special Events	\$ 200,007.00	÷ 200,001.00	+ 000,000100	¢ 2 10,0 10100			
3405 Tri-State Conference	14,000.00	14,000.00		0			
Total 3400 Special Events	\$ 14,000.00	\$ 14,000.00	\$ 0.00	\$ 0.00			
3900 Investment Income	\$ 11,000100	<i> </i>	÷ 0.00	* 0.00			
3901 Interest	145.31	147.00	1,200.00				
3901.1 Interest from Money			.,200100				
Market Account	17.45	20.00	0.00	600.00	0.0050%		
Total 3901 Interest	\$ 162.76			\$ 600.00	0.000070		
3902 Dividends	2,680.73	2,680.73	600.00	0			
Total 3900 Investment Income	\$ 2,843.49	\$ 2,847.73		\$ 600.00			
3951 Misc Income	807.02	807.02	,	900	cc fees for dues		
Total Revenue	\$ 736,390.28	\$ 736,394.52	\$ 760,330.00	\$ 683,638.00			
Gross Profit	\$ 736,390.28	\$ 736,394.52	\$ 760,330.00	\$ 683,638.00			
Expenditures		. ,	. ,	. ,			
4000 Payroll Expenditures							
• • • • • •					1st budget 5%	2nd removed	
4001 Salaries	237,304.37	259,000.00	256,800.00	257,300.00	increases	salary increases	
					reduce 10K	-	added CARES
4002 Payroll Taxes	14,563.59	11,000.00	25,200.00	19,250.00			ACT back in
-					5.9% inc health &		
4003 Employee Benefits	13,859.30	13,860.00	14,400.00	16,800.00	other benefits		
4004 Retirement	6,938.89	8,825.00	10,272.00	10,680.00	3 persons		
4005 Payroll Fees	667.00	845.00	720.00	720.00			
Total 4000 Payroll Expenditures	\$ 273,333.15	\$ 293,530.00	\$ 307,392.00	\$ 304,750.00			
4015 Member Directory Expenses		750.00	750.00	500.00			
4300 Meetings Expense							
4302 Central Chapter Mtg							
4302.2 Central Chapter Mtg	17.90	17.90	50.00	12.00	reduced		
4302.3 Central Chapter Mtg					costs not shared	events; cxl fees	
F&B	4,815.72	4,815.72	5,985.00	5,100.00	with GA	possible	
4302.4 Central Chapter Room						events; cxl fees	
Rental	0.00	0.00		1,990.00		possible	
Total 4302 Central Chapter Mtg	\$ 4,833.62	\$ 4,833.62	\$ 6,035.00	\$ 7,102.00			
4303 Eastern Chapter Mtg							
4303.2 Eastern Chapter Mtg	109.90	109.90	210.00	100.00	reduced		
4303.3 Eastern Chapter Mtg						events; cxl fees	
F&B	10,695.48	10,695.48	14,280.00	9,800.00		possible	
4303.4 Eastern Chapter Mtg	4 000 00	4 000 00	4 050 00	4 000 00		events; cxl fees	
AV/Rm Rental	1,399.20	1,399.20		1,000.00		possible	
Total 4303 Eastern Chapter Mtg	\$ 12,204.58	\$ 12,204.58	\$ 15,540.00	\$ 10,900.00			
4304 Western Chapter Mtg 4304.2 Western Chapter Mtg	440.07	440.97	270.00	220.00	raduaad		
4304.2 Western Chapter Mtg 4304.3 Western Chapter Mtg	449.87	449.87	270.00	320.00	reduced Sept & Oct		
F&B	16,434.36	16,434.36	13,200.00	6,920.00	(100@34.60)		
Total 4304 Western Chapter Mtg	<b>\$ 16,884.23</b>	<b>16,434.30</b> <b>\$ 16,884.23</b>	\$ 13,470.00	\$ 7,240.00	(100@34.00)		
4305 Govt Affairs Bfast	\$ 10,004.25	φ 10,004.25	\$ 13,470.00	φ 7,240.00			
4305.2 Govt Affairs Blast	16.53	16.53	0.00	10.50	reduced		
	10.00	10.00	0.00	10.00	costs not shared	events; cxl fees	
4305.3 Govt Affairs Bfast F&B	5,792.22	5,792.22	4,125.00	3,800.00	with CC	possible	
	0,102.22	0,102.22	1,120.00	0,000.00		events; cxl fees	
4305.4 Govt Affairs Room Rental	0.00	0.00	0.00	1,990.00		possible	
Total 4305 Govt Affairs Bfast	\$ 5,808.75			\$ 5,800.50		,	
4306 Diamond Awards Expense	,	,	. ,	,			
4306.1 Awards Expense	1,927.85	1,927.85	2,000.00	2,000.00	standard		
4306.2 Diamond Awards	240.43	240.43	200.00	280.00			
					3% inc avg plus		
					staff lunch		
4306.3 Diamond Awards F&B	31,113.74	31,113.74	32,000.00	32,295.00	Stall lunch		
	31,113.74 10,931.65	31,113.74 10,931.65	32,000.00 10,600.00	32,295.00 10,950.00	Stall funch		
4306.3 Diamond Awards F&B 4306.4 Diamond Awards					new ribbons &		
4306.3 Diamond Awards F&B 4306.4 Diamond Awards 4306.5 Diamond Awards	10,931.65	10,931.65	10,600.00	10,950.00			
4306.3 Diamond Awards F&B 4306.4 Diamond Awards 4306.5 Diamond Awards Supplies/Misc.	10,931.65 6,030.03	10,931.65 6,030.03	10,600.00 8,100.00	10,950.00 8,300.00	new ribbons &		
4306.3 Diamond Awards F&B 4306.4 Diamond Awards 4306.5 Diamond Awards	10,931.65	10,931.65	10,600.00 8,100.00	10,950.00	new ribbons & separate name		

4307.2 Annual Meeting Travel         667.38         667.38         3,000.00         2,800.00           4307.3 Annual Meeting F&B         0.00         0.00         13,000.00         13,870.00           4307.4 Annual Meeting         0.00         0.00         2,500.00         3,500.00           4307.5 Annual Meeting         0.00         0.00         660.00         625.00           4307.6 Annual Meeting         \$ 667.38         \$ 24,600.00         \$ 30,880.00           Total 4307 Annual Meeting         \$ 667.38         \$ 24,600.00         \$ 30,880.00           4308.2 Spring Conference         0.00         0.00         550.00         \$ 30,880.00           4308.4 Spring Conference         0.00         0.00         5750.00         \$ 50.00           4308.5 Spring Conference         0.00         0.00         5,750.00         \$ 585.00           4308.5 Spring Conference         0.00         0.00         \$ 27,085.00         \$ 255.500           4308.7 Spring Conference         0.00         0.00         \$ 27,085.00         \$ 25,55.00           4309 ACEC/PA Fall Conference         0.00         \$ 27,085.00         \$ 20.00         reduced to m           4309.3 Fall Conference F&B         13,643.24         13,643.24         10,316.00         11,970.00	
4307.4 Annual Meeting AV/Rm         0.00         0.00         2,500.00         3,500.00           4307.5 Annual Meeting         0.00         0.00         600.00         625.00           4307.6 Annual Meeting         \$ 667.38         \$ 667.38         \$ 24,600.00         \$ 3,0380.00           4308 Spring Conference	at add to show transaction from
4307.6 Annual Meeting         0.00         0.00         5,500.00         9,585.00           Total 4307 Annual Meeting         \$ 667.38         \$ 667.38         \$ 24,600.00         \$ 30,380.00           4308.2 Spring Conference         0         0         50.00         50.00           4308.3 Spring Conference         0.00         0.00         50.00         50.00           4308.4 Spring Conference         0.00         0.00         18,835.00         17,100.00           4308.5 Spring Conference         0.00         0.00         5,750.00         5,850.00           4308.5 Spring Conference         0.00         0.00         2,000.00         2,000.00           4308.5 Spring Conference         0.00         0.00         2,000.00         2,000.00           4308.5 Spring Conference         0.00         0.00         2,000.00         2,000.00           4308.7 Spring Conference         0.00         9.00         2,000.00         2,000.00           4309.3 Cel/PA Fall Conference         13,643.24         13,643.24         10,316.00         11,970.00         F&B, tax, gr           4309.3 Fall Conference F&B         13,643.24         13,643.24         10,316.00         11,970.00         F&B, tax, gr           4309.4 Fall Conference         165.92	at add to show transaction from
Total 4307 Annual Meeting         \$ 667.38         \$ 24,600.00         \$ 30,380.00           4308 Spring Conference         0.00         0.00         50.00           4308.3 Spring Conference         0.00         0.00         50.00           4308.4 Spring Conference         0.00         0.00         50.00           4308.5 Spring Conference         0.00         0.00         5,750.00         5,850.00           4308.5 Spring Conference         0.00         0.00         5,750.00         5,850.00           4308.7 Spring Conference         0.00         0.00         2,000.00         2,000.00           4309 ACEC/PA Fall Conference         0.00         \$ 27,085.00         \$ 25,555.00           4309.3 Fall Conference Travel         31.39         50.00         20.00           4309.3 Fall Conference F&B         13,643.24         10,316.00         11,970.00         F&B, tax, gr           4309.5 Fall Conference AV/Rm         3,460.90         3,460.90         3,300.00         250.00         250.00           4309.5 Fall Conference         165.92         500.00         250.00         250.00         250.00         56.00           4309.4 Fall Conference         165.92         500.00         250.00         250.00         56.00         56.00	at add to show transaction from
4308 Spring Conference         1         1         1         1         1         1         1         1         1         1         1         1         1         1         1         1         1         1         1         1         1         1         1         1         1         1         1         1         1         1         1         1         1         1         1         1         1         1         1         1         1         1         1         1         1         1         1         1         1         1         1         1         1         1         1         1         1         1         1         1         1         1         1         1         1         1         1         1         1         1         1         1         1         1         1         1         1         1         1         1         1         1         1         1         1         1         1         1         1         1         1         1         1         1         1         1         1         1         1         1         1 <th1< th="">         1         1         <th1< th=""></th1<></th1<>	at add to show transaction from
4308.2 Spring Conference         0.00         0.00         50.00           4308.3 Spring Conference         0.00         0.00         18,835.00         17,100.00           4308.4 Spring Conference         0.00         0.00         5,750.00         5,850.00           AV/Rm Rental         0.00         0.00         5,750.00         5,850.00           4308.5 Spring Conference         0.00         0.00         500.00         2555.00           4308.7 Spring Conference         0.00         0.00         2,000.00         2,000.00           4309.7 Spring Conference         0.00         \$ 27,085.00         \$ 25,555.00            4309.2 Fall Conference Travel         31.39         31.39         50.00         20.00            4309.3 Fall Conference F&B         13,643.24         13,643.24         10,316.00         11,970.00         F&B, tax, gr           4309.4 Fall Conference AV/Rm         3,460.90         3,460.90         3,300.00         250.00             4309.5 Fall Conference         165.92         165.92         500.00         250.00             4309.4 CEC/PA Fall         Conference         165.92         500.00         250.00         <	at add to show transaction from
4308.3 Spring Conference         0.00         0.00         18,835.00         17,100.00           4308.4 Spring Conference         0.00         0.00         5,750.00         5,850.00           AV/Rm Rental         0.00         0.00         5,750.00         5,850.00           4308.5 Spring Conference         0.00         0.00         5,750.00         5,850.00           4308.7 Spring Conference         0.00         0.00         20,000.00         2,000.00           4308.7 Spring Conference         0.00         0.00         2,000.00         2,000.00           4309.2 Fall Conference         9.00         \$ 27,085.00         \$ 25,555.00           4309.3 Fall Conference         13,643.24         10,316.00         11,970.00         reduced to m           4309.3 Fall Conference AV/Rm         3,460.90         3,460.90         1,650.00         3,300.00           4309.4 Fall Conference         165.92         165.92         500.00         250.00           4309.4 Fall Conference         165.92         165.92         500.00         250.00           4309.4 Fall Conference         165.92         165.92         500.00         250.00           4310 Scholarship Golf Outing         \$ 17,301.45         \$ 12,516.00         \$ 15,540.00	at add to show transaction from
4308.4 Spring Conference         0.00         0.00         5,750.00         5,850.00           AV/Rm Rental         0.00         0.00         5,750.00         5,850.00           4308.5 Spring Conference         0.00         0.00         500.00         555.00           4308.7 Spring Conference         0.00         0.00         2,000.00         2,000.00           Total 4308 Spring Conference         0.00         \$ 0.00         \$ 27,085.00         \$ 25,555.00           4309.2 Fall Conference	at add to show transaction from
AV/Rm Rental         0.00         0.00         5,750.00         5,850.00           4308.5 Spring Conference         0.00         0.00         500.00         555.00           4308.7 Spring Conference         0.00         0.00         2,000.00         2,000.00           Total 4308 Spring Conference         \$0.00         \$27,085.00         \$25,555.00         \$25,555.00           4309.2 Fall Conference Travel         31.39         31.39         50.00         20.00         \$20.00           4309.3 Fall Conference F&B         13,643.24         13,643.24         10,316.00         11,970.00         F&B, tax, gr           4309.4 Fall Conference AV/Rm         3,460.90         3,460.90         3,300.00         \$4309.5 Fall Conference         165.92         500.00         250.00         \$250.00           Total 4309 ACEC/PA Fall         Conference         165.92         500.00         250.00         \$250.00         \$250.00         \$250.00         \$250.00         \$250.00         \$250.00         \$250.00         \$250.00         \$250.00         \$250.00         \$250.00         \$250.00         \$250.00         \$250.00         \$250.00         \$250.00         \$250.00         \$250.00         \$250.00         \$250.00         \$250.01         \$250.01         \$250.01         \$250.01	at add to show transaction from
4308.5 Spring Conference         0.00         0.00         500.00         555.00           4308.7 Spring Conference         0.00         0.00         2,000.00         2,000.00           Total 4308 Spring Conference         \$ 0.00         \$ 27,085.00         \$ 25,555.00         \$ 23,555.00           4309.4 CEC/PA Fall Conference         \$ 31.39         31.39         50.00         \$ 20.00         \$ 20.00           4309.3 Fall Conference F&B         13,643.24         13,643.24         10,316.00         11,970.00         F&B, tax, gr           4309.4 Fall Conference AV/Rm         3,460.90         3,460.90         1,650.00         3,300.00         \$ 88, tax, gr           4309.5 Fall Conference         165.92         165.92         500.00         250.00         \$ 15,540.00           Total 4309 ACEC/PA Fall         \$ 17,301.45         \$ 12,516.00         \$ 15,540.00         \$ \$ \$ \$ \$ \$ \$ \$ \$ \$ \$ \$ \$ \$ \$ \$ \$ \$ \$	at add to show transaction from
4308.7 Spring Conference         0.00         0.00         2,000.00         2,000.00           Total 4308 Spring Conference         0.00         27,085.00         25,555.00           4309.2 Fall Conference         31.39         31.39         50.00         20.00           4309.3 Fall Conference Travel         31.39         31.39         50.00         20.00           4309.3 Fall Conference F&B         13,643.24         13,643.24         10,316.00         11,970.00         F&B, tax, gr           4309.4 Fall Conference AV/Rm         3,460.90         3,460.90         1,650.00         3,300.00         4309.5 Fall Conference         165.92         165.92         500.00         250.00         250.00           4309.5 Fall Conference         165.92         165.92         500.00         250.00         250.00         250.00         250.00           4310 AcEC/PA Fall         Conference Expense         \$ 17,301.45         \$ 12,516.00         \$ 15,540.00         4310.500         250.00         250.00         250.00           4310 Scholarship Golf Outing         12,000.00         12,000.00         2,500.00         250.00         250.00         250.00           4310.1 Scholarship Gift Given         12,000.00         12,000.00         2,500.00         250.00         250.00	at add to show transaction from
Total 4308 Spring Conference         \$ 0.00         \$ 0.00         \$ 27,085.00         \$ 25,555.00           4309 ACEC/PA Fall Conference	at add to show transaction from
4309 ACEC/PA Fall Conference         31.39         31.39         50.00         20.00           4309.2 Fall Conference Travel         31.39         31.39         50.00         20.00         reduced to m           4309.3 Fall Conference F&B         13,643.24         13,643.24         10,316.00         11,970.00         F&B, tax, gr           4309.4 Fall Conference AV/Rm         3,460.90         3,460.90         1,650.00         3,300.00         6           4309.5 Fall Conference         165.92         165.92         500.00         250.00         2         6           Total 4309 ACEC/PA Fall         Conference Expense         \$ 17,301.45         \$ 12,516.00         \$ 15,540.00         6         6           4310 Scholarship Golf Outing         Image: Scholarship form         Schola	at add to show transaction from
4309.2 Fall Conference Travel         31.39         31.39         50.00         20.00           4309.3 Fall Conference F&B         13,643.24         13,643.24         10,316.00         11,970.00         F&B, tax, gr.           4309.4 Fall Conference AV/Rm         3,460.90         3,460.90         1,650.00         3,300.00         F&B, tax, gr.           4309.5 Fall Conference AV/Rm         3,460.90         3,460.90         1,650.00         3,300.00         F&B, tax, gr.           4309.5 Fall Conference         165.92         500.00         250.00         250.00         F           Total 4309 ACEC/PA Fall         Conference Expense         \$ 17,301.45         \$ 12,516.00         \$ 15,540.00         F           4310 Scholarship Golf Outing         Image: Conference Fall Figure Scholarship from Scholarship F&B         4,675.30         4,675.30         4,670.00         0         Image: Scholarship Scholarship F&B         Image: Scholarship Scholar Scholarship Scholar Scholarship Scholar Scho	at add to show transaction from
4309.3 Fall Conference F&B         13,643.24         13,643.24         10,316.00         11,970.00         reduced to m           4309.4 Fall Conference AV/Rm         3,460.90         3,460.90         1,650.00         3,300.00         F&B, tax, gr.           4309.5 Fall Conference         165.92         165.92         500.00         250.00         250.00         250.00         250.00         250.00         250.00         250.00         250.00         250.00         250.00         250.00         250.00         250.00         250.00         250.00         250.00         250.00         250.00         250.00         250.00         250.00         250.00         250.00         250.00         250.00         250.00         250.00         250.00         250.00         250.00         250.00         250.00         250.00         250.00         250.00         250.00         250.00         250.00         250.00         250.00         250.00         250.00         250.00         250.00         250.00         250.00         250.00         250.00         250.00         250.00         250.00         250.00         250.00         250.00         250.00         250.00         250.00         250.00         250.00         250.00         250.00         250.00         250.00 <t< th=""><th>at add to show transaction from</th></t<>	at add to show transaction from
4309.3 Fall Conference F&B       13,643.24       13,643.24       10,316.00       11,970.00       F&B, tax, gr         4309.4 Fall Conference AV/Rm       3,460.90       3,460.90       1,650.00       3,300.00           4309.5 Fall Conference       165.92       165.92       500.00       250.00            Total 4309 ACEC/PA Fall	at add to show transaction from
4309.4 Fall Conference AV/Rm         3,460.90         3,460.90         1,650.00         3,300.00           4309.5 Fall Conference         165.92         165.92         500.00         250.00           Total 4309 ACEC/PA Fall         Conference Expense         \$ 17,301.45         \$ 12,516.00         \$ 15,540.00           4310 Scholarship Golf Outing         Cxl event; give scholarship from bank acct         cxl event; give scholarship from bank acct           4310.1 Scholarship Gift Given         12,000.00         12,000.00         2,500.00         0           4310.2 Golf Outing Travel         82.01         82.01         50.00         0	add to show transaction from
4309.5 Fall Conference       165.92       165.92       500.00       250.00         Total 4309 ACEC/PA Fall       \$ 17,301.45       \$ 12,516.00       \$ 15,540.00         Conference Expense       \$ 17,301.45       \$ 12,516.00       \$ 15,540.00         4310 Scholarship Golf Outing       cxl event; give scholarship from         4310.1 Scholarship Gift Given       12,000.00       12,000.00       2,500.00       2500       bank acct         4310.2 Golf Outing Travel       82.01       82.01       50.00       0       0	transaction from
Total 4309 ACEC/PA Fall         \$ 17,301.45         \$ 17,301.45         \$ 12,516.00         \$ 15,540.00           4310 Scholarship Golf Outing	transaction from
Conference Expense         \$ 17,301.45         \$ 12,516.00         \$ 15,540.00           4310 Scholarship Golf Outing	transaction from
4310 Scholarship Golf Outing         cxl event; give scholarship from           4310.1 Scholarship Gift Given         12,000.00         2,500.00         2500         bank acct           4310.2 Golf Outing Travel         82.01         82.01         50.00         0         0           4310.3 Golf Outing F&B         4,675.30         4,670.00         0         0         0	transaction from
4310.1 Scholarship Gift Given         12,000.00         12,000.00         2,500.00         2500         bank acct           4310.2 Golf Outing Travel         82.01         82.01         50.00         0         0           4310.3 Golf Outing F&B         4,675.30         4,675.00         0         0         0	transaction from
4310.1 Scholarship Gift Given         12,000.00         12,000.00         2,500.00         2500         scholarship from bank acct           4310.2 Golf Outing Travel         82.01         82.01         50.00         0         0           4310.3 Golf Outing F&B         4,675.30         4,675.00         0         0         0	transaction from
4310.1 Scholarship Gift Given         12,000.00         12,000.00         2,500.00         2500         bank acct           4310.2 Golf Outing Travel         82.01         82.01         50.00         0         0           4310.3 Golf Outing F&B         4,675.30         4,675.00         0         0         0	
4310.2 Golf Outing Travel         82.01         82.01         50.00         0           4310.3 Golf Outing F&B         4,675.30         4,675.30         4,670.00         0	
<b>4310.3 Golf Outing F&amp;B</b> 4,675.30 4,675.30 0	
<b>4310.5 Golf Outing Supplies</b> 2,471.93 2,471.93 4,245.00 0	
<b>4310.6 Other Golf Outing</b> 1,826.00 1,826.00 0	
4310.7 Scholarship Income 10,495.00 0	
4310.8 Golf Outing Staff Time 3,925.73 3,925.73 0	
Total 4310 Scholarship Golf	
Outing Expense \$ 29,460.97 \$ 29,460.97 \$ 27,640.00 \$ 2,500.00	
4351 Legislative Day Expenses	
4351.1 Legislative Day         3.20         3.20         2,550.00         3,210.00	
4351.2 Legislative Day Travel         0.00         0.00         20.00         30.00	
4351.3 Legislative Day F&B         0.00         0.00         4,000.00         4,050.00	
4351.5 Legislative Day         0.00         0.00         900.00         200.00	
Total 4351 Legislative Day         \$ 3.20         \$ 7,470.00         \$ 7,490.00	
Total 4300 Meetings Expense         \$ 137,407.88         \$ 137,407.88         \$ 191,381.00         \$ 166,332.50	
4350 Special Events Expenses	
4353 Tri-State Conference 262.45 262.45	
Total 4350 Special Events         \$ 262.45         \$ 0.00         \$ 0.00	
4400 Insurance	
4401 Business Insurance         630.00         630.00         650.00         670.00         from provider           4402 Workers         Comp Insurance         1.497.50         1.497.50         1.497.50         1.497.50         1.497.50         1.497.50         1.497.50         1.497.50         1.497.50         1.497.50         1.497.50         1.497.50         1.497.50         1.497.50         1.497.50         1.497.50         1.497.50         1.497.50         1.497.50         1.497.50         1.497.50         1.497.50         1.497.50         1.497.50         1.497.50         1.497.50         1.497.50         1.497.50         1.497.50         1.497.50         1.497.50         1.497.50         1.497.50         1.497.50         1.497.50         1.497.50         1.497.50         1.497.50         1.497.50         1.497.50         1.497.50         1.497.50         1.497.50         1.497.50         1.497.50         1.497.50         1.497.50         1.497.50         1.497.50         1.497.50         1.497.50         1.497.50         1.497.50         1.497.50         1.497.50         1.497.50         1.497.50         1.497.50         1.497.50         1.497.50         1.497.50         1.497.50         1.497.50         1.497.50         1.497.50         1.497.50         1.497.50         1.497.50         1.497.	
4402 Workers Comp Insurance         1,487.50         1,487.50         700.00         1,500.00         from provider           4403 Auto Insurance         2,520.50         2,520.50         2,520.00         2,520.00         5,500.00         from provider	
4403 Auto Insurance         2,539.50         2,539.50         2,520.00         2,580.00         from provider           4404 Directors & Officers         1.528.00         1.528.00         1.800.00         1.536.00         from provider	
4405 ERISA Retirement         90.00         90.00         270.00         from provider           Total 4400 Insurance         \$ 6.275.00         \$ 6.275.00         \$ 6.556.00	
Total 4400 Insurance         \$ 6,275.00         \$ 5,670.00         \$ 6,556.00           4500 Office Supplies and <th><u> </u></th>	<u> </u>
avg including changed to \$4	.00
<b>4501 Supplies</b> 3,309.33 3,400.00 6,200.00 4,800.00 events per month	
<b>4501 Supplies</b> 3,509.55 3,400.00 0,200.00 4,800.00 events per month <b>4502 Copier</b> liability; copies	
Supplies/Equipment         10,810.65         10,825.00         14,250.00         900.00         only	
<b>4502.1 Interest Paid - Copier</b> 206.40 247.00 192.00 interest only	
Total 4502 Copier         \$ 11,017.05         \$ 11,072.00         \$ 14,250.00         \$ 1,092.00	
<b>4503 Office Expense/Gifts</b> 1,040.12 1,250.00 360.00 600.00	
Total 4500 Office Supplies and \$ 15,366.50 \$ 15,722.00 \$ 20,810.00 \$ 6,492.00	
4600 Office/Admin Expense	
4601 Bank Monthly Charges 455.45 546.00 600.00 480.00	
4602 CC Transaction Fees 9,104.79 9,200.00 14,400.00 9,000.00	
4603 Internet Services 2,043.80 2,213.00 3,180.00 2,040.00	
4604 Printing 0.00 500.00 500.00	
4605 Postage 146.30 146.30 360.00 250.00	
rent increased	
4606 Rent         38,252.39         41,792.43         41,760.00         43,100.00         2% 6/1/20	

4607 Advertising	185.00		185.00			125.00			
4607 Advertising 4608 Telephone	6,932.62		7,475.00		8,400.00	8,580.00			
4609 Other Misc Svc Costs	1,675.68		1,675.68		0,400.00	8,560.00			
4610 Investment Acct Bank	275.00		275.00			0			
Total 4600 Office/Admin Expense	\$ 59,071.03	\$	<b>63,508.41</b>	¢	69,200.00	64,075.00			
4900 Board Expenses	3,522.00	φ	3,500.00	φ	3,200.00	4,500.00			
4900 Board Expenses	3,322.00		3,300.00		3,200.00	4,300.00		change to 1200;	
								increase if we	
4910 Prof Dev/Meetings	1,190.77		1,600.00		1,100.00	1,200.00	1KT, 2KA, 2KL	have cash	
40101101 Dev/meetings	1,100.77		1,000.00		1,100.00	1,200.00	CEPA 667/month	nave oasn	
4920 Lobbying Expenses	4,006.63		4,675.00		2,700.00	8,340.00	plus		
4940 Tenant Improvements	3,510.00		3,510.00		1,200.00	1,000.00	piùo		
5000 Committee Expenses	893.28		893.28		750.00	1,025.00			
5100 Member-Related (non-travel)	2,063.63		2,063.63		2,000.00	3,500.00		increase to 3500	
5210 Dues/Subscriptions	_,000.00		,000.00		_,	0,000.000			
5211 Publication Subscriptions	7,525.00		7,575.00		3,850.00	5,700.00	PLS		
5212 Prof Memberships	2,145.00		2,145.00		2,200.00	2,195.00	. 20		
	_,		_,		_,_ 20.00	_,	6200 GA		
5213 Subscriptions	9,216.73		9,610.00		9,000.00	15,800.00	platform	Reduce \$11K	
Total 5210 Dues/Subscriptions	\$ 18,886.73	\$	19,330.00		15,050.00	\$ 23,695.00		- <b>-</b> -	
5520 Professional Services	, ,,,,,,,,,,,,,,,,,,,,,,,,,,,,,,,,,,,,,	•	-,-,	Ŧ	-,	, ,,,,,,,,,,,,,,,,,,,,,,,,,,,,,,,,,,,,,			
							use but to be		
5521 Legal	3,849.50		3,849.50		10,000.00	5,000.00	safe	\$5,000	
•							includes review &		
5522 Accountant	14,834.05		15,000.00		10,000.00	12,000.00	work		
5523 Computer/IT	8,723.96		8,835.00		5,900.00	9,000.00	add		
							supposed to be		
							labor/benefits but		
							need 20K to		
5524 Internet Survey	1,876.00		1,876.00		1,500.00	0.00	complete		
5525 Public Relations	55,292.50		61,000.00		64,800.00	62,400.00	5K/mnth plus		
Total 5520 Professional Services	\$ 84,576.01	\$	90,560.50	\$	92,200.00	\$ 88,400.00			
5600 Travel Expenses									
5601 ACEC/NACEC Travel							reduced Fall	removed Oct Fall	
Expenses	6,519.52		6,519.52		11,000.00	7,500.00	Conf if needed	Conf	
5604 Legislative Travel	2,907.76		2,907.76		3,000.00	2,400.00			
5605 Staff/Membership Related	1,581.11		1,581.11		3,600.00	3,250.00			
Total 5600 Travel Expenses	\$ 11,008.39	\$	11,008.39	\$	17,600.00	\$ 13,150.00			
5610 Auto Expenses									
5611 Vehicle Maintenance	218.55		250.00		180.00	360.00			
5612 Vehicle Lease	5,779.73		6,307.00		6,312.00	6,312.00			
5613 Vehicle Gas/Tolls/Parking	1,130.10		1,200.00		900.00	1,200.00			
Total 5610 Auto Expenses	<b>\$ 7,128.38</b>	\$	7,757.00		7,392.00		fan		
6010 Depreciation Expense	2,091.54	<b>*</b> ~	2,300.00		700 005 00		from accountants		
Total Expenditures	\$ 630,593.37		64,653.54		738,395.00	\$ 703,667.50			
Net Operating Revenue	\$ 105,796.91	\$	71,740.98	\$	21,935.00	(\$20,029.50)			
Other Expenditures	0.00		0.00						
Reconciliation Discrepancies-1	0.00		0.00		0.00	•			
Total Other Expenditures	\$ 0.00		0.00		0.00	0			
Net Other Revenue	\$ 0.00 \$ 105 706 01		0.00		0.00	0 (\$20,020,50)			
Net Revenue	\$ 105,796.91	\$	71,740.98	\$	21,935.00	(\$20,029.50)			

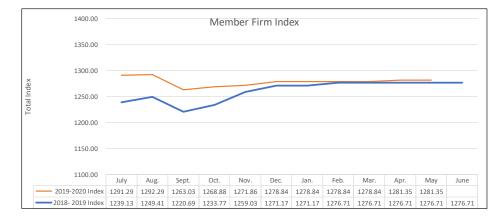


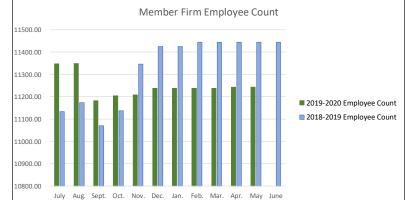
#### May 2020 Membership Report

#### Member Firms

Month	Starting Index	Starting # Employees	New Index	New # Employees	Drop Index	Drop # Employees	2019-2020 Index	Employee Count
July	1306.63	11431.00	0.00	0.00	15.34	83.00	1291.29	11348.00
Aug.	1291.29	11348.00	1.00	1.00	0.00	0.00	1292.29	11349.00
Sept.	1292.29	11349.00	2.51	5.00	31.77	172.00	1263.03	11182.00
Oct.	1263.03	11182.00	5.85	22.00	0.00	0.00	1268.88	11204.00
Nov.	1268.88	11204.00	2.98	4.00	0.00	0.00	1271.86	11208.00
Dec.	1271.86	11208.00	6.98	30.00	0.00	0.00	1278.84	11238.00
Jan.	1278.84	11238.00	0.00	0.00	0.00	0.00	1278.84	11238.00
Feb.	1278.84	11238.00	0.00	0.00	0.00	0.00	1278.84	11238.00
Mar.	1278.84	11238.00	0.00	0.00	0.00	0.00	1278.84	11238.00
Apr.	1278.84	11238.00	2.51	5.00	0.00	0.00	1281.35	11243.00
May	1281.35	11243.00	0.00	0.00	0.00	0.00	1281.35	11243.00
June								

			-				
New Member Firms					Drop Memb	er F	irms
Firm Name	Index	Employee Count		Firm Name	Inde	ex	Employee Cour





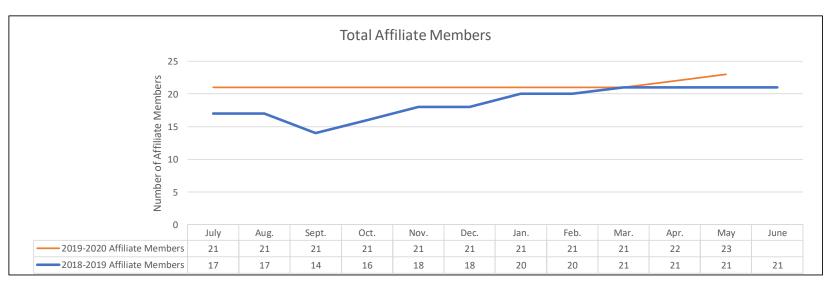


### May 2020 Membership Report

### **Affiliate Members**

	Starting	New	Dropped	
Month	Members	Members	Members	2019-2020 Affiliate Members
July	21	0	0	21
Aug.	21	1	1	21
Sept.	21	1	1	21
Oct.	21	0	0	21
Nov.	21	0	0	21
Dec.	21	0	0	21
Jan.	21	0	0	21
Feb.	21	0	0	21
Mar.	21	0	0	21
Apr.	21	1	0	22
May	22	1	0	23
June				

New Affiliate Members	Drop Affiliate Members
3N Consulting	





Q1: 2020

### **CEPA CONTRIBUTORS**

Tom Bice Michael Bougher Rose Bougher Greg Cerminara Jeff Guzy David Hamlet Thomas Leckrone Jesse Love John Mitchell Marc Pinto John Prybella Joseph Riley Derek Rogers **Douglas Smith** Margaret Talarico Brian Teles Eric Veydt Christopher Vollmer Scott Zeevaart Larson Design Group PAC (From January 1 to March 31, 2020)

### \$25,000





#### Senate

SB 494 Local Government Commission

<u>SB 596</u> Pennsylvania Clean Transportation Infrastructure Act (ACEC/PA has taken a supportive position)

SB 1133 Information Technology Billing Verification Software

### House

<u>HB 99</u> Improving DEP Permitting Process – On-Line Permit Tracking System

HB 163 Modernize PA's Separations Act

<u>HB 414</u> DEP Permitting Review Timeframes – Erosion & Sediment Control Program

HB 509 Reform to Increase Permit Transparency

HB 2101 Engineer, Land Surveyor and Geologist Registration Law

HB 2172 PASSHE Reform \_ Bill Package (QBS Elimination)

# Contribute by going to <u>acecpa.org/page/CEPAPACState</u>

\*View the <u>CEPA PAC</u> and <u>ACEC</u> monthly reports.

### **CEPA PAC DONATIONS TO CANDIDATES**

No donations were given in this quarter.



American Council of Engineering Companies of Pennsylvania 800 North Third Street, Suite 301 | Harrisburg, PA 17102 Phone: 800-651-1946 | Fax: 717-202-2581 | <u>www.acecpa.org</u>





American Council of Engineering Companies

American Council of Engineering Companies 1015 15th Street NW, 8th Floor Washington DC 20005-2605

Phone: 202-347-7474 | Fax: 202-898-0068 E-mail: acec@acec.org | www.acec.org

### ACEC CONTRIBUTORS

Michael Bougher Roseline Bougher David DeLizza Ryan Gargan Troy Holloway Jesse Love Matthew Natale John Prybella Thomas Reilly Derek Rogers Rosanna Smithnosky Eric Veydt Christopher Vollmer Larson Design Group PAC *(From January 1 to March 31, 2020)* 

To contribute to the ACEC PAC, <u>click here</u>.



### ACEC Recovery Agenda for Transportation

The centerpiece of a national infrastructure-based recovery agenda should be a multi-year reauthorization of the nation's surface transportation law – the FAST Act – with sustainable and growing revenues to support critical highway and transit projects.

### ACEC Recovery Agenda for Water Infrastructure

Congress should include a robust water infrastructure component to an infrastructure-based recovery agenda in 2020, built around investments in ports and waterways, flood control, hydropower, and water and wastewater programs under a new Water Resources Development Act (WRDA).

ACEC and Seven Partner Groups Oppose Spyware Legislation in Pennsylvania <u>SB 1133</u>



### ACEC DONATIONS TO CANDIDATES

Committee	Amount	Date
BRIAN FITZPATRICK FOR CONGRESS	\$500	3/13/20
MAD4PA PAC	\$1,000	3/13/20
BRIAN FITZPATRICK FOR CONGRESS	\$500	3/13/20
BRIAN FITZPATRICK FOR CONGRESS	\$2,500	2/25/20
DWIGHT EVANS FOR CONGRESS	\$1,000	1/27/20
MIKE KELLY FOR CONGRESS	\$1,000	1/27/20



### 2020 ACEC PAC Contributors As of May 31, 2020

2020 ACEC PAC Goal \$33,958 YTD Raised \$14,350 2019 ACEC PAC Goal-\$33,958, Raised-\$24,625

### \$2500-up

Tom Reilly, The EADS Group, Inc.

### \$1,000-2499

John Burns, Burns Engineering David DeLizza, Pennoni Associates Larson Design Group PAC

### \$500-999

Michael Bougher, Stantec Roseline Bougher, A.D. Marble Troy Holloway, Century Engineering, Inc. Kevin Johnson, TPD, Inc. Matthew Natale, Johnson, Mirmiran & Thompson John Prybella, WBCM Derek Rogers, RIG Consulting, Inc. Perry Schweiss, SPK Engineering, Inc. Eric Veydt, Gannett Fleming, Inc.

### \$250-499

Matt Marquardt, Urban Engineers, Inc. Todd Morris, Pennoni Associates, Inc. Rosanna Smithnosky, Susquehanna Civil, Inc.

### \$1-249

Matthew Archey, Borton-Lawson Ryan Gargan, Lochner Stan Favlick, AXA XL Jesse Love, Gannett Fleming, Inc. Rosanna Smithnosky, Susquehanna Civil, Inc. Christopher Vollmer, Gannett Fleming, Inc.



## 2020 CEPA PAC Contributors

As of May 31, 2020

2020 CEPA PAC Goal - \$25,000 Contributions received to-date - 11,500

\$1,000 - \$2,500 Erdman Anthony PAC Larson Design Group PAC

\$500 - \$999

Michael Bougher, Stantec Consulting Services, Inc. Roseline Bougher, AD Marble & Company David Hamlet, Gannett Fleming, Inc. Kevin Johnson, TPD Matthew Marquardt, Urban Engineers John Prybella, WBCM Joe Riley, WSP USA, Inc. Derek Rogers, RIG Consulting, Inc. Perry Schweiss, SPK Engineering, Inc. Maggie Talarico, Foresight Construction Services, LLC Eric Veydt, Gannett Fleming, Inc.

\$250 - \$499

Tom Bice, Gannett Fleming, Inc. Ryan Gargan, Lochner Jeff Guzy, RK&K Ernest Hanna, GZA John Mitchell, McMahon Associates Jeffrey Roken, Urban Engineers Scott Zeevaart, Gannett Fleming, Inc.

\$1 - \$249

Christopher Bauer, McMahon Associates Greg Cerminara, Gannett Fleming, Inc. Thomas Leckrone, Gannett Fleming, Inc. Jesse Love, Gannett Fleming, Inc. Eric Martz, KCI Technologies, Inc. Marc Pinto, Susquehanna Civil, Inc. Douglas Smith, Prime AE Brian Teles, Gannett Fleming, Inc. Christopher Vollmer, Gannet Fleming, Inc.